

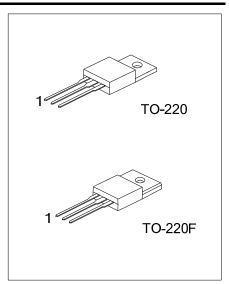
UTC UNISONIC TECHNOLOGIES CO., LTD

MBR2045C **DIODE**

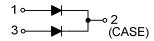
SCHOTTKY BARRIER RECTIFIER DIODES

FEATURES

- * Guard Ring for Transient Protection
- * Low Power Loss, High Efficiency
- * High Surge Capability
- * High Current Capability and Low Forward Voltage Drop




SYMBOL



ORDERING INFORMATION

	Order Number		Dookogo	Pin Assignment			Dooking
	Lead Free	Halogen Free	Package	1	2	3	Packing
	MBR2045CL-TA3-T	MBR2045CG-TA3-T	TO-220	Α	K	Α	Tube
	MBR2045CL-TF3-T	MBR2045CG-TF3-T	TO-220F	Α	K	Α	Tube

Note: Pin Assignment: A: Anode K: Cathode



www.unisonic.com.tw 1 of 1 MBR2045C

■ ELECTRICAL CHARACTERISTICS RATINGS (Ta=25°C, unless otherwise specified)

PARAM	ETER	SYMBOL	RATINGS	UNIT
Maximum Repetitive Peak Reve	rse Voltage	V_{RRM}	45	V
Maximum non-repetitive Peak R	everse Voltage	V_{RM}	45	V
Maximum DC Blocking Voltage		V_R	45	V
Maximum PMS Reverse Voltage	9	$V_{R(RMS)}$	31.5	V
Average Rectified Output Currer	nt (T _C =125°C) (Note 1)	I _{OUT}	20	Α
Non-Repetitive Peak Forward Straff-Sine-Wave	urge Current 8.3ms Single	I _{FSM}	150	А
Forward Voltage Drop	I _F =20A, T _C =25℃		0.84	V
	I _F =20A, T _C =125℃	\ \ \ \	0.72	V
	$I_F=10A$, $T_C=25$ °C	V_{FM}	0.70	V
	I _F =10A, T _C =125℃		0.57	V
Peak Reverse Current	T _C = 25 °C		0.1	mA
at Rated DC Blocking Voltage	T _C =125℃	- I _{RM}	15	mA
Typical Junction Capacitance (Note 2)		CJ	650	pF
Operating Temperature		TJ	-65 ~ +150	$^{\circ}\mathbb{C}$
Storage Temperature		T _{STG}	-65 ~ +150	$^{\circ}$ C

Notes: 1. Thermal resistance junction to case mounted heat sink.

UTC assumes no responsibility for equipment failures that result from using products at values that exceed, even momentarily, rated values (such as maximum ratings, operating condition ranges, or other parameters) listed in products specifications of any and all UTC products described or contained herein. UTC products are not designed for use in life support appliances, devices or systems where malfunction of these products can be reasonably expected to result in personal injury. Reproduction in whole or in part is prohibited without the prior written consent of the copyright owner. The information presented in this document does not form part of any quotation or contract, is believed to be accurate and reliable and may be changed without notice.

^{2.} Measured at 1.0MHz and applied reverse voltage of 4.0V DC.