D Series Miniature Snap-in Power Rocker Switches

Features/Benefits

- Momentary and maintained models
- PC and quick connect terminals
- Recessed bracket available prevents accidental actuation
- RoHS compliant

Typical Applications

- Small appliances
- Computers and peripherals
- Medical instrumentation



® Models Available

Specifications

CONTACT RATING: D10X and D20X Models: 4 AMPS @ 125 V AC; 2 AMPS @ 250 V AC. D50X and D60X Models: 10 AMPS @ 125 V AC; 5 AMPS @ 250 V AC.

ELECTRICAL LIFE: 10,000 make-and-break cycles at full load.

INSULATION RESISTANCE: $10^9 \ \Omega$ min.

DIELECTRIC STRENGTH: 1,000 Vrms min. @ sea level.

NOTE: Specifications and materials listed above are for standard switches. For information on specific and custom switches, consult Customer Service Center.

Materials

ACTUATOR & HOUSING: 6/6 nylon (UL 94V-2), color black, finish: matte.

MOVABLE CONTACTS: D10X and D20X Models: Copper, silver plated. D50X and D60X Models: Coin silver, silver plated.

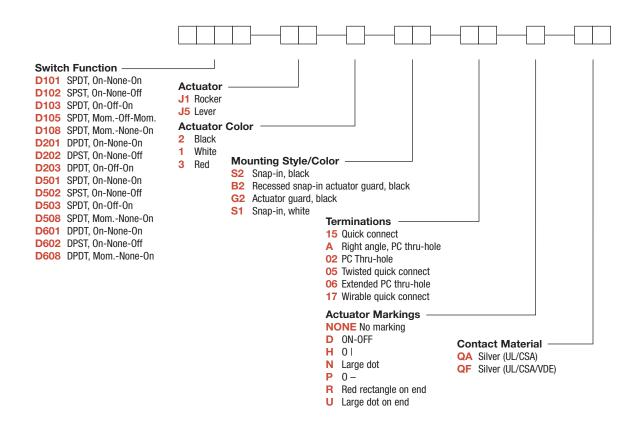
STATIONARY CONTACTS AND TERMINALS: Copper or brass, silver plated.

CONTACT SPRING: Music wire or stainless steel.

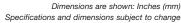
OPERATING TEMPERATURE: -30°C to +65°C

Build-A-Switch

To order, simply select desired option from each category and place in the appropriate box. Available options are shown and described on pages G-62 through G-65. For additional options not shown in catalog, consult Customer Service Center.









D Series Miniature Snap-in Power Rocker Switches

SWITCH FUNCTION

| | | | SWITCH FUNCTION | | CONNECTED TERMINALS | | | | |
|----------------------|----------------------|----------------|-----------------|---|---------------------|----------------|---|--|-----------------|
| | | | POS. 1 | POS. 2 | POS. 3 | POS. 1 | POS. 2 | POS. 3 | |
| NO. POLES | MODEL NO. | AMP RATING* | | 4 | 4 | | 4 | 4 | SCHEMATIC |
| | D102 D502 | 4 10 | ON | NONE | OFF | | | OPEN | SPST 1 1A |
| | D101 D501 | 4 10 | MOM. | NONE | ON | 1-1A | N/A | | |
| SP | D103 D503 | 4 | | OFF | | | OPEN | OPEN 1-1B | SPDT 1A 1B |
| | D105 | 4 | | OFF | мом. | | | | |
| | D108 D508 | 4 10 | | NONE | ON | | N/A | | |
| SPDT | er shown: D101J12S2 | | D C2C | .031 x . (0,79) (| 4,75) | .820 (20,8: | 1A TYP | 5. | |
| | D202 D602 | 4 10 | ON | NONE | OFF | | N/A | OPEN | DPST 1A 2A |
| DP | D201 D601 | 4 10 | ON MOM. | NONE | ON | 1-1A, 2-2A | | - 1-1B, 2-2B | 1 2 1 A 1B 2A 2 |
| | D203 | 4 | | OFF | | | OPEN | | |
| | D608 | 10 | | NONE | | | N/A | | DPDT |
| DPDT Part num | nber shown: D201J12S | | .0: (18,16 | .26 .77, .2 .27, .77, .29, .20, .20, .20, .20, .20, .20, .20, .20 | 20) 34 | | .874 (22,20) .400 (10,16) .339 (23,85) TERMINAL NOS. FOR REF. ONLY | 155 TYP (3,94) 18 1,730 1 (18,54) 1A 1,050 (1,27) | |

MOM. = Momentary

*AMP RATING: D10X and D20X models: 4 AMPS @ 125 V AC; 2 AMPS @ 250 V AC. D50X and D60X models: 10 AMPS @ 125 V AC; 5 AMPS @ 250 V AC.

All models $_{\circ}$ \mathfrak{A} \mathfrak{G}° . DX01, DX02 models also available with $\boldsymbol{\underline{\&}}$. See CONTACT MATERIALS, page G-65.

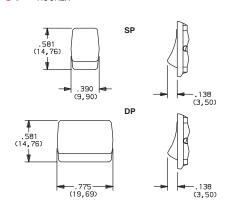




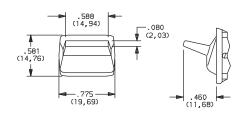
D Series Miniature Snap-in Power Rocker Switches







J5 LEVER



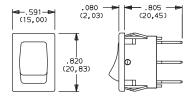
| OPTION CODE | ACTUATOR COLOR | | |
|----------------|-------------------|--|--|
| 2 | BLACK | | |
| 1 | WHITE | | |
| 3 | RED | | |

Other colors available, consult Customer Service Center.

'J5' actuator available only with DP models D201, D202, D601 and D602.

MOUNTING STYLE/COLOR

SNAP-IN

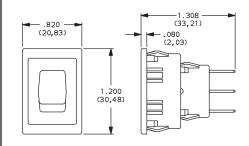


| OPTION CODE | HOUSING COLOR | | |
|----------------|------------------|--|--|
| 2 | (STD.) BLACK | | |
| 1 | WHITE | | |

NOTE: Frame finish on housing: matte. Other colors available, consult Customer Service Center.

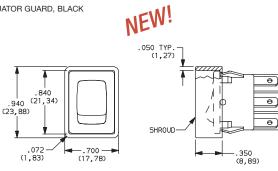
G-63

RECESSED SNAP-IN ACTUATOR GUARD, BLACK



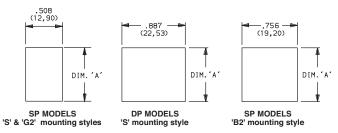
NOTE: Vertical mount, SP models only.

G2 ACTUATOR GUARD, BLACK



NOTE: Vertical mount, SP models only.

PANEL MOUNTING



| PANEL THICKNESS | DIM 'A' SP & DP MODELS 'S' MOUNTING STYLE | DIM 'A' WITH 'G2" OPTION SP MODELS ONLY | DIM 'A' SP MODELS 'B' MOUNTING STYLE | |
|--------------------|---|---|--|--|
| .030049 | .756 | .764 | 1.068 | |
| (0,76) (1,24) | (19,20) | (19,41) | (27,13) | |
| .049–.079 | .764 | .780 | 1.076 | |
| (1,24) (2,01) | (19,41) | (19,81) | (27,33) | |
| .079–.118 | .780 | n/a | 1.092 | |
| (2,01) (3,00) | (19,81) | | (27,74) | |

NOTE: Blank insert available for SP models only, see page G-65.



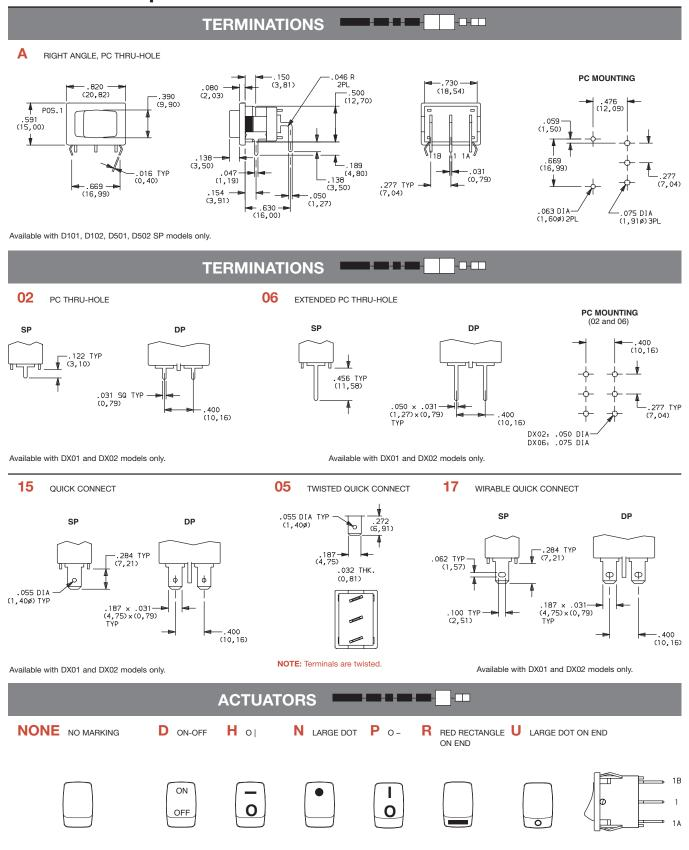
Dimensions are shown: Inches (mm) Specifications and dimensions subject to change





D Series

Miniature Snap-in Power Rocker Switches



'D, H, P & U' marking options: marking color white, standard for all actuator colors except white. Black marking color, standard for white actuators. 'R & N' marking option: red marking color, standard. Consult Customer Service Center for other available marking colors.

NOTE: Orientation of actuator markings and terminals.



Dimensions are shown: Inches (mm) Specifications and dimensions subject to change

Rocker

CONTACT MATERIAL

| OPTION CODE | CONTACT AND TERMINAL MATERIAL | | RATINGS | |
|----------------|-------------------------------|-------|---|--|
| QA | SILVER ¹ | POWER | D10X and D20X MODELS: 4 AMPS @ 125 V AC; 2 AMPS @ 250 V AC (UL/CSA). D50X and D60X MODELS: 10 AMPS @ 125 V AC; 5 AMPS @ 250 V AC (UL/CSA). | |
| QF | | | D10X and D20X MODELS: 4 AMPS @ 125 V AC; 2 AMPS @ 250 V AC (UL/CSA). 4(2) AMPS @ 125 V AC; 2(1) AMPS @ 250 V AC, T85 (VDE). D50X and D60X MODELS: 10 AMPS @ 125 V AC; 5 AMPS @ 250 V AC (UL/CSA). 10(6) AMPS @ 125 V AC: 5(3) AMPS @ 250 V AC, T85 (VDE). | |

¹MOVABLE CONTACT: D10X and D20X MODELS: Copper, silver plated. D50X and D60X MODELS: Coin silver, silver plated.

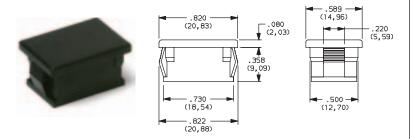
STATIONARY CONTACTS & TERMINALS: Copper or brass, silver plated.

All models ${}_{\circ}$ **N** ${}^{\circ}$ with all options. DX01, DX02 models ${}_{\circ}$ **N** ${}^{\circ}$ ${}^{\otimes}$ when ordered with

AVAILABLE HARDWARE

G-65

Insert SP Only



Recessed Actuator Guard, SP Only



PART NO.

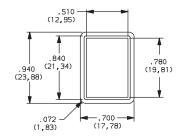
057190200 BLACK

Material: Nylon 6/6 Finish: Matte

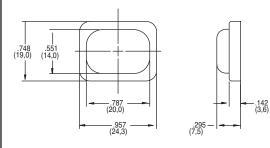
599D02000 BLACK

Material: 6/6 Nylon Finish: Matte

Actuator Guard



216C00000 IP65 SPLASH PROOF RUBBER BOOT



PART NO.

104C22000

Material: PBT thermoplastic

Finish: Matte



Third Angle Projection



Dimensions are shown: Inches (mm) Specifications and dimensions subject to change