

date 09/20/2011

page 1 of 5

## **SERIES:** VOF-6 | **DESCRIPTION:** AC-DC POWER SUPPLY

#### **FEATURES**

- Up to 6 W continuous power
- Compact size
- Universal input (85~264 Vac / 120~375 Vdc)
- Single output from 3.3~24 V
- No minimum load required
- 3000 V isolation
- Over current, over voltage, and short circuit protections
- UL/cUL and TUV 60950-1 safety approvals
- no load power consumption < 0.5 W
- Efficiency up to 80%







MODEL	output voltage	output cur- rent	output power	ripple¹ and noise	efficiency
	(Vdc)	max (A)	max (W)	<b>max</b> (mVp-p)	<b>typ</b> (%)
VOF-6-3.3	3.3	1.20	3.96	100	69
VOF-6-5	5	1.20	6	100	73
VOF-6-12	12	0.50	6	120	77
VOF-6-15	15	0.40	6	150	78
VOF-6-24	24	0.25	6	240	80

1. Ripple & noise are measured at 20 MHz BW with 47  $\mu F$  ceramic and 100 nF electrolytic capacitors on the output

#### **PART NUMBER KEY**



### **INPUT**

parameter	conditions/description	min	typ	max	units
voltage		85		264	Vac
		120		375	Vdc
frequency		47		63	Hz
input current				0.6	А
inrush current	110 Vac, full load, cold start			10	А
	220 Vac, full load, cold start			20	Α
input fuse	built-in, non-user serviceable				

### **OUTPUT**

parameter	conditions/description	min	typ	max	units
line regulation	3.3 V model all other models			±0.6 ±0.5	% %
load regulation	3.3 V model all other models			±1.2 ±1	%
temperature coefficient			±0.05		%/°C
hold-up time	115 Vac at full load		6		ms
adjustability	adjustable with built-in trim pot	-5		+5	%
switching frequency			67		kHz
no load power consumption				0.5	W

### **PROTECTIONS**

parameter	conditions/description	min	typ	max	units
over voltage protection	clamped by TVS				
over current protection	automatically recovers		105		%
short circuit protection	protected, long term short circuit may reduce reliability				

## **SAFETY & COMPLIANCE**

parameter	conditions/description	min	typ	max	units
isolation voltage	input to output at 10 mA for 1 minute			3,000	Vac
isolation resistance	input to output at 500 Vdc at 25°C	50			ΜΩ
safety approvals	TUV EN60950, UL/cUL 60950-1				
EMI/EMC	FCC class B, EN55022 class B, CE				
leakage current				0.25	mA
RoHS compliant	yes				
MTBF	according to MIL-HDBK-217F	250,000			hours

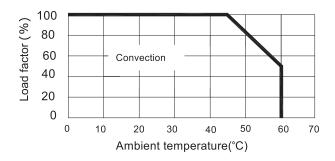
### **ENVIRONMENTAL**

parameter	conditions/description	min	typ	max	units
operating temperature	see derating curve	0		60	°C
storage temperature		-20		85	°C
operating humidity	non-condensing	20		90	%
storage humidity	non-condensing	20		90	%

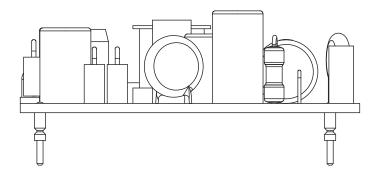
# **MECHANICAL**

parameter	conditions/description	min	typ	max	units
dimensions	2.17 x 1.38 x 0.65 (55.4 x 35 x 16 mm)				inch
cooling method	free air convection (see derating curve below)				

## **DERATING CURVES**



#### **MOUNTING METHOD**



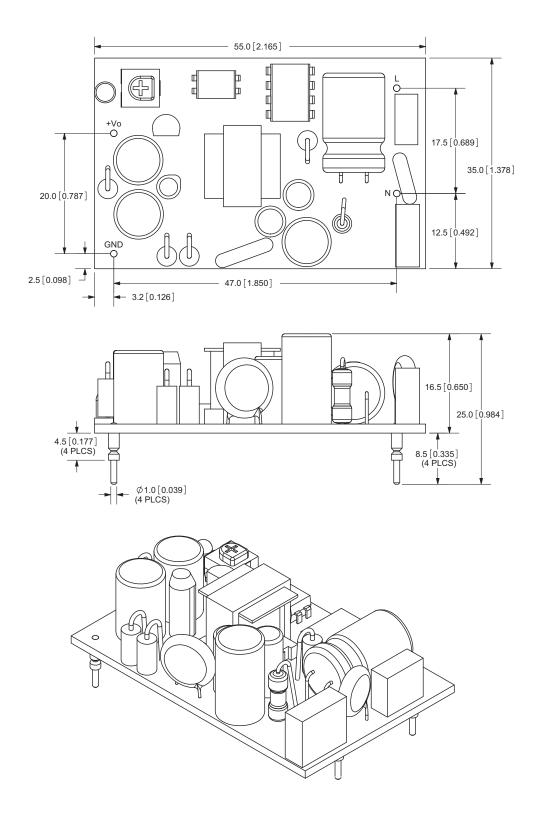
Horizontal

(performance evaluations conducted under this mounting method)

### **MECHANICAL DRAWING**

tolerance:

±0.3mm unless otherwise specified



#### **REVISION HISTORY**

rev.	description	date
1.0	initial release	10/19/2010
1.01	applied new spec template	05/13/2011
1.02	added MTBF data	09/20/2011

The revision history provided is for informational purposes only and is believed to be accurate.



Headquarters 20050 SW 112th Ave. Tualatin, OR 97062 800.275.4899

Fax 503.612.2383 cui.com techsupport@cui.com

CUI offers a two (2) year limited warranty. Complete warranty information is listed on our website.

CUI reserves the right to make changes to the product at any time without notice. Information provided by CUI is believed to be accurate and reliable. However, no responsibility is assumed by CUI for its use, nor for any infringements of patents or other rights of third parties which may result from its use.