
SERIAL-INTERFACE REAL TIME CLOCK MODULE

RTC-4543SA/SB

- Built-in crystal unit allows adjustment-free efficient operation.
- Automatic leap year correction.
- Output selectable between 32.768 kHz/1 Hz.
- Operating voltage range: 2.5V to 5.5V.
- Supply voltage detection voltage: 1.7±0.3V.
- Low current consumption: 1.0 μA/2.0V (Max.)



■ Specifications (characteristics)

■ Absolute Max. rating

Item	Symbol	Condition	Min.	Max.	Unit	
Power source voltage	V _{DD}	VDD-GND		7.0		
Input voltage	Vin		-0.3	Vpp+0.3	V	
Output voltage	Vоит	_		VDD+0.3		
Storage temperature	Тѕтс		-55	+125	.C	

Operating range

Item	Symbol	Condition	Min.	Max.	Unit
Operating voltage	V _{DD}		2.5	5.5	.,
Date holding voltage	Vclk	_	1.4	3.5	V
Operating temperature	Topr		-40	+85	.C

■ Frequency characteristics

Item	Symbol	Condition	Range	Unit	
Frequency tolerance	∆f/fo	Ta=25°C, Vdd=5V	5±23		
Frequency temperature characteristics	Тор	-10 to +70°C	+10/-120	ppm	
Frequency voltage characteristics	fv	Ta=25°C, V _{DD} =2.0 to 5.5V	±2	ppm/V	
Oscillation start time	tosc	Ta=25°C, VDD=2.5V	3	s	
Aging	fa	First year Ta=25°C, VDD=5V	±5	ppm/year	

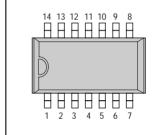
■ DC characteristics

($V_{DD}=5V\pm0.5V$	Ta=-40 to	+85°C)
١.	(* DD O * ± 0.0 *)	10 10 10	1000,

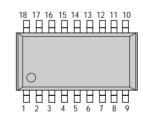
Item		Symbol	С	ondition	Min.	Тур.	Max.	Unit
"H" input voltage		VIH	WR, D	ATA, CE, CLK,	0.8V _{DD}			.,
"L" input voltage		VIL	For	FSEL pins			0.2V _{DD}	٧
Input off-leak curre	ent	IOFF	WR, CE, (CLK, Foe,Fsel pins			0.5	μΑ
#11# output valtage		V _{OH1}	VDD=5.0V IOH=-1.0 mA		4.5		_	
"H" output voltage		V _{OH2}	VDD=3.0V	DATA, Fout pins	2.5	_		V
"L" output voltage		V _{OL1}	VDD=5.0V	IoL=1.0 mA	_		0.5	
L output voltage		V _{OL2}	VDD=3.0V	DATA, Fout pins			0.8	
Output leak current		lоzн	Vоит=5.5V	DATA, Fout pins	-1.0		1.0	μА
		lozL	Vout=0V	DATA, FOUT PILIS	-1.0		1.0	μπ
Supply detection voltage		VDT		_	1.4	1.7 2.0		
Output load conditi	ions	CL	- Fout pin		30 pF(max.)			٧
Output load corlain	10113	N			2LS-TTL			
	1	I _{DD1}	VDD=5.0V	CF "I" F "I"		1.5	3.0	
	2	I _{DD2}	VDD=3.0V	CE="L", Foe="L" Fset="H"		1.0	2.0	.
Current		I _{DD3}	VDD=2.0V	L2FT= LI		0.5	1.0	١١
consumption	4	I _{DD4}	VDD=5.0V	CE="L", FoE="H"	_	4.0	10.0	μА
	5	I _{DD5}	VDD=3.0V	Fsel="L"		2.5	6.5	
	6	I _{DD6}	V _{DD} =2.0V	No load on the Four pin		1.5	4.0	

Terminal connection

• RTC-4543SA



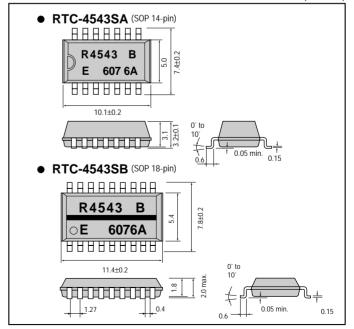
• RTC-4543SB



No.	4543SA	4543SB
1	GND	N.C
2	N.C	N.C
3	CE	N.C
4	FSEL	N.C
5	WR	Foe
6	Foe	WR
7	N.C	FSEL
8	N.C	CE
9	V _{DD}	GND
10	CLK	Four
11	DATA	DATA
12	N.C	CLK
13	N.C	N.C
14	Four	V _{DD}
15	_	N.C
16		N.C
17		N.C
18		N.C

External dimensions

(Unit: mm)



Register table

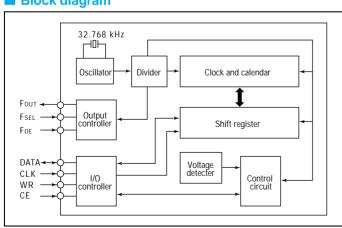
_	MSB							
Seconds (0 to 59)	FDT	s 40	s 20	s 10	s 8	s 4	s 2	s 1
Minutes (0 to 59)	*	mi 40	mi 20	mi 10	mi 8	mi 4	mi 2	mi 1
Hour (0 to 23)	*	*	h 20	h 10	h 8	h 4	h 2	h 1
Pay of the week (1 to 7)					*	w 4	w 2	w 1
Day (1 to 31)	*	*	d 20	d 10	d 8	d 4	d 2	d 1
Month (1 to 12)	TM	*	*	mo 10	mo 8	mo 4	mo 2	mo 1
year (0 to 99)	y 80	y 40	y 20	y 10	y 8	y 4	y 2	y 1

Switching characteristics

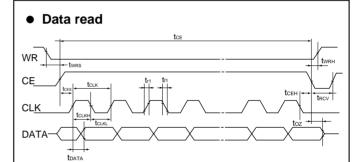
 $(Ta=-40 \text{ to } +85^{\circ}C, Cl=50 \text{ pF})$

		(Ta=-40 to +85°C, CL=5					L=50 pF)
Item		Symbol	V _{DD} = 5V	± 10%	V _{DD} = 3V± 10%		Unit
item	nem		Min.	Max.	Min.	Max.	
CLK clock cycle	CLK clock cycle		0.75	7800	1.5	7800	
CLK high pulse width		t сыкн					
CLK low pulse width		t CLKL	0.375	3900	0.75	3900	μs
CE setup time		t ces	0.375		0.75		
CE hold time		t cen				_	
CE enable time		t ce	_	0.9	_	0.9	s
Write data setup time		t sp	0.1	_	0.2	_	μs
Write data hold time		t HD			0.1		
WR setup time		t wrs			100		ns
WR hold time	WR hold time		100				
DATA output delay time		t data		0.2		0.4	μs
DATA output floating tim	е	t dz		0.1		0.2	μο
Clock input rise time		t r1		50		100	
Clock input fall time		t f1	_				
Fout rise time		t r2					_
Fout fall time		t f2		100		200	ns
Disable time	CL= 30pF	t xz		100			
Enable time		t zx					
Four duty ratio		Duty	40	60	40	60	%
Wait time		t rcv	0.95	_	1.9	_	μs

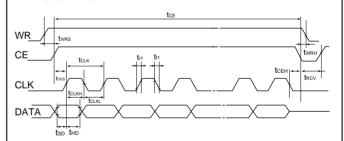
■ Block diagram



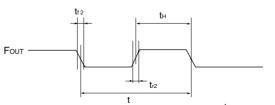
■ Timing chart



• Data write

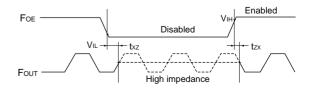


Fоит



Duty= $\frac{t_H}{t}$ x 100 [%]

• Disabled and Enabled



EPSON

SEIKO EPSON CORPORATION

Electronics Device & Components Marketing Div. 3F OD Bldg.421-8 Hino, Hino-shi, Tokyo, 191-8501

Dec.28,1998

Re: The Year 2000 Readiness Disclosure for Real Time Clock Module

Dear valued customer:

This letter is to inform you of the operation of our Real Time Clock Module (RTC) products with respect to so-called year 2000 issue. Please refer to the following information. In addition, information concerning Year 2000 readiness disclosed herein constitutes a Year 2000 Readiness Disclosure as that term is defined in the Year 2000 Information and Readiness Disclosure Act, U.S. P.L. 105-271. Nothing in this disclosure shall be deemed to amend the terms of any contract or warranty unless otherwise expressly agreed by Seiko Epson Corporation.

- 1. Our RTC products do not have counters of the four-digit year.
- 2. In other words, there are two categories regarding the counter construction.
 - A: Year counter consists of the bottom two digits of the four-digit year .(RTC shown in appendix A) or
 - B: Year counter consists of one digit and it is available with zero to three (ie,0,1,2,3)

(RTC shown in appendix B)

This counter is incremented every year (it will go to 0 after 3).

Initial setting of the year counter is required as follows;

Leap year ; set "0" to the year counter

Leap year +1; set "1"

Leap year +2; set "2"

Year before leap year; set "3"

- 3. The years having multiples of four or having 00 are recognized as a leap year. (RTC shown in appendix A)
- 4. The years having 0 in the year counter are recognized as a leap year. (RTC shown in appendix B)
- 5. For your information, year 2000 is a leap year, however, 1900 or 2100 is not a leap year. (Usually, multiples of a hundred is not a leap year, but a leap year comes every 400 years.) In terms of a leap year recognition, our RTC Products will work correctly until 2099.

You are requested to prepare for so-called year 2000 issue by yourself in conjunction with the above RTC Products. You need to make or modify your own program algorithm accordingly based on the above information. If you do not, the above RTC Products may not work appropriately.

If you have any questions regarding this matter, please contact a nearest sales office or representatives

Appendix A

RTC45xx,RTC58xxx,RTC62xxx,RTC63xxx,RTC64xxx,RTC65xxx,RTC72xxx series and RTC8563

Appendix B

RTC-8583,RTC8593

Sincerely yours,

Y2K project

Electronics Device & Components Marketing Div.

THE CRYSTALMASTER



EPSON offers effective savings to its customers through a wide range of electronic devices, such as semiconductors, liquid crystal display (LCD) modules, and crystal devices. These savings are achieved through a sophisticated melding of three different efficiency technologies.

Power saving technology provides low power consumption at low voltages.

Space saving technology provides further reductions in product size and weight through super-precise processing and high-density assembly technology.

Time saving technology shortens the time required for design and development on the customer side and shortens delivery times.



Our concept of Energy Saving technology conserves resources by blending the essence of these three efficiency technologies. The essence of these technologies is represented in each of the products that we provide to our cus-

In the industrial sector, leading priorities include measures to counter the greenhouse effect by reducing CO2,

measures to preserve the global environ-

ment, and the development of energyefficient products. Environmental problems are of global concern, and although the contribution of energysaving technology developed by EPSON may appear insignificant, we seek to contribute to the development of energy-saving products by our

customers through the utilization of our electronic devices. EPSON is committed to the conservation of energy, both for the sake of people and of the planet on which we live.









SEIKO EPSON CORP. QUARTZ DEVICE DIVISION acquired ISO9001 and ISO14001 certification by B.V.Q.I. (Bureau Veritas Quality International) .

> ISO9001 in October, 1992. ISO14001 in November, 1997.

NOTICE

No part of this material may be reproduced or duplicated in any form or by any means without the written permission of Seiko Epson. Seiko Epson reserves the right to make changes to this material without notice. Seiko Epson does not assume any liability of any kind arising out of any inaccuracies contained in this material or due to its application or use in any product or circuit and, further, there is no representation that this material is applicable to products requiring high level reliability, such as, medical products. Moreover, no license to any intellectual property rights is granted by implication or otherwise, and there is no representation or warranty that anything made in accordance with this material will be free from any patent or copyright infringement of a third party. This material of portions there may contain technology or the subject relating to strategic products under the control of the Foreign Exchange and Foreign Trade Control Law of Japan and may require an export license from the Ministry of International Trade and Industry or other approval from another government agency.