

# Cree® 3-mm Round LED Model # LC374TWN1-25P-A1 Data Sheet

25-degree, 3-mm round LED lamp in white color with water-transparent lens and stopper

#### **Applications**

- Advertising Signs
- Indicators
- LCD Backlight
- Illuminations

## Absolute Maximum Ratings $(T_A = 25^{\circ}C)$

| Items                      | Symbol           | Absolute Maximum Rating             | Unit |  |
|----------------------------|------------------|-------------------------------------|------|--|
| Forward Current            | I <sub>F</sub>   | 25                                  | mA   |  |
| Peak Forward Current Note  | I <sub>FP</sub>  | 100                                 | mA   |  |
| Reverse Voltage            | V <sub>R</sub>   | 5                                   | V    |  |
| Power Dissipation          | P <sub>D</sub>   | 100                                 | mW   |  |
| Operation Temperature      | T <sub>opr</sub> | -40 ~ +95                           | °C   |  |
| Storage Temperature        | T <sub>stg</sub> | -40 ~ +100                          | °C   |  |
| Lead Soldering Temperature | T <sub>sol</sub> | Max. 260°C fo<br>(3 mm from the bas |      |  |

**Note:** Pulse width  $\leq 0.1$  msec, duty  $\leq 1/10$ 

## Typical Electrical & Optical Characteristics ( $T_A = 25^{\circ}C$ )

| Characteristics             | Symbol         | Condition               | Unit | Minimum | Typical | Maximum |
|-----------------------------|----------------|-------------------------|------|---------|---------|---------|
| Forward Voltage             | V <sub>F</sub> | $I_{F} = 20 \text{ mA}$ | V    |         | 3.4     | 4.0     |
| Forward Voltage             | V <sub>F</sub> | $I_{_F} = 1.0 \ \mu A$  | V    | 1.7     |         | 2.5     |
| Reverse Current             | I <sub>R</sub> | $V_{R} = 5 V$           | μΑ   |         |         | 100     |
| Luminous Intensity          | I <sub>v</sub> | $I_{F} = 20 \text{ mA}$ | mcd  | 3000    | 4700    |         |
| Chromaticity<br>Coordinates | x              | $I_{F} = 20 \text{ mA}$ |      |         | 0.31    |         |
|                             | У              | $I_F = 20 \text{ mA}$   |      |         | 0.32    |         |
| 50% Power Angle             | 201⁄2H-H       | $I_F = 20 \text{ mA}$   | deg  |         | 25      |         |

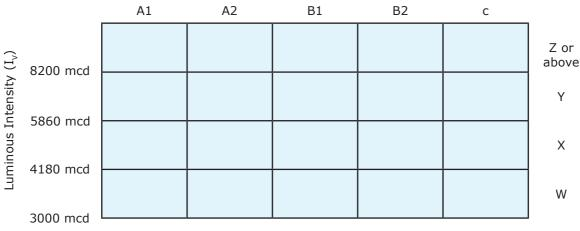


### Standard Bins for LC374TWN1-25P-A1 ( $I_F = 20 \text{ mA}$ )

Lamps are sorted to luminous intensity  $(I_y)$  and chromaticity coordinates (x,y) bins shown.

Orders for LC374TWN1-25P-A1 may be filled with any or all bins contained as below.

All luminous intensity ( $I_v$ ) and chromaticity coordinates (x,y) values shown and specified are at  $I_F = 20$  mA.



Chromaticity Coordinates (x,y)

| Rank         |   | A1    |       |       | A2    |       |       | B1    |       |       |       |       |       |
|--------------|---|-------|-------|-------|-------|-------|-------|-------|-------|-------|-------|-------|-------|
| Chromaticity | x | 0.245 | 0.264 | 0.280 | 0.264 | 0.264 | 0.283 | 0.296 | 0.283 | 0.283 | 0.307 | 0.313 | 0.296 |
| Coordinates  | у | 0.229 | 0.267 | 0.248 | 0.220 | 0.267 | 0.305 | 0.276 | 0.248 | 0.305 | 0.337 | 0.297 | 0.276 |

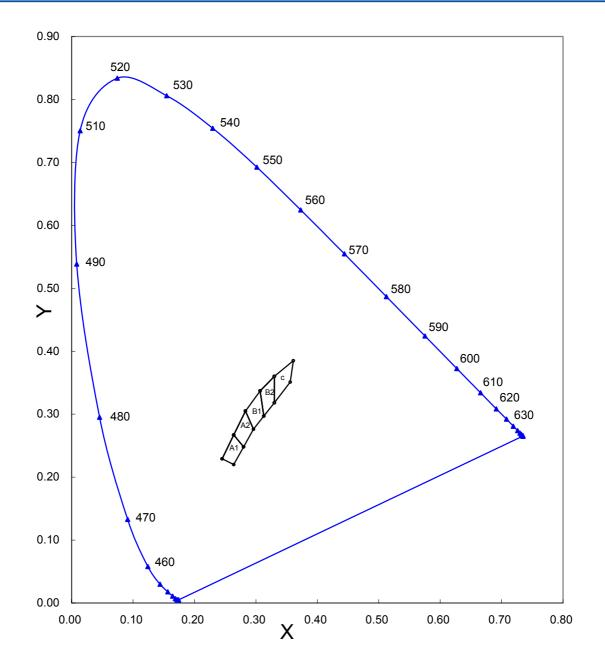
| Rank         |   |       | В     | 2     |       | С     |       |       |       |
|--------------|---|-------|-------|-------|-------|-------|-------|-------|-------|
| Chromaticity | x | 0.307 | 0.330 | 0.330 | 0.313 | 0.330 | 0.361 | 0.356 | 0.330 |
| Coordinates  | у | 0.337 | 0.360 | 0.318 | 0.297 | 0.360 | 0.385 | 0.351 | 0.318 |

Important Notes:

- 1. All ranks will be included per delivery; rank ratio will be based on the dice distribution.
- 2. Pb content <1000 ppm.
- 3. Tolerance of measurement of luminous intensity is  $\pm 15\%$ .
- 4. Tolerance of measurement of the color coordinates is  $\pm 0.01$ .
- 5. Tolerance of measurement of  $V_{F}$  is ±0.05 V.
- 6. Packaging methods are available for selection; please refer to the "Cree LED Lamp Packaging Standard" document.
- 7. Please refer to the "Cree LED Lamp Reliability Test Standards" document for reliability test conditions.
- 8. Please refer to the "Cree LED Lamp Soldering & Handling" document for information about how to use this LED product safely.



### **CIE Chromaticity Diagram**



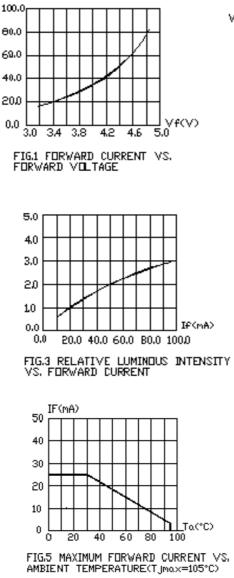
Copyright © 2007 Cree, Inc. All rights reserved. The information in this document is subject to change without notice. Cree and the Cree logo are registered trademarks of Cree, Inc.

Cree, Inc. 4600 Silicon Drive Durham, NC 27703 USA Tel: +1.919.313.5300 Fax: +1.919.313.5778 www.cree.com/ledlamps



If(nA)

#### Graphs



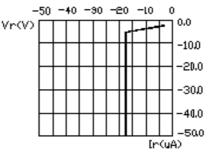


FIG.2 REVERSE CURRENT VS. REVERSE VOLTAGE

Half Pawer △ WL=150nm

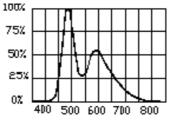
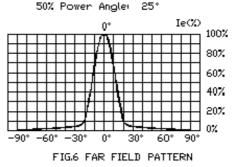


FIG.4 RELATIVE LUMINOUS INTENSITY VS.



WAVELENGTH.

Cree, Inc. 4600 Silicon Drive Durham, NC 27703 USA Tel: +1.919.313.5300 Fax: +1.919.313.5778 www.cree.com/ledlamps

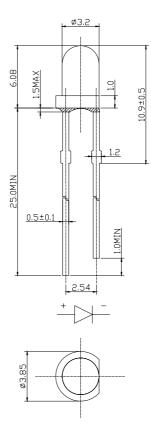


#### **Mechanical Dimensions**

All dimensions are in mm. Tolerance is  $\pm 0.25$  mm unless otherwise noted.

An epoxy meniscus may extend about 1.5 mm down the leads.

Burr around bottom of epoxy may be 0.5 mm max.



#### Notes

#### **RoHS** Compliance

The levels of environmentally sensitive, persistent biologically toxic (PBT), persistent organic pollutants (POP), or otherwise restricted materials in this product are below the maximum concentration values (also referred to as the threshold limits) permitted for such substances, or are used in an exempted application, in accordance with EU Directive 2002/95/EC on the restriction of the use of certain hazardous substances in electrical and electronic equipment (RoHS), as amended through April 21, 2006.

#### Vision Advisory Claim

Users should be cautioned not to stare at the light of this LED product. The bright light can damage the eye.

Copyright © 2007 Cree, Inc. All rights reserved. The information in this document is subject to change without notice. Cree and the Cree logo are registered trademarks of Cree, Inc.

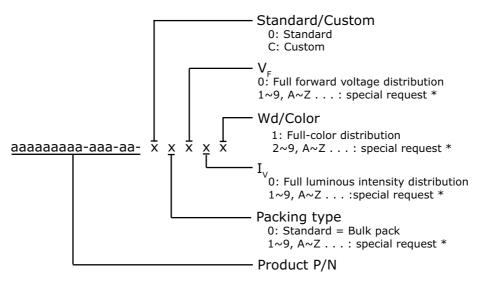
Cree, Inc. 4600 Silicon Drive Durham, NC 27703 USA Tel: +1.919.313.5778 www.cree.com/ledlamps



#### **Kit Number System**

Cree LED lamps are tested and sorted into performance bins. A bin is specified by ranges of color, forward voltage, and brightness. Sorted LEDs are packaged for shipping in various convenient options. Please refer to the "Cree LED Lamp Packaging Standard" document for more information about shipping and packaging options.

Cree LEDs are sold by order codes in combinations of bins called kits. Order codes are configured in the following manner:



\* Contact your Cree sales representative for ordering information.

#### Standard Available Kits\*

| Kit Number             | Description                                    |
|------------------------|--|
| LC374TWN1-25P-A1-00001 | 3 mm Round 25 White, FULL RANK, Bulk Pack      |
| LC374TWN1-25P-A1-00002 | 3 mm Round 25 White, A1, A2, B1, B2, Bulk Pack |
| LC374TWN1-25P-A1-00003 | 3 mm Round 25 White, A1, A2, B1, Bulk Pack     |
| LC374TWN1-25P-A1-00004 | 3 mm Round 25 White, A2, B1, B2, Bulk Pack     |

\* Please contact your Cree representative about the availability of non-standard kits.

Cree, Inc. 4600 Silicon Drive Durham, NC 27703 USA Tel: +1.919.313.53708 Fax: +1.919.313.5778 www.cree.com/ledlamps