1. Scope of Application

These specifications are applied to the chip type LED lamp , model CL-L103-HC3L2-C

2. Part code

| CL-L103- | H C 3 L 2 - | (|
|----------|-------------|---|
|----------|-------------|---|

Series L103: White power LED for general lighting.

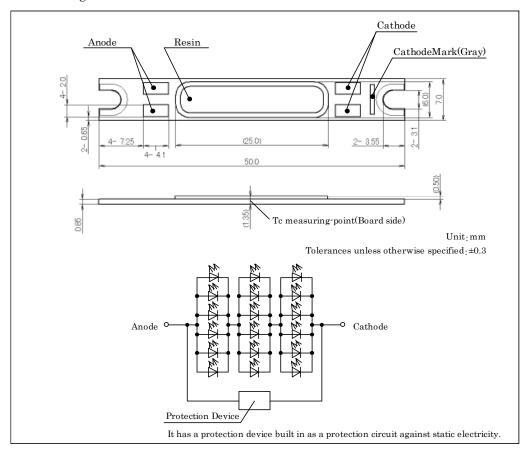
Special specifications
H: General Color Rendering Index Min. 90 Type.

Lighting color

L2: Energy Star Correlated Color Temperature 2700(K)

| | | | Approved | Checked | Drawn | Symbol | CITILED |
|------|----------|------------------------|----------|---------|---------|------------|-----------------|
| | | | | | | Name | CL-L103-HC3L2-C |
| - | 2010/3/1 | Issue of first edition | | | | Drawing No | |
| Mark | Date | Description Appro. | | CITIZ | EN ELEC | TRONICS CO | O.,LTD. |

3. Outline drawing



4. Performance

(1) Absolute Maximum Rating

| Parameter | Symbol | Rating Value | Unit | |
|-----------------------|-------------------|--------------|------|----|
| Power Dissipation | P_{D} | 4.4 | W | |
| Forward Current | ${ m I_F}$ | 420 | mA | |
| Forward Pulse Current | ${ m I}_{ m FP}$ | 600 | mA | *1 |
| Reverse Current | I_R | 1 | mA | |
| Operating Temperature | T_{OP} | -30 ~ +85 | С | |
| Storage Temperature | $\mathrm{T_{ST}}$ | -40 ~ +100 | C | |
| Junction Temperature | Tj _{Max} | 120 | C | *2 |

^{*1}Forward Current: Duty<=1/10, Pulse Width<=10msec

Pulse Current : $Tj = Tc + Rj-c \times Pw(Power Dissipation / one-Pulse) \times duty$

| | | | Approved | Checked | Drawn | Symbol | CITILED |
|-----------|------------------|---|------------------------------|---------|-------|------------|-----------------|
| | | | | | | Name | CL-L103-HC3L2-C |
| | 2010/0/1 | T |] | | | Drawing No | |
| - Mark | 2010/3/1 Date | Issue of first edition Description Appro. | CITIZEN ELECTRONICS CO.,LTD. | | | | |

^{*2} D.C. Current : Tj = Tc + Rj-c × P_D

(2) Electro-optical Characteristics

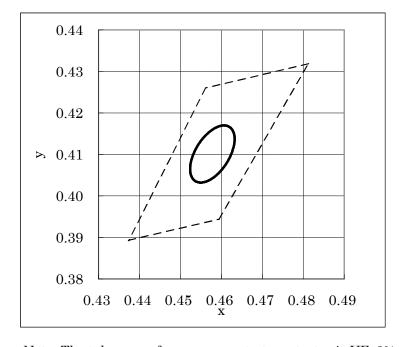
(Tc=25 C)

| Parameter | Symbol | Condition | Min. | Тур. | Max. | Unit |
|----------------------------------|------------|---------------|------|------|------|------|
| Forward Voltage | $ m V_{F}$ | I_F =350mA | 8.75 | 9.30 | 10.5 | V |
| Luminous Flux | Φ_{V} | I_F =350mA | 152 | 190 | - | lm |
| General Color Rendering Index | Ra | I_F =350mA | 90 | - | - | - |
| Thermal Resistance | Rj-c | Junction-case | - | 6.4 | - | C/W |

Chromaticity coordinates (Condition : $I_F \!\!=\!\! 350 \text{mA}$,Tc=25 C)

| Color | rank | X | У |
|-------|--------|--------|--------|
| | Center | 0.4578 | 0.4101 |
| | a | 0.4813 | 0.4319 |
| L2 | b | 0.4562 | 0.4260 |
| | c | 0.4373 | 0.3893 |
| | d | 0.4593 | 0.3944 |

^{*}Color region stay with in MacAdam "3-step" ellipse from center.

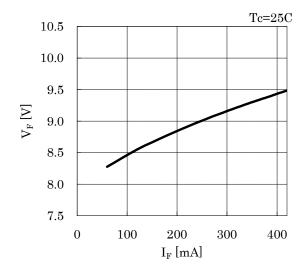


Note: The tolerance of measurement at our tester is VF±3% , Φ v±10% , Chromaticity(x,y)±0.01.

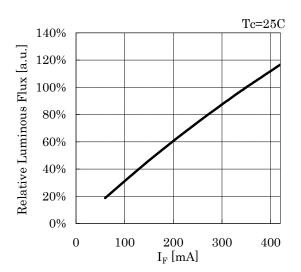
| | | | Approved | Checked | Drawn | Symbol | CITILED |
|------|----------|------------------------|------------------------------|---------|-------|------------|-----------------|
| | | | | | | Name | CL-L103-HC3L2-C |
| | | | | | | Drawing No | |
| - | 2010/3/1 | Issue of first edition | | | | Drawing No | |
| Mark | Date | Description Appro. | CITIZEN ELECTRONICS CO.,LTD. | | | | |

5. Characteristics

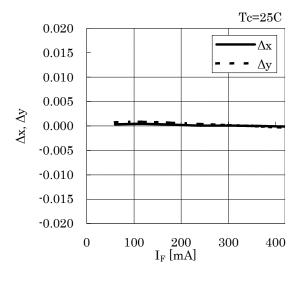
Forward Current vs. Forward Voltage



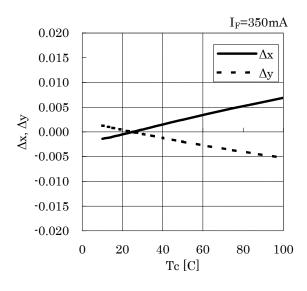
Forward Current vs. Relative Luminous Flux



Forward Current vs. Chromaticity Coordinate

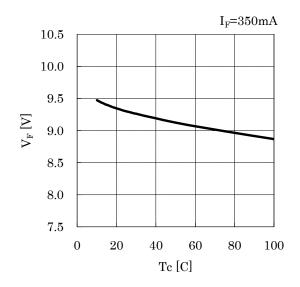


Case Temperature vs. Chromaticity Coordinate

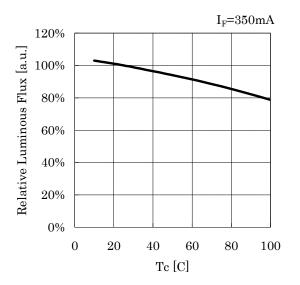


| | | | Approved | Checked | Drawn | Symbol | CITILED |
|------|----------|------------------------|------------------------------|---------|-------|------------|-----------------|
| | | | | | | Name | CL-L103-HC3L2-C |
| - | 2010/3/1 | Issue of first edition |] | | | Drawing No | |
| Mark | Date | Description Appro. | CITIZEN ELECTRONICS CO.,LTD. | | | | |

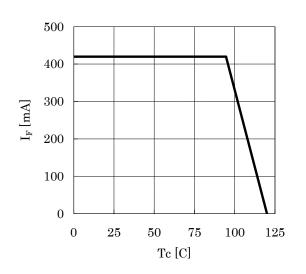
Case Temperature vs. Forward Voltage



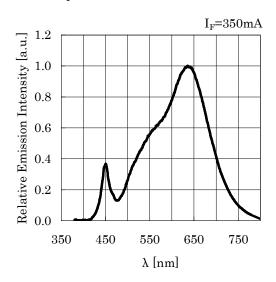
Case Temperature vs. Relative Luminous Flux



Case Temperature vs. Allowable Forward Current



Spectrum



| | | | Approved | Checked | Drawn | Symbol | CITILED |
|-----------|------------------|---|------------------------------|---------|-------|------------|-----------------|
| | | | | | | Name | CL-L103-HC3L2-C |
| | 201.0/0/1 | Tagana of Canat adition | | | | Drawing No | |
| - Mark | 2010/3/1 Date | Issue of first edition Description Appro. | CITIZEN ELECTRONICS CO.,LTD. | | | | |

6. Reliability

(1) Details of the tests

| Test Item | Test Condition | | | | |
|-------------------------------|--|--|--|--|--|
| | Ta=-30 C, I _F =350 mA× 1000 hours(with Al-fin) | | | | |
| Continuous Operation Test | Ta=60 C,I _F =350 mA× 1000 hours(with Al-fin) | | | | |
| | Ta=85 C ,I _F =350 mA× 1000 hours(with Al-fin) | | | | |
| Low Temperature Storage Test | -40 C × 1000 hours | | | | |
| High Temperature Storage Test | 100 C × 1000 hours | | | | |
| Moisture-proof Test | 60 C, 90 %RH for 1000 hours | | | | |
| Thermal Shock Test | -40 C \times 30 minutes – 100 C \times 30 minutes, 100 cycle | | | | |

(2) Judgment Criteria of Failure for Reliability Test

(Ta=25 C)

| Measuring Item Symbol | | Measuring Condition | Judgment Criteria for Failure | | |
|-----------------------------|----|---------------------|-------------------------------|--|--|
| Forward Voltage $V_{\rm F}$ | | I_F =350mA | > U × 1.1 | | |
| Total Luminous Flux | Фν | I_{F} =350mA | < S × 0.85 | | |

U defines the upper limit of the specified characteristics. S defines the initial value.

Note: Measurement shall be taken between 2 hours and 24 hours, and the test pieces should be returned to the normal ambient conditions after the completion of each test.

| | | | Approved | Checked | Drawn | Symbol | CITILED |
|------|----------|------------------------|----------|---------|---------|------------|-----------------|
| | | | | | | Name | CL-L103-HC3L2-C |
| _ | 2010/3/1 | Issue of first edition |] | | | Drawing No | |
| Mark | Date | Description Appro. | | CITIZ | EN ELEC | TRONICS CO | O.,LTD. |

7. Packing Specifications

(1) Packing

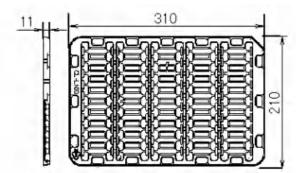
An empty tray is placed on top of a five-tier tray which contain 50 pieces each. The set of six trays is banded together with two rubber bands.

(Smallest packing unit: 250 pieces)

A label with product name, quantity, lot number is placed on the upper empty tray.

Tray (Dimensions: $310 \times 200 \times 11$ mm / Materials: Electrically conductive PS)

< Packing figure >



Product 50pcs/tray

< Example of indication label >

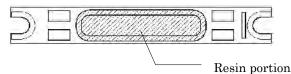
| CUSTOMER | | | | | | | |
|--------------------------------|--|--------------------------|------|--|--|--|--|
| TYPE P.NO LOT No Q'ty | CL-L103-HC3L2-C xxx 03D001 250 pcs. | (1) (2) (3) (4) | PASS | | | | |
| CITIZEN ELECTRONICS | | | | | | | |

| 1. TYPE | e.g. CL-L103-HC3L2-C |
|---------------------------------------|----------------------|
| 2. P.No. (Cutomer's P/N) | e.g. xxx |
| 3. Lot No. | e.g. 03D001 |
| - First letter: Last digit of the yea | r e.g. 0 : year 2010 |
| - Second letter: Production month | e.g. 3 : Mar |
| Note: October, November and Dec | ember are designated |
| by X, Y and Z, respectively. | |
| - Third letter: CE's control number | r e.g. D001 |
| 4. Quantity | e.g. 250 pieces |

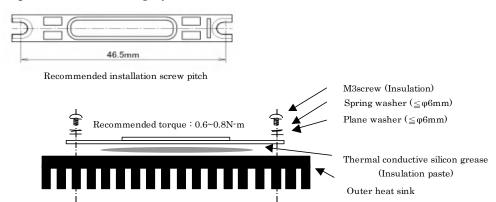
| | | | Approved | Checked | Drawn | Symbol | CITILED |
|------|----------|------------------------|------------------------------|---------|-------|------------|-----------------|
| | | | | | | Name | CL-L103-HC3L2-C |
| - | 2010/3/1 | Issue of first edition | | | | Drawing No | |
| Mark | Date | Description Appro. | CITIZEN ELECTRONICS CO.,LTD. | | | | |

Precautions

- 1. Avoid the application of any stress to the lens portion.
- 2. Avoid any contact by a sharp metal nail or other materials with the lens portion.



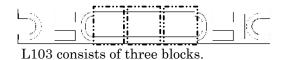
3. This product should be secured firmly by fastening an M3 screw on both sides of the product. Please be careful not to apply any stress to the product during the clamping operation. As the connection status could vary depending on materials of outer heat sink, please check thoroughly.



- 4. Thermal conductive silicone grease should be applied to the whole rear surface so that this product can dissipate heat as a whole. However, the use of insulating paste is strongly recommended in order to avoid short circuit. This product could be bent during the clamping operation if heat grease in sheet form is used. For this reason, it is recommended that grease in paste form is used. In addition, sufficient insulation should be established between heat sink area of LED package and surface of fixture. (*surface of fixture: exterior of instrument used for dielectric strength test in Electrical Appliance and Material Safety Law.)
- 5. Handling of static electricity
 - These products are sensitive to static electricity charge.
 Please take measures to prevent any static electricity being produced such as the wearing of a wristband or anti-static gloves when handling this product.
 - All devices, equipment and machinery must be properly grounded. It is recommended that precautions be taken against surge voltage to the equipment that mounts the LEDs.
 - ESD sensitivity of this product is 1000V (HBM, based on JEITA ED-4701/304).
 - When inspecting the final products in which LEDs were assembled, it is recommended to check whether the assembled LEDs are damaged by static electricity or not.
 - It is easy to find static-damaged LEDs by a light-on test.

<Light-on test criterion>

| Condition | Judgmental criterion | | | | |
|-------------------------|---|--|--|--|--|
| I _F =Max.1mA | No-lighting in entire block making up parallel circuit is unacceptable | | | | |



| | | | Approved | Checked | Drawn | Symbol | CITILED |
|------|----------|------------------------|------------------------------|---------|-------|------------|-----------------|
| | | | | | | Name | CL-L103-HC3L2-C |
| | 2010/3/1 | Issue of first edition | | | | Drawing No | |
| Mark | Date | Description Appro. | CITIZEN ELECTRONICS CO.,LTD. | | | | |

Precautions (continued)

6. Please be aware that this product should not come into contact with any other parts in assembled status.

7. Drive circuit

- A constant current circuit is recommended as a drive circuit.
 And when two or more LED packages are connected, the series connection between each package is recommended.
- Please design a circuit that prevents any reverse voltage (excess current) from being applied to this product instantaneously when the circuit is ON or OFF.

8. Heat generation

- As this product is designed with consideration of the heat release property of module, a heat release design is required to use this product efficiently.

 Please ensure that heat generation is not in excess of the absolute maximum rating. (Refer to 4-1 Performance)
- Factors responsible for an increase in temperature include heat generation attributed to ambient temperature conditions or power dissipation. Thus, drive conditions should be taken into consideration, depending on ambient temperature (Ta).

9. Recommended soldering

- Soldering operation should be performed within 3.5 seconds per land using a soldering iron of 40W or lower. The temperature of a soldering iron should be adjusted 350C or lower.
- No external force is applied to sealing resin during soldering operation.
- Please do not handle a product until it returns to a normal temperature. Note: This product is not adaptable to reflow process.

10. Other

- This product complies with RoHS directives.
- This product is intended for the application in general electronic devices (such as office automation equipment, communication devices, audio-video equipment, home electrical appliances, measurement hardware and others).

 In cases where this product is used for the applications that requires high reliable.
 - In cases where this product is used for the applications that requires high reliability or could directly affect human life or health due to failure or malfunction (aerospace hardware, medical equipment, atomic control equipment and others), please consult with our sales representatives beforehand.
- Our warranty does not cover situations where this product undergoes secondary fabrication such as changes in shape.
- An agreement of formal product specifications is required prior to mass production.
- The specifications and appearance of this product are subject to change without advanced notice.

| | | | Approved | Checked | Drawn | Symbol | CITILED |
|-----------|------------------|---|----------|---------|-------|------------|-----------------|
| | | | | | | Name | CL-L103-HC3L2-C |
| | | T 0.0° . 1 | | | | Drawing No | |
| - Mark | 2010/3/1 Date | Issue of first edition Description Appro. | | CITIZ | | TRONICS CO | |