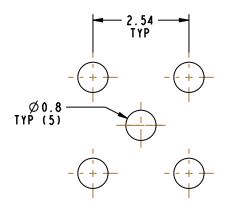
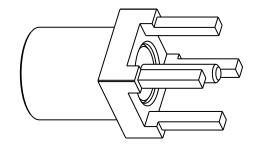


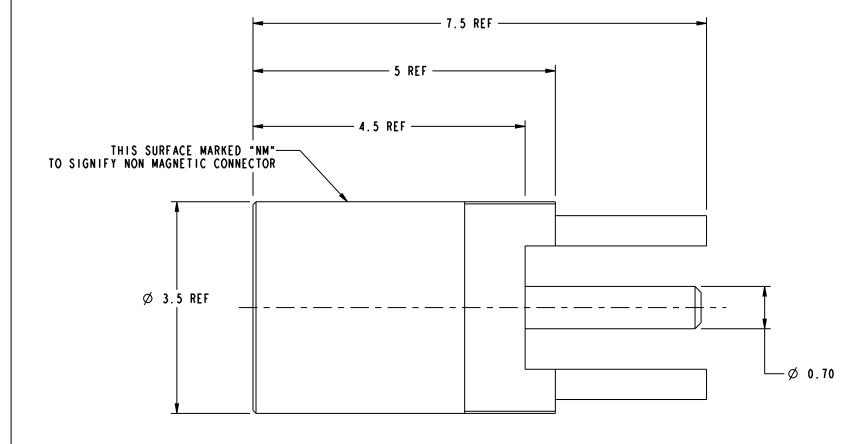
THIRD ANGLE PROJ. 🕀 🖯		REVISIONS			
	REV	DESCRIPTION	DATE	ECO	APPR
	A	RELEASE TO MFG.	8/8/06	46108	KJC
	В	SEE SHEET I	3/17/10	47980	СРМ

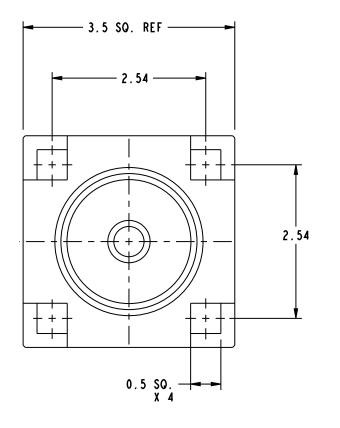


RECOMMENDED PCB LAYOUT



SCALE 7.000





METRIC DRAWING

4. A. QUANTITY: BULK PACK 100
B. MARKING: BAG TO BE MARKED
"AMPHENOL, 908-NM22106 100 PIECES, AND DATE CODE"
AND "NON-MAGNETIC CONNECTORS"

CUSTOMER OUTLINE DRAWING ALL OTHER SHEETS ARE FOR INTERNAL USE ONLY

UNLESS OTHERWISE SPECIFIED, DIMENSIONS ARE METRIC AND TOLERANCES ARE: I PLACE DECIMAL 2 PLACE DECIMAL ANGLES ± 0.3MM (.012") ± 1°	MATERIAL _	DRAWN K. CAPOZZI	DATE 18-Jul-06	TITLE ASSEMBLY MMCX JACK	Amphenol RF	
NOTICE - These drawings, specifications, or other data (1) are, and remain the property of Amphenol corp. (2) must be returned upon requiest; and (3) arre confidential and not to be disclosed to any person other than those to whom they are given by Amphenol Corp. the funishing of these drawings, specifications, or other data by Amphenol Corp., or to any other person to anyone for any purpose is not to be regarded by implication or otherwise in any manner licensing, granting rights to permitting such holder or any other sperson to manufacture, use or sell any product, process or design, patented or otherwise, that may in any way be related to or disclosed by said drawings, specifications, or other data.		ENGINEER K. CAPOZZI	DATE 18-Jul-06	STRAIGHT TO PCB	Danbury CT USA, Tainan, Taiwan, Shenzhen, China www.amphenolrf.com	
	REFERENCE EAR # 1952 AND CONFIGURATION LEVEL: Engineering Change FINISH	APPROVED B. C. GLEISSNER	DATE 8/8/06	NON MAGNETIC SCALE: 16.0:1.0 SHEET 2 OF 2	DRAWING NO.	
		CAD FILE Root Folder/MMCX/908-	NM22106	DWG SIZE CODE ID REV B 74868 B	PART NO. 908 - NM22106	