


Vishay High Power Products

Ultrafast Rectifier, 8 A FRED PtTM



PRODUCT SUMMARY				
t _{rr}	25 ns			
I _{F(AV)}	8 A			
V_{R}	200 V			

FEATURES

- · Ultrafast recovery time
- · Low forward voltage drop
- · Low leakage current
- 175 °C operating junction temperature
- Lead (Pb)-free ("PbF" suffix)
- · Designed and qualified for industrial level



RoHS*

DESCRIPTION/APPLICATIONS

MUR.. series are the state of the art ultrafast recovery rectifiers specifically designed with optimized performance of forward voltage drop and ultrafast recovery time.

The planar structure and the platinum doped life time control, guarantee the best overall performance, ruggedness and reliability characteristics.

These devices are intended for use in the output rectification stage of SMPS, UPS, dc-to-dc converters as well as freewheeling diode in low voltage inverters and chopper motor drives.

Their extremely optimized stored charge and low recovery current minimize the switching losses and reduce over dissipation in the switching element and snubbers.

ABSOLUTE MAXIMUM RATINGS					
PARAMETER	SYMBOL	TEST CONDITIONS	MAX.	UNITS	
Peak repetitive reverse voltage	V_{RRM}		200	V	
Average rectified forward current	I _{F(AV)}	Total device, rated V _R , T _C = 150 °C	8		
Non-repetitive peak surge current	I _{FSM}		100	Α	
Peak repetitive forward current	I _{FM}	Rated V _R , square wave, 20 kHz, T _C = 150 °C	16		
Operating junction and storage temperatures	T _J , T _{Stg}		- 65 to 175	°C	

ELECTRICAL SPECIFICATIONS (T _J = 25 °C unless otherwise specified)						
PARAMETER	SYMBOL	TEST CONDITIONS	MIN.	TYP.	MAX.	UNITS
Breakdown voltage, blocking voltage	V _{BR} , V _R	Ι _R = 100 μΑ	200	-	-	
Forward voltage V _F	I _F = 8 A	=	-	0.975	V	
	I _F = 8 A, T _J = 150 °C	-	-	0.895		
Deverage leading as assument		$V_R = V_R$ rated	=	-	5	
Reverse leakage current I _R	IR	T _J = 150 °C, V _R = V _R rated	=	-	250	μΑ
Junction capacitance	C _T	V _R = 200 V	=	25	-	pF
Series inductance	LS	Measured lead to lead 5 mm from package body	-	8.0	-	nH

^{*} Pb containing terminations are not RoHS compliant, exemptions may apply

MUR820PbF

Vishay High Power Products

Ultrafast Rectifier, 8 A FRED PtTM



DYNAMIC RECOVERY CHARACTERISTICS (T _J = 25 °C unless otherwise specified)								
PARAMETER	SYMBOL	TEST CONDITIONS		MIN.	TYP.	MAX.	UNITS	
Reverse recovery time t _{rr}		$I_F = 1.0 A, dI_F/dt =$	50 A/ μ s, V _R = 30 V	1	-	35		
	t _{rr}	I _F = 0.5 A, I _R = 1.0 A, I _{REC} = 0.25 A		-	-	25		
		T _J = 25 °C	$I_F = 8 \text{ A}$ $dI_F/dt = 200 \text{ A/}\mu\text{s}$ $V_B = 160 \text{ V}$	-	20	-	ns	
		T _J = 125 °C		-	34	-		
Peak recovery current I _{RF}	I _{RRM}	T _J = 25 °C		-	1.7	-	Α	
		T _J = 125 °C		-	4.2	-	A	
Reverse recovery charge	Q _{rr}		T _J = 25 °C	••	-	23	-	nC
		T _J = 125 °C		-	75	-	IIC	

THERMAL - MECHANICAL SPECIFICATIONS						
PARAMETER	SYMBOL	TEST CONDITIONS	MIN.	TYP.	MAX.	UNITS
Maximum junction and storage temperature range	T _J , T _{Stg}		- 65	-	175	°C
Thermal resistance, junction to case	R _{thJC}		-	-	3.0	
Thermal resistance, junction to ambient	R _{thJA}		-	-	50	°C/W
Thermal resistance, case to heatsink	R _{thCS}	Mounting surface, flat, smooth and greased	-	0.5	-	
Mojest			-	2.0	-	g
Weight			-	0.07	-	OZ.
Mounting torque			6.0 (5.0)	-	12 (10)	kgf · cm (lbf · in)
Marking device		Case style TO-220AC		MUI	R820	



Ultrafast Rectifier, 8 A FRED PtTM

Vishay High Power Products

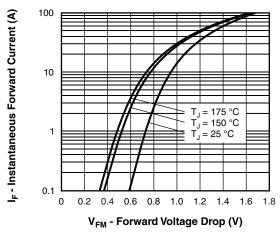


Fig. 1 - Maximum Forward Voltage Drop Characteristics

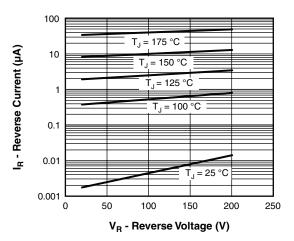


Fig. 2 - Typical Values of Reverse Current vs. Reverse Voltage

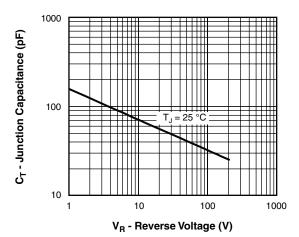


Fig. 3 - Typical Junction Capacitance vs. Reverse Voltage

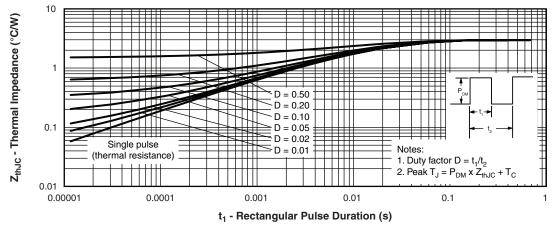


Fig. 4 - Maximum Thermal Impedance Z_{thJC} Characteristics

Vishay High Power Products

Ultrafast Rectifier, 8 A FRED PtTM



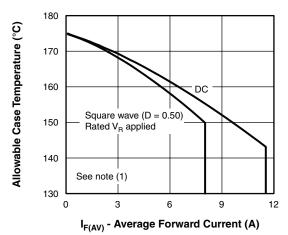


Fig. 5 - Maximum Allowable Case Temperature vs.
Average Forward Current

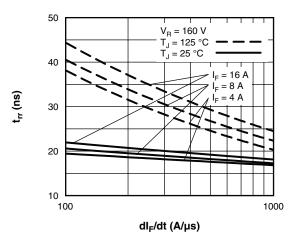


Fig. 7 - Typical Reverse Recovery Time vs. dI_F/dt

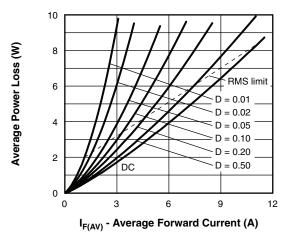


Fig. 6 - Forward Power Loss Characteristics

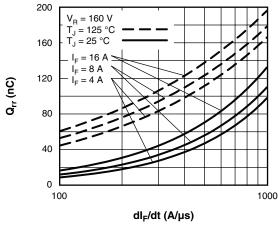


Fig. 8 - Typical Stored Charge vs. dl_F/dt

Note

 $\begin{array}{ll} \text{(1)} \;\; \text{Formula used:} \; T_C = T_J - (Pd + Pd_{REV}) \; x \; R_{thJC}; \\ Pd = \text{Forward power loss} = I_{F(AV)} \; x \; V_{FM} \; \text{at} \; (I_{F(AV)}/D) \; (\text{see fig. 6}); \\ Pd_{REV} = \text{Inverse power loss} = V_{R1} \; x \; I_R \; (1 - D); \; I_R \; \text{at} \; V_{R1} = \text{Rated} \; V_R \\ \end{array}$



Ultrafast Rectifier, 8 A FRED PtTM

Vishay High Power Products

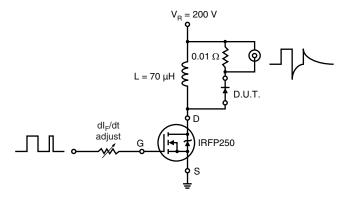
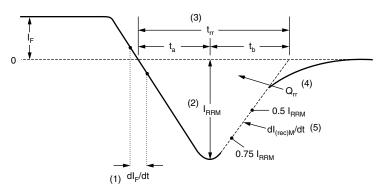


Fig. 9 - Reverse Recovery Parameter Test Circuit



- (1) dI_F/dt rate of change of current through zero crossing
- (2) I_{RRM} peak reverse recovery current
- (3) $\rm t_{rr}$ reverse recovery time measured from zero crossing point of negative going $\rm I_F$ to point where a line passing through 0.75 $\rm I_{RRM}$ and 0.50 $\rm I_{RRM}$ extrapolated to zero current.
- (4) Q_{rr} area under curve defined by t_{rr} and I_{RRM}

$$Q_{rr} = \frac{t_{rr} \times I_{RRM}}{2}$$

(5) $dI_{(rec)M}/dt$ - peak rate of change of current during t_b portion of t_{rr}

Fig. 10 - Reverse Recovery Waveform and Definitions

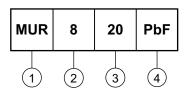
Vishay High Power Products

Ultrafast Rectifier, 8 A FRED PtTM



ORDERING INFORMATION TABLE

Device code



1 - Ultrafast MUR series

2 - Current rating (8 = 8 A)

3 - Voltage rating (20 = 200 V)

- • None = Standard production

• PbF = Lead (Pb)-free

Tube standard pack quantity: 50 pieces

LINKS TO RELATED DOCUMENTS				
Dimensions http://www.vishay.com/doc?95221				
Part marking information	http://www.vishay.com/doc?95224			

Document Number: 94523 Revision: 09-Apr-08



Vishay

Disclaimer

All product specifications and data are subject to change without notice.

Vishay Intertechnology, Inc., its affiliates, agents, and employees, and all persons acting on its or their behalf (collectively, "Vishay"), disclaim any and all liability for any errors, inaccuracies or incompleteness contained herein or in any other disclosure relating to any product.

Vishay disclaims any and all liability arising out of the use or application of any product described herein or of any information provided herein to the maximum extent permitted by law. The product specifications do not expand or otherwise modify Vishay's terms and conditions of purchase, including but not limited to the warranty expressed therein, which apply to these products.

No license, express or implied, by estoppel or otherwise, to any intellectual property rights is granted by this document or by any conduct of Vishay.

The products shown herein are not designed for use in medical, life-saving, or life-sustaining applications unless otherwise expressly indicated. Customers using or selling Vishay products not expressly indicated for use in such applications do so entirely at their own risk and agree to fully indemnify Vishay for any damages arising or resulting from such use or sale. Please contact authorized Vishay personnel to obtain written terms and conditions regarding products designed for such applications.

Product names and markings noted herein may be trademarks of their respective owners.

Revision: 18-Jul-08

Document Number: 91000 www.vishay.com