Littelfuse

Gas Discharge Tubes

Heavy Duty Delta Range

RoHS

Po

Greentube™ SL1026 Series Gas Plasma Arresters



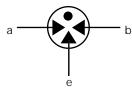
The SL1026 series is a heavy-duty transient suppresser using Gas Plasma technology. In response to a transient voltage which exceeds the fixed breakover voltage (selected according to part number) the device changes from a very high impedance state to a low impedance state, there by conducting harmful current away from the protected system. The design is optimized for the protection of electrical and electronic equipment employed in Railway systems: carefully designed geometry ensures the device does not become a short circuit in the event of a failure due to conditions and events beyond the design criteria. An electrical mounting clip (PN SL1053) is available to aid mounting and connection. A mounting plate (PN SL 1056) is also available which accepts 10 SL1053's. Mounting of the clips to the plate provides a common ground connection; the plate can then be connected to a suitable ground via the screw terminal.

FEATURES

- RoHS compliant
- 55 kA surge capability (single shot) tested with 8/20μS pulse as defined by IEC 61000-4-5
- 40 kA surge capability (repetitive)
- Will protect against Trapezoidal waveforms as specified in RIA 12.
- Will protect against capacitor discharge voltage transient waveforms as specified in RIA 12.
- Will protect against double exponential voltage transient waveforms as specified in IEC 571.

Applications:

- · Signaling equipment.
- Communication equipment
- · Control gear.
- Trackside cabinets.
- Cell phone base stations

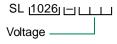


3 ELECTRODE GDT

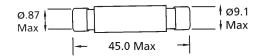
a=TIP b=RING e=GROUND (centre electrode)

GRAPHICAL SYMBOL

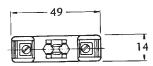
ORDERING INFORMATION

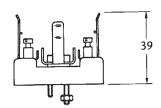






TYPE 1053 Holder





All dimensions in mm

Mechanical Specifications:

Weight: 11g (0.388 oz.)

Materials: Electrode Base: Nickel Iron Alloy

Electrode Plating: Bright Sn

Body: Ceramic

Device Marking: Color coded body

SL1026A275: Black/Black

SL1026A400: Black/Yellow SL1026A700: Black/Red



Gas Discharge Tubes

Heavy Duty Delta Range

® Greentube™ SL1026 Series Gas Plasma Arresters

LR®

LITTELFUSE MAXIMUM DUTY 3 TERMINAL ARRESTER TOTALLY NON-RADIOACTIVE, UL RECOGNIZED

Part Number	DC Voltage	Breakover Voltage	Breakover Voltage	Discharge	Impulse Discharge	Max Single Impulse Discharge Current ⁽¹⁾⁽⁴⁾ (A)	Max AC	Max AC Current, 9 cycles 50Hz ⁽⁴⁾ (A)	Insulation	Max Capacitance ⁽⁴⁾ (pF)	Holdover Voltage ⁽³⁾ (V)	Nominal On-State Voltage @ 1A (V)
SL1026-275	275	200-350	800	40,000	55,000	10,000	40	200	1x10 ⁸	2.5	130	20
SL1026-400	400	300-500	900	40,000	55,000	10,000	40	200	1x10 ⁸	2.5	130	20
SL1026-700	700	560-840	1000	40,000	55,000	10,000	40	200	1x10 ⁸	2.5	130	20
SL1026-1100	1100	880-1320	1700	40,000	55,000	10,000	40	200	1x10 ⁸	2.5	130	20

- (1) At delivery AQL 0.65 level II, DIN ISO 2859
- (2) In ionized mode
- (3) Tested according to ITU-T Rec.K.12
- (4) Either end electrode to center electrode
- (5) Total current through center electrode, both line electrodes connected together
- (6) 100 amps, 10/1000µS pulse, as per ITU K 12
- (7) 10 shots, A.C. 50Hz, 1 sec. Duration.
- (9) 10 shots, 8/20µS waveform
- (10) measured @ 100 volts

Voltage vs Time Characteristic

