
# Model 43 Medium Pressure



PC Board Mountable Pressure Sensor O-100 mV Output Gage and Absolute Pressure Temperature Compensated



## FEATURES

- To-8 Package
- ▶ ±0.1% Non-linearity
- ▶ ±0.5% Temperature Performance
- ► Solid State Reliability
- Low Power

# STANDARD RANGES

Range	psig	psia
0 to 2	•	
0 to 5	•	•
0 to 10	•	•
0 to 15	•	٠
0 to 30	•	٠
0 to 50	•	•
0 to 100	•	٠
0 to 250	•	•

- Medical Instrumentation
- **HVAC**
- Process Control
- Vacuum Measurement
- Air Flow Management

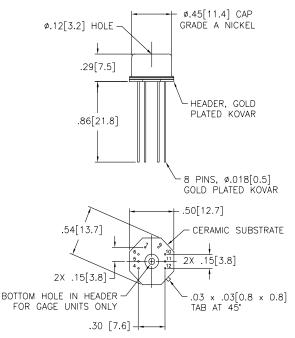
### DESCRIPTION

The Model 43 is a temperature compensated, piezoresistive silicon pressure sensor packaged in TO-8 configurations. It provides excellent performance and long-term stability.

Gage and absolute pressure ranges from 0-2 PSI to 0-250 PSI are available. Integral temperature compensation is provided over a range of 0-50°C using laser-trimmed resistors. An additional laser-trimmed resistor is included to normalize pressure sensitivity variations by programming the gain of an external differential amplifier. This provides sensitivity interchangeability of  $\pm 1\%$ .

Please refer to the low pressure section for information on products with operating pressures less than 0-2 PSI. An uncompensated sensor (Model 40) is also available. For sensors in a dual-in-line package please refer to the Models 1210 and 1220. Please contact the factory for additional information.

### DIMENSIONS



DIMENSIONS ARE IN INCHES [mm]

#### PERFORMANCE SPECIFICATIONS

Supply Current: 1.5mA

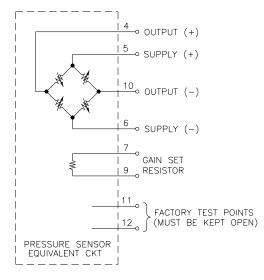
Ambient Temperature: 25°C (Unless otherwise specified)

PARAMETERS	MIN	ТҮР	MAX	UNITS	NOTES	
Full Scale Output Span	75	100	150	mV		
Full Scale Output Span (2 psi version)	30		60	mV		
Zero Pressure Output			2	±mV		
Pressure Non-linearity		0.05	0.10	±% Span	1	
Pressure Hysteresis		0.01	0.05	±% Span		
Input & Output Resistance	2500	4400	6000	Ω		
Temperature Error – Span		0.3	0.5	±% Span	2	
Temperature Error – Zero		0.1	0.5	±% Span	1, 2	
Thermal Hysteresis – Span		0.1		±% Span	2	
Thermal Hysteresis – Zero		0.1		±% Span	2	
Supply Current		1.5	2.0	mA	3	
Response Time		1.0		msec	4	
Output Noise		1.0		μV р-р	5	
Output Load Resistance	2			MΩ		
Insulation Resistance (50 VDC)	50			MΩ	6	
Pressure Overload			ЗХ	Rated	7	
Operating Temperature	-40°C to +125°C	-40°C to +125°C				
Storage Temperature	-50°C to +150°C	-50°C to +150°C				
Acceleration	50g Max	50g Max				
Shock	1000g Peak for 0.	1000g Peak for 0.5 mS				
Vibration	20g Peak at 10 to	20g Peak at 10 to 2000 Hz				
Media	Non-Corrosive Gas	Non-Corrosive Gases				
Weight	3 Grams	3 Grams				

#### Notes

- 1. Best Fit Straight Line. For 2 psi output span is 30-60 mV and TC zero temperature error is  $\pm\,1.25\%$
- 2. Temperature range 0-50°C in reference to 25°C.
- 3. Guarantees input/output ratiometricity.
- 4. For a zero-to-full scale pressure step change.
- 5. 10 Hz to 1 kHz.

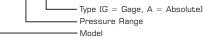
#### CONNECTIONS



- 6. Between case and sensing element.
- 7. 3X not to exceed 500 psi on ranges: 0-10 psi to 0-250 psi; 20 psi for 2 psi and 5 psi versions.
- For Top Entry versions, wetted materials are silicon, aluminum, gold, RTV, glass, and nickel. For Bottom Entry versions, wetted materials are silicon, RTV, gold, and glass.

#### **ORDERING INFORMATION**





#### **APPLICATION SCHEMATIC**

