

IRED

Features

- Colorless transparency lens type
- φ5mm(T-13/4) all plastic mold type
- Low power consumption
- High radiant intensity

Applications

• Infrared remote control and free air transmission systems with low forward voltage and comfortable radiation angle requirements in combination with PIN photodiodes or phototransistors.

Outline Dimensions unit: mm STRAIGHT **TYPE** STOPPER TYPE: (B) 4.80~5.20 4.80~5.20 8.40~8.80 8.40~8.80 1.00 Max. 0.05 Typ. 0.05 Typ. 1.00 Max 1.20 Min. 0.50 Max 0.06 Max 26.00 Min. 26.00 Min. 50 Min. Min. 2.54 Typ. 2.54 Typ. 5.50~6.00 5.60~6.00 0.55 Max. **PIN Connections** 1. Anode 2. Cathode

KSD-O2O029-000

Absolute Maximum Ratings

(Ta=25℃)

Characteristic	Symbol	Rating	Unit	
Power dissipation	P_D	145	mW	
Forward current	${ m I}_{\sf F}$	100	mA	
*1Peak forward current	\mathbf{I}_{FP}	1	Α	
Reverse voltage	V_R	4	V	
Operating temperature range	T_{opr}	-25~85	$^{\circ}$	
Storage temperature range	T_{stg}	-30~100	$^{\circ}$	
*2Soldering temperature	T_{sol}	260° for 10 seconds		

^{*1.}Duty ratio = 1/16, Pulse width = 0.1ms

Electrical / Optical Characteristics

(Ta=25°C)

Characteristic	Symbol	Test Condition	Min.	Тур.	Max.	Unit
Forward voltage	V_{F}	I _F = 50mA	-	1.3	1.45	V
Radiant intensity	I _E	I _F = 50mA	25	50	-	mW/Sr
Peak wavelength	λ_{P}	I _F = 50mA	-	950	-	nm
Spectrum bandwidth	Δ_{λ}	I _F = 50mA	-	50	-	nm
Reverse current	I_{R}	V _R =4V	-	-	10	uA
* ³ Half angle	$\theta^1/_2$	I _F = 50mA	-	±11	-	deg

^{*3.} θ 1/2 is the off-axis angle where the luminous intensity is 1/2 the peak intensity

KSD-O2O029-000 2

^{*2.}Keep the distance more than 2.0mm from PCB to the bottom of IRED package

Characteristic Diagrams

Fig. 1 I_F - V_F

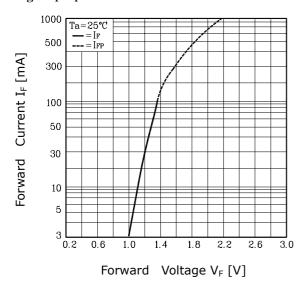


Fig. 2 I_E - I_F

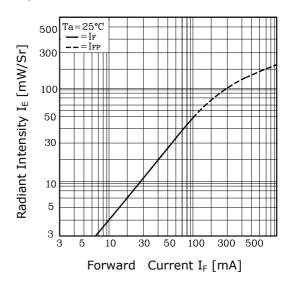


Fig. $3 I_F - Ta$

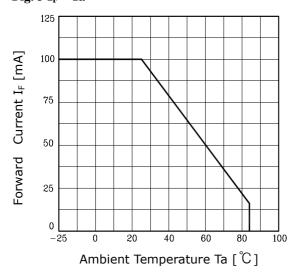


Fig.4 Spectrum Distribution

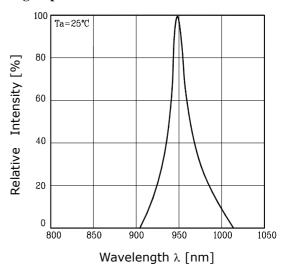
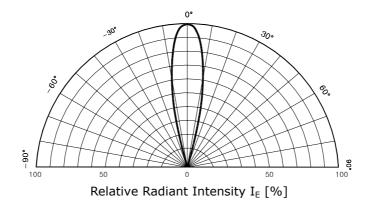


Fig. 5 Radiation Diagram



KSD-O2O029-000 3

The AUK Corp. products are intended for the use as components in general electronic equipment (Office and communication equipment, measuring equipment, home appliance, etc.).

Please make sure that you consult with us before you use these AUK Corp. products in equipments which require high quality and / or reliability, and in equipments which could have major impact to the welfare of human life(atomic energy control, airplane, spaceship, transportation, combustion control, all types of safety device, etc.). AUK Corp. cannot accept liability to any damage which may occur in case these AUK Corp. products were used in the mentioned equipments without prior consultation with AUK Corp..

Specifications mentioned in this publication are subject to change without notice.