PL13/15 DFB Series Laser Diode Modules



PD-LD Inc. offers a variety of packaging options for its DFB Series of laser diodes. These units are available in ready-to-use, fiber-coupled packages, including FC, ST, and SC receptacles, as well as fiber-pigtailed units.

The InGaAsP laser diodes offered by PD-LD are of proven design and manufacture; the standard wavelengths are centered at 1310 and 1550nm. Fiber-coupled CW (continuous-wavelength) output powers range from 0.1 - 2 mW, depending on the fiber type and desired performance level. Tracking error over OTR -40 to +85C is 1.0 dB maximum.

Optional board or panel mount flanges are available for pigtailed devices; contact PD-LD Sales. Also, PD-LD Inc. will package non-standard lasers or parts specified by a customer using standard or custom receptacle or pigtailing techniques. Both receptacle and pigtail packages are made using an active micro-positioning system and laser welding process ensuring a reliable and well constructed product.

PD-LD offers two popular pin-outs for DFB lasers to address various existing PCB layouts.



Features

- **Internal Monitor Photodetector**
- Compact, reliable receptacle & coax fiber-coupled package
- 0.1 2.0 mW singlemode (9/125)
- 30dB minimum side mode suppression
- 0.2nsec typical rise/fall time

Performance Specifications

PD-LD Part No. ¹			n (nm) Max.	Min. Fiber Coupled Power (mW)	Pin-out		shold it (mA) Max.	Opera Current Typ.	_	Monit Curren Min.	
Continuous Wavelength InC	GaAsP La	asers (@ 25C								
PL13U001100B-R-0-01	1290	1310	1330	1 mW into 9/125 SMF	"H"	6	20	18	40	InGa 0.1	aAs 0.8
PL13U0.5FC11-S-0	1290	1310	1330	0.5mW FC Receptacle	"H"	6	20	18	40	InGa 0.1	aAs 0.8
PL13N0021FAA-0-0-01	1295	1310	1325	2 mW into 9/125 SMF	"T"	10	15	20	35	InG 0.1	aAs 0.8
PL15M0011SCA -0-0-01	1530	1550	1570	1 mW into 9/125 SMF	"H"	10	30	30	60	InGa 0.1	aAs 0.8
PL15M0.51SCC-R-0-01	1530	1550	1570	0.5 mW into 9/125 SMF	"H"	15	30	30	45	InG 0.1	aAs 0.8
PL15N001FCG-R-0-01	1530	1550	1570	1 mW into 9/125 SMF	"T"	10	15	20	30	InGaAs 0.1 0.8	
PL15N002FC0-0-0-01	1530	1550	1570	2 mW into 9/125 SMF	"T"	10	15	20	30	InGaAs 0.1 0.8	

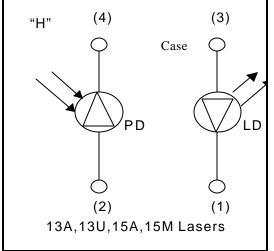
Changes to specifications may be made without notice.

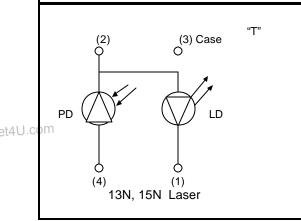
03-02PL13/15DFB. Rev.2

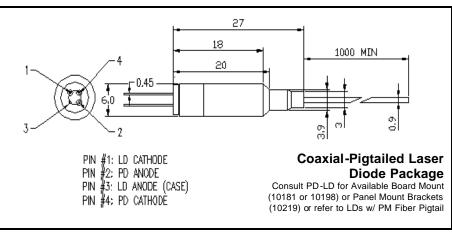
¹ Examples only; most device/packaging combinations available.

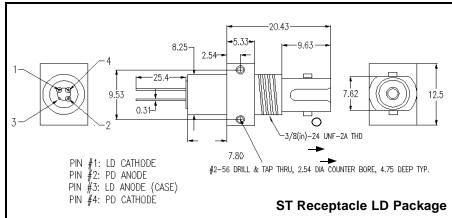
PLD L13/15DFB- Series Laser Diodes for Fiber Optics

Physical Dimensions (mm) & Pin Connection









Ordering Information

Lasers - Pigtailed & Receptacle

PLWWWPPPFCCB-0-V-LL

L = Laser

WWW=Wavelength and Pin-out

1310nm

1550nm PPP = Fiber-Coupled Power

0.1 = 0.10 mW (100 μ W) **0.8** = 0.8 mW (800 μ W)

0.2 = 0.20 mW (200 μ W) **001** = 1.0 mW **0.5** = 0.5 mW (500 μ W) **002** = 2.0 mW

F = Fiber Type

1 = 9/125 SMF B = Bracket Type O=Orientation V=Version

2 = 50/125 MMF A = None 0=None 0=Standard Specifications 3 = 62.5/125 MMF B = Panel Mount A=Bracket Shipped Loose (pigtailed units only)

9 = Customer Supplied

LL = Length in meters (01,02,0.5 etc.) (pigtailed devices only)

CC = Connector Type (pigtailed devices only)

ST = ST/PC SC = SCPC SA = SC/APC FC = FC/PC FA = FC/APC FU = FC/UPC OO = NO

Data ST is a registered trademark of AT&T

03-021PWY8/45DFB REXT & U.com