SK 75 TAE



SEMITOP[®]2

Thyristor and Diode separated in the same housing SK 75 TAE

Target Data

Features

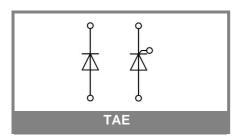
- Compact Design
- One screw mounting
- Heat transfer and isolation through direct copper bonded aluminium oxide ceramic (DBC)
- Glass passivated thyristor chipsUp to 1600V reverse voltage

Typical Applications*

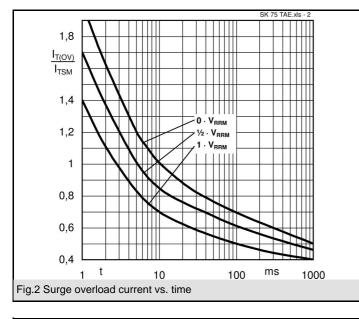
- UPS
- 1) REMARKS: V_T , $V_{T(TO)}$, V_{F} , V_{TO} = chip level value

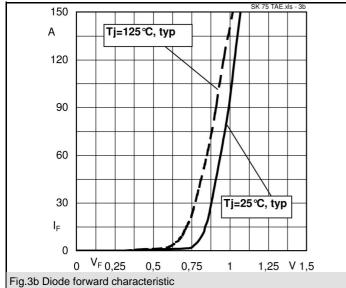
V _{RSM}	V _{RRM} , V _{DRM}	Ι _Τ = 75 Α
V	V	(T _s = 80 °C)
1300	1200	SK75TAE12

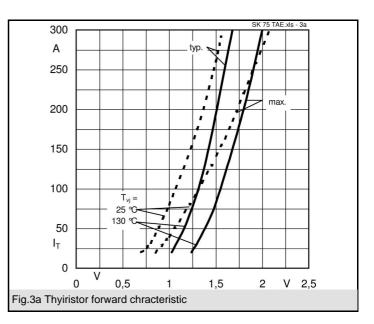
Characteristics		Ts=25°C, unless otherwise specified	
Symbol	Conditions	Values	Units
I _T	T _s =80°C	75	А
I _T	T _s =100°C	50	А
			А
I _{TSM} /I _{FSM}	T _{vj} = 130 °C; 10 ms	1250	А
l²t	T _{vj} = 130 °C; half sine wave, 10 ms	7810	A²s
T _{stg}		-40 +130	°C
T _{solder}	terminals, 10 s	260	°C
Thyristor	· ·		•
(dv/dt) _{cr}	T _{vj} = 125 °C	500	V/µs
(di/dt) _{cr}	T _{vj} = 125 °C; f = Hz	125	A/µs
t _q	$T_{vj} = 130 \ ^{\circ}C; typ.$	150	μs
I _H	T _{vj} = 25 °C; typ. / max.	250 /	mA
IL.	T _{vj} = 25 °C; R _G = ; typ. / max.	600 /	mA
V _T	T _{vi} = 130 °C; (I _T = 110 A); max.	1,2	V
V _{T(TO)}	T _{vi} = 130 °C	max. 0,85	V
r _T	$T_{vi} = 130 \ ^{\circ}C$	max. 4,4	mΩ
I _{DD} , I _{RD}	$T_{vi} = °C; V_{DD} = V_{DRM}; V_{RD} = V_{RRM}$	max.	mA
R _{th(j-s)}	max. value	0,6	K/W
T _{vi}		-40 +130	°C
V _{GT}	T _{vi} = 25 °C; d.c.	1,98	V
I _{GT}	T _{vi} = 25 °C; d.c.	100	mA
V _{GD}	T _{vi} = 130 °C; d.c.	0,25	V
I _{GD}	T _{vj} = 115 °C; d.c.	6	mA
Diode	·		•
V _F	T _{vi} = 125 °C; (I _F = 100 A); max.	1,1	V
V _(TO)	T _{vi} = 125 °C	0,83	V
r _T	T _{vi} = 125 °C	1,6	mΩ
I _{RD}	$T_{vj} = °C; V_{RD} = V_{RRM}$		mA
R _{th(j-s)}	max. value	0,62	K/W
T _{vj}		-40 +150	°C
Mechanic	cal data	·	
V _{isol}	a.c. 50Hz; r.m.s.; 1s (1min)	2500 (3000)	V
M ₁	mounting torque	2	Nm
w		19	g
Case	SEMITOP [®] 2	Т 82	

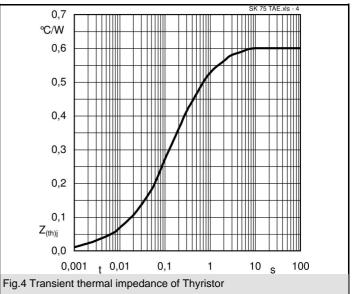


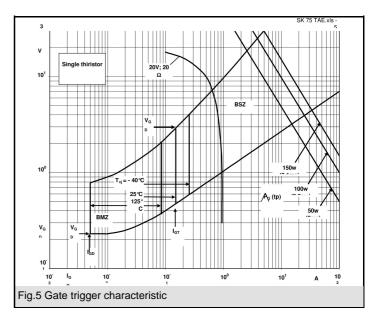
SK 75 TAE





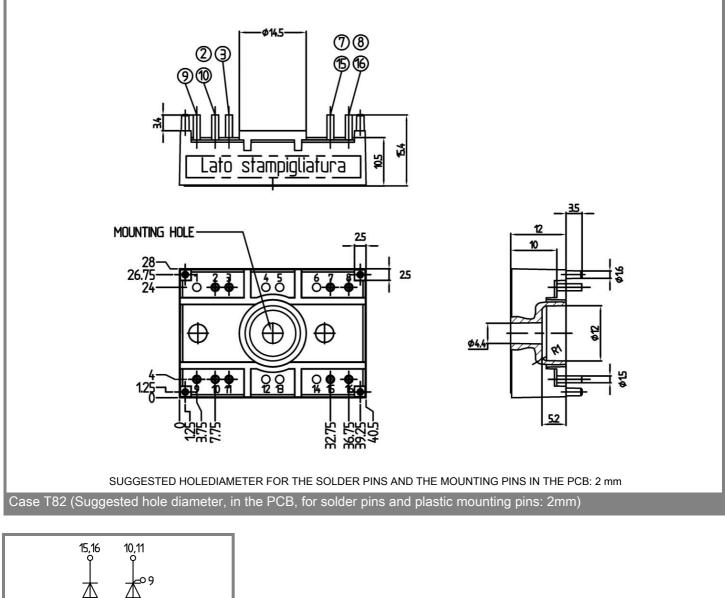






SK 75 TAE

Dimensions in mm



T82

2,3

7,8

This is an electrostatic discharge sensitive device (ESDS), international standard IEC 60747-1, Chapter IX.

* The specifications of our components may not be considered as an assurance of component characteristics. Components have to be tested for the respective application. Adjustments may be necessary. The use of SEMIKRON products in life support appliances and systems is subject to prior specification and written approval by SEMIKRON. We therefore strongly recommend prior consultation of our personal.