THE GLOBAL EXPERT IN SOLID STATE RELAY **TECHNOLOGY** 



Single Channel Assemblies



Four Channel Assemblies



Sockets





**DRA & DRS Series** 

## crydom

rydom, a company of Custom Sensors and Technologies (CST) and global expert in Solid State Relay Technology, has a distinguished record of providing high quality, world class Solid State Relay and Control Products for a variety of heating, lighting and motion control applications. Crydom products, coupled with unparalleled technical support, timely delivery and competitive pricing, provide Crydom's clients with the innovative products and support necessary to succeed in today's competitive and fast paced global markets.

Crydom's extensive selection of standard off-the-shelf products is constantly being updated and expanded through its continuous improvement and aggressive new products development programs. Utilizing state of the art designs, materials and technology, Crydom offers a wide range of AC and DC output SSRs in industry standard Panel Mount, PCB Mount and DIN Rail packages, all meeting global safety and standards agency requirements such as CE, RoHS, UL, IEC, etc.

Bolstered by 4 decades of Solid State Relay operations experience, Crydom also specializes and encourages adapted and fully custom-designed SSR products for nearly any application where unique specifications and optimized performance are critical for success.

Crydom's modern air conditioned purpose-built 100,000 square foot manufacturing facility houses all aspects of its ISO certified operation including Design and Development Engineering, Manufacturing Operations and Quality Assurance, Customer Service, Finance, Marketing and General Management, permitting close coordination of all aspects of Crydom's activities. Applications Engineering and Sales support are both performed in the field to provide Crydom's Customers with the best level of local support possible.

Following rigid design guidelines and standards, Crydom products have set the bench mark for SSR performance and reliability world wide. In addition to award winning designs, Crydom has acquired an impressive list of patents related to SSRs and Solid State Controls, while continuing to create new circuit and technology-related inventions as part of extensive R&D programs.

To learn more about Crydom SSR technology and products, or how an alliance with Crydom can contribute to the success of your project, visit www.crydom.com or contact your authorized Crydom distributor or Crydom Customer Service today.

# DIN MOUNTED SOLID STATE RELAYS AND SOCKETS

## Crydom DRA Series DIN mounted SSR Assemblies

The 35 mm DIN Rail has become a world standard for mounting various components in control cabinets, and now joining Crydom's already extensive line of high power DIN Rail mounted Solid State Relays is the new DRA Series of low and medium power SSRs.

The **DRA Series** combines Crydom's world class AC and DC output PCB mounted Single-in-Line Solid State Relays with 10 and 54 mm wide DIN rail mounted sockets to create the **DRA Series** of SSR Assemblies. The **DRA series** offers a wide variety of ratings which are ideal for low to medium power control for heating, lighting or motion control applications. In addition to the models listed in the catalog, any standard Crydom SIP type SSR with similar pin centers can be offered as an assembly.

## Crydom DRS Series DIN Rail Sockets

**DRS Series** DIN rail mounted socket kits are designed to accept either one or up to four individual Crydom SIP type PCB mounted SSRs with industry standard 1.1 inch/27.9 mm end to end pin spacing. Single channel sockets are 10 mm wide and 4 channel sockets are 54 mm wide.

Each DRS Series socket comes from the factory in kit form which allows the user to select and install the best SSR and input configuration for any particular application. Input status LED indicators and resistors for low range or high range DC inputs are also included in the kit along with instructions for assembly.

For more information, technical support or questions about adapted assemblies, contact your local Crydom Distributor or Regional Sales office.







### DRA Series AC/DC Output SSR Assemblies

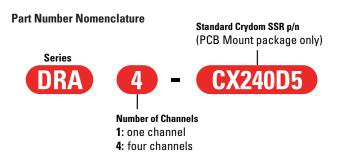
- Ready-to-use SSR assemblies for either AC or DC output
- 10 mm Single channel and 54 mm Four channel DIN Rail mount assemblies available
- 3 to 15 or 15 to 32 VDC input versions include LED indicator
- 3 to 32 VDC, 18 to 36 and 90 to 140 AC input control versions do not include LED indicator
- AC output ratings up to 300 VAC @ 8 Amps (UL) and 380 VAC 8 amps (IEC)
- DC output ratings up to 200 VDC and 8 Amps
- Cage style screw terminals for easy and reliable wire connection
- Socket clip fits all standard 35 mm DIN rail profiles

	Output	Output	Control	Input	Input			Operat
	Voltage	Current	Voltage	Current	Status	SSR	Isolation	Temp.
channel	Range	Range (B)	Range	@ 5/24 Vdc	Indicator	Function	Voltage	Range
DC output	VDC	ADC	VDC	mA			Vrms	°C
RA1-CMX100D10	1-100	0-8	3-10	15	Yes	SPST-NO	2500	-30 to 8
RA1-CMX100D6	1-100	0-6	3-10	15	Yes	SPST-N0	2500	-30 to 8
RA1-CMX200D3	1-200	0-3	3-10	15	Yes	SPST-NO	2500	-30 to 8
RA1-CMX60D10	1-60	0-8	3-10	15	Yes	SPST-NO	2500	-30 to
RA1-CMX60D5	1-60	0-5	3-10	15	Yes	SPST-NO	2500	-30 to
RA1-CMXE100D10	1-100	0-8	20-28	15	Yes	SPST-NO	2500	-30 to
RA1-CMXE100D6	1-100	0-6	20-28	15	Yes	SPST-NO	2500	-30 to
RA1-CMXE200D3	1-200	0-3	20-28	15	Yes	SPST-NO	2500	-30 to
RA1-CMXE60D10	1-60	0-8	20-28	15	Yes	SPST-NO	2500	-30 to
RA1-CMXE60D5	1-60	0-5	20-28	15	Yes	SPST-NO	2500	-30 to
RA1-MPDCD3	3-60	.02-3	3-32	3	No	SPST-NO	4000	-40 to
RA1-MPDCD3-B	3-60	.02-3	3-32	3	No	SPST-NC	4000	-40 to
IIAI-WII DODS-D	3-00	.02-3	3-32	3	NO	31 31-110	4000	-40 10
	Output	Output	Control	Input	Input			Operat
	Voltage	Current	Voltage	Current	Status	SSR	Isolation	Temp.
<b>1</b> channel	Range	Range (B)	Range	@ 5/24 Vdc	Indicator	Function	Voltage	Range
AC output	VAC	Arms	VDC	mA			Vrms	°C
RA1-CX240D5	12-280	.06-5	3-15	15	Yes	SPST-NO, Zero Voltage Turn-On	4000	-30 to
RA1-CX240D5-B	12-280	.06-5	4-28	15	No	SPST-NC, Zero Voltage Turn-On	4000	-30 to
RA1-CX240D5R	12-280	.06-5	3-15	15	Yes	SPST-NO, Random Turn-On	4000	-30 to
RA1-CX380D5	48-530	.06-5	4-15	15	Yes	SPST-NO, Zero Voltage Turn-On	4000	-30 to
RA1-CX380D5R	48-530	.06-5	4-15	15	Yes	SPST-NO, Random Turn-On	4000	-30 to
RA1-CXE240D5	12-280	.06-5	15-32	15	Yes	SPST-NO, Zero Voltage Turn-On	4000	-30 to
RA1-CXE240D5R	12-280	.06-5	15-32	15	Yes	SPST-NO, Random Turn-On	4000	-30 to
RA1-CXE380D5	48-530	.06-5	15-32	15	Yes	SPST-NO, Zero Voltage Turn-On	4000	-30 to
RA1-MCX240D5	12-280	.06-5	3-15	15	Yes	SPST-NO, Zero Voltage Turn-On	4000	-40 to
RA1-MCX380D5	48-530	.06-5	4-15	15	Yes	SPST-NO, Zero Voltage Turn-On	4000	-40 to
RA1-MCXE240D5	12-280	.06-5	15-32	15	Yes	SPST-NO, Zero Voltage Turn-On	4000	-40 to
RA1-MCXE380D5	48-530	.06-5	15-32	15	Yes	SPST-NO, Zero Voltage Turn-On	4000	-40 to
RA1-MP120D3	12-140	.02-3	3-32	3	No	SPST-NO, Zero Voltage Turn-On	4000	-40 to
RA1-MP240D3	24-280	.02-3	3-32	3	No	SPST-NO, Zero Voltage Turn-On	4000	-40 to
RA1-MP240D4	24-280	.02-4	3-32	3	No	SPST-NO, Zero Voltage Turn-On	4000	-40 to
RA1-SPF240A25	12-280	.06-8	90-140 VAC	10	No	SPST-NO, Zero Voltage Turn-On	4000	-30 to
RA1-SPF240D25	12-280	.06-8	3-15	15	Yes	SPST-NO, Zero Voltage Turn-On	4000	-30 to
RA1-SPF240D25R	12-280	.06-8	3-15	15	Yes	SPST-NO, Random Turn-On	4000	-30 to
RA1-SPF380D25	48-530	.06-8	4-15	15	Yes	SPST-NO, Zero Voltage Turn-On	4000	-30 to
				15			4000	
RA1-SPF380D25R	48-530	.06-8	4-15		Yes	SPST-NO, Random Turn-On	4000	-30 to
RA1-SPFE240A25	12-280	.06-8	18-36 VAC	10	No	SPST-NO, Zero Voltage Turn-On		-30 to
RA1-SPFE240D25	12-280	.06-8	15-32	15	Yes	SPST-NO, Zero Voltage Turn-On	4000	-30 to
RA1-SPFE240D25R	12-280	.06-8	15-32	15	Yes	SPST-NO, Random Turn-On	4000	-30 to
	_	_						
	Output	Output	Control	Input	Input			Opera:
# channel	Voltage	Current	Voltage	Current	Status	SSR	Isolation	Temp.
Channel DC output	Range	Range (B)	Range	@ 5/24 Vdc	Indicator	Function	Voltage	Range
<b>B D C</b> output	VDC	ADC	VDC	mA			Vrms	°C
RA4-CMX100D10	1-100	0-8	3-10	15	Yes	SPST-N0	2500	-30 to
RA4-CMX200D3	1-200	0-3	3-10	15	Yes	SPST-NO	2500	-30 to
RA4-CMXE100D10	1-100	0-8	20-28	15	Yes	SPST-NO	2500	-30 to
RA4-CMXE200D3	1-200	0-3	20-28	15	Yes	SPST-NO	2500	-30 to
	Output	Output	Control	Input	Input			Opera
# charrel	Voltage	Current	Voltage	Current	Status	SSR	Isolation	Temp.
Channel AC output	Range	Range (B)	Range	@ 5/24 Vdc	Indicator	Function	Voltage	Range
AC output	VAC	Arms	VDC	mA			Vrms	°C
	12-280	.06-5	3-15	15	Yes	SPST-NO, Zero Voltage Turn-On	4000	-30 to
RA4-CX240D5			0 10	10	100	or or 140, Zero voltage runn-Ull	7000	JU 10
			15-32	15	Vac	SPST-NO Zoro Voltago Turn On	4000	-30 +0
RA4-CX240D5 RA4-CXE240D5 RA4-MCX240D5	12-280 12-280	.06-5 .06-5	15-32 3-15	15 15	Yes Yes	SPST-NO, Zero Voltage Turn-On SPST-NO, Zero Voltage Turn-On	4000 4000	-30 to

<sup>(</sup>A) For full SSR specifications see product datasheet at www.crydom.com

<sup>(</sup>B) Maximum output current rating of any assembly is 8 amps per channel @ 40°C ambient, derating from full output to 0 amps @ 80°C ambient.





#### **Mechanical Dimensions**

Tolerances: ± 0.02 in / 0.5 m All dimensions are in: inches [millimeters]

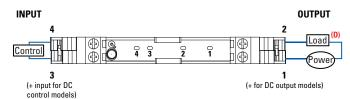
#### **FRONT VIEW**

## 2.40 [60.97] 1.71 [43.32] 2.06 [52.30] [37.70] [89.60]

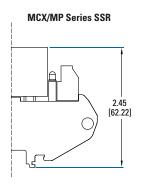
**CX/CMX Series SSR** 

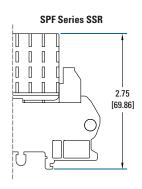
Note: Front view drawings apply to single and four channel assemblies.

#### Wiring Diagram (C)



- (C) Wiring diagram is identical for each individual section whether it is a single or four channel assembly.
- (D) For AC loads, the AC line can be wired to either SSR/socket terminal 1 or terminal 2. The AC load may also be wired on either the line or neutral side of the SSR. For DC loads, the proper polarity must be observed for the power supply, load and SSR/socket with terminal 1 being positive with respect to terminal 2.

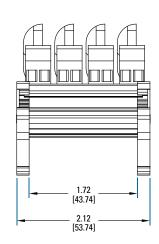




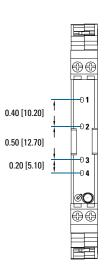
#### **SIDE VIEW**

## One channel assemblies CX/CMX SPF Series SSR MCX/MP Series SSR [22.86] 39 30 [10.03] [10.03]

Four channel assemblies



**TOP VIEW** 



Questions? Call or e-mail

**Americas** +1 (877) 502 5500 **sales@crydom.com** 

**Europe** +44 (0) 1202 606030 **sales-europe@crydom.com** 

**SINGLE CHANNEL SOCKET** 

Housing - right side (includes 2 screws)

Resistor 1K Ω, 0.25W (brown-black-red) (G)

Resistor 4.7K  $\Omega$ , 0.25W (yellow-violet-red) (G)

List of parts included in the kit (E)

1 Printed circuit board

Housing - left side

Output terminal block

Input terminal block

4 Green LED (F)5 LED standoff

2

3

6

0

Quantity



Quantity

1

#### DRS Series Sockets

- 10 mm Single channel and 54 mm Four channel DIN Rail mount sockets available.
- Input status LED for either 3 to 15 or 15 to 32 VDC control applications.
- Cage style screw terminals for easy and reliable wire connection.
- Socket clip fits all standard 35 mm DIN rail profiles.

#### **Part Number Nomenclature**





#### **Number of Channels**

- 1: one channel
- 4: four channels

#### **FOUR CHANNEL SOCKET**

List of parts included in the kit (E)

Printed circuit board

2	Housing - right side (includes 2 screws)	1
3	Housing - left side (includes 2 screws)	1
4	Profile extrusion	1
5	Green LED (F)	4
6	LED standoff	4
7	Resistor 1K $\Omega$ , 0.25W (brown-black-red) (G)	4
8	Resistor 4.7K $\Omega$ , 0.25W (yellow-violet-red) (G)	4
9	Output terminal block	4
10	Input terminal block	4
7 or 8		
Sum - m Sum - m Sum - m 1978 8 1978 8		4



<sup>(</sup>F) LED status indicator is not required for proper function of the SSR and may be omitted. No resistors are needed when LED is not installed. For AC input SSR control applications LED status indicator and resistor must not be used.

<sup>(</sup>G) Each kit includes two different value resistors (1K Ω & 4.7K Ω) to choose from. Use 1K Ω (brown-black-red) resistor for applications with control voltage range between 3-15 VDC and 4.7K Ω (yellow-violet-red) resistor for applications with control voltage range between 15-32 VDC.

# 





#### **AMERICAS**

#### **USA & CANADA**

Crydom Inc

2320 Paseo de las Americas, Suite 201 San Diego CA 92154

Sales Support

Tel.: +1 (877) 502 5500 Fax: +1 (619) 710 8540 sales@crydom.com

Tech Support

Tel.: +1 (877) 702 7700 support@crydom.com

#### MEXICO

Automatismo Crouzet S.A. de C.V.

Calzada Zavaleta 2505 - C Col Sta Cruz Buenavista C.P. 72150 - Puebla MEXICO

Tel.: +52 (222) 409 7000 Fax: +52 (222) 409 7810 01 800 087 6333 sales-mx@crydom.com

#### SOUTHERN AND CENTRAL AMERICAN COUNTRIES

#### **CST Latinoamerica**

Alameda Rio Negro, 1.084-cj.A31 Centro Empresarial de Alphaville CEP: 06454-000 Barueri - SP BRASIL

Tel.: +55 (11) 4191 9797 Fax: +55 (11) 4191 9136 info@cst-latinoamerica.com

#### **EUROPE MIDDLE EAST AFRICA**

#### UNITED KINGDOM

Crydom SSR Ltd

Arena Business Centre Holyrood, Close Poole, Dorset BH17 7FJ

Sales Support

Tel.: +44 (0) 1202 606030 Fax: +44 (0) 1202 606035 sales-europe@crydom.com

Tech Support

tech-europe@crydom.com

#### **AUSTRIA & SWITZERLAND**

Tel.: +44 (0) 1202 606030 Fax: +44 (0) 1202 606035 vertrieb@crydom.com

Tel.: +49 (0) 180 3000 506 Fax: +49 (0) 180 3205 227 vertrieb@crydom.com

#### **BELGIUM**

Tel.: +32 (0) 2 460 4413 Fax: +32 (0) 2 461 2614 sales-europe@crydom.com

#### FRANCE

Tel.: +33 (0) 810 123 963 Fax: +33 (0) 810 057 605 sales-europe@crydom.com

Tel.: +39 (0) 2 665 99 260 Fax: +39 (0) 2 665 99 268 sales-europe@crydom.com

#### THE NETHERLANDS

Tel.: +31 (0) 71 582 0068 Fax: +31 (0) 71 542 1648 sales-europe@crydom.com

#### SPAIN

Tel.: +34 902 876 217 Fax: +34 902 876 219 sales-europe@crydom.com

#### MIDDLE EAST, AFRICA AND OTHER EUROPEAN COUNTRIES

Tel.: +44 (0) 1202 606030 Fax: +44 (0) 1202 606035 sales-europe@crvdom.com

#### **ASIA PACIFIC**

#### **CHINA & HONG KONG**

Custom Sensors & Technologies Asia (Shanghai) Ltd.

(Shanghai) Ltd. 2 Floor, Innovation Building, No.1009, Yi Shan Road, Shanghai, 200233 Tel.: +86 (21) 2401 7766 Fax: +86 (21) 6249 0701 sales-cn@crydom.com

#### **TAIWAN**

**Custom Sensors &** Technologies

3F, No. 39, Ji-Hu Road Nei-Hu Dist. Taipei 114, Taiwan Tel.: +886 2 8751 6388 Fax: +886 2 2657 8725

taiwan@cstsensors.com

#### SOUTH KOREA

#### **Custom Sensors &** Technologies

korea@cstsensors.com

5F, Jeil Bldg., 94-46 Youngdeungpo-dong 7-ga Youngdeungpo-gu, Seoul, 150-037 South Korea Tel.: +82 2 2629 8312 Fax: +82 2 2629 8310

#### INDIA

**CST Sensors India Pvt Ltd** Unit 1301 and 1302 Prestige Meridian II 30 M.G.Road Bangalore - 560001 INDIA Tel.: +91 (80) 4113 2204/05 Fax: +91 (80) 4113 2206 india@cstsensors.com

## OTHER ASIAN AND PACIFIC COUNTRIES

#### Custom Sensors & Technologies

3F, No. 39, Ji-Hu Road Nei-Hu Dist. Taipei 114, Taiwan Tel.:+886 2 8751 6388 Fax: +886 2 2657 8725 eap@cstsensors.com

CAT/CR/DR/EN		
Distributed by :		



© 2010 Crydom Inc., All Rights Reserved.

Specifications are subject to change without prior notice. Crydom and the Crydom logo are registered trademarks of Crydom Inc.