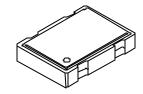


Pletronics, Inc.

19013 36th Ave. West • Suite H • Lynnwood, WA 98036, USA

SM7700D SERIES

- CMOS COMPATIBLE WITH TRI -STATE OUTPUT
- LEADLESS SURFACE MOUNT OSCILLATOR IN 7 x 5mm CERAMIC PACKAGE
- 3RD OVERTONE CRYSTAL USED
- LOW JITTER (SEE TABLE NEXT PAGE)



STANDARD SPECIFICATIONS:

Frequency Range	70.000 MHz – 160.000 MHz (Consult factory for specific available frequencies)		
Frequency Stability over Operating Temperature Range	\pm 50 PPM is standard, but \pm 25 PPM is also available.		
Operating Temperature Range	0 - 70°C is standard, but can be extended to –40 to +85°C for certain frequencies.		
Input Voltage (Vcc)	5 Volt ± 10% is standard, but 3.3 Volt or 2.5 Volt ± 10% also available.		
Symmetry (Duty Cycle)	40/60 - 60/40% is standard, but 45/55% symmetry at 50% of Vcc is		
(See next page for definition.)	also available.		
Input Current (Icc) & Rise and Fall Time (Tr & Tf) & Jitter	Depends on frequency and output load. See next page.		
Logic "1" & Logic "0" (see next page)	90% of Vcc MIN.; 10% of Vcc MAX.		
Output Load	Can drive up to 15pF		
Tri-state Output	Normal output when pin #1 is open (no connection); Normal output when pin #1 is at logic "1"; High-Impedance Output when pin #1 is at logic "0".		
Packaging (see page R1, Figure 4)	16 mm tape, 254 mm reel: 1000 parts per reel. For quantities <250: 100 parts per tray.		

PART NUMBERING GUIDE:

- The Pletronics part number for an SM7700D series oscillator consists of the following 3 elements:
 - 1. Overall Frequency Stability over Operating Temperature Range:

SM77 $\underline{45}$ D: \pm 50 PPM; SM77 $\underline{44}$ D: \pm 25 PPM

2. Optional Alphabet Designator for Special Requirement:

SM7745DY: standard specifications;

SM7745DE: operating temperature range of -40 to +85°C;

SM7745DS: 45/55% symmetry at 50% of Vcc;

SM7745D \underline{V} : Operates at Vcc = 3.3 V; SM7745D \underline{W} : Operates at Vcc = 2.5 V

(There are other alphabet designators not listed here.)

3. Frequency of Operation in MHz

EXAMPLES: SM7745DSV-106.250 MHz; SM7745DW-125.000 MHz; SM7744DY-100.000 MHz

■ When customer's requirements are non-standard, a special engineering part number will be assigned.

(continued)

Telephone: (425) 776-1880, Fax: (425) 776-2760, e-mail: ple-sales@pletronics.com O13A

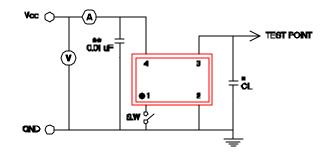
SM7700D SERIES

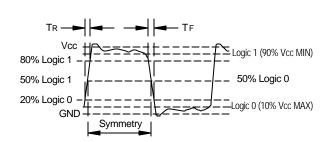
Input Current (Icc), Rise and Fall time with 15pF Load & Jitter

Frequency Range (MHz)	Icc (mA)		Tr & Tf (nS)		Period Jitter RMS Values (pS) *contact factory	
(IVIFIZ)	Typical	Maximum	Typical	Maximum	Typical	Maximum
70.000 - 79.999	40.0	45.0	2.0	3.0	*	*
80.000 - 110.000	75.0	80.0	0.5	1.0	2.6	2.9
110.001 – 119.999	80.0	90.0	0.5	1.0	*	*
120.000 - 160.000	90.0	95.0	0.5	1.0	1.8	1.9

Recommended Test Circuit with CMOS Load

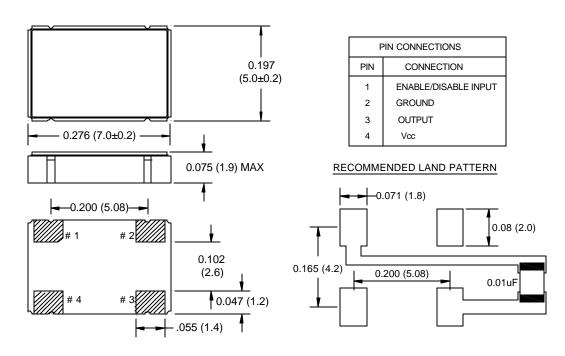
Waveform





- *CL (Capacitive Load): Includes the input capacitance of oscilloscope.
- ** 0.01µF **external** by-pass filter is recommended.

Package Outline (NOT TO SCALE):



INCHES (MILLIMETERS)

October 2000