

# Cree® SMD LED Model # LM1-PBG1-01-N1 Data Sheet

120-degree, 3.2 x 2.7 mm, SMT LED in cyan color with water-transparent lens

# Applications

- Indicators
- Illuminations
- LCD Back Lights
- Automobile Applications

# Absolute Maximum Ratings ( $T_A = 25^{\circ}C$ )

Items	Symbol	Absolute Maximum Rating	Unit
Forward Current	I <sub>F</sub>	25	mA
Peak Forward Current Note 1	I <sub>FP</sub>	100	mA
Reverse Voltage	V <sub>R</sub>	5	V
Power Dissipation	P <sub>D</sub>	100	mW
Operation Temperature	T <sub>opr</sub>	-40 ~ +100	°C
Storage Temperature	T <sub>stg</sub>	-40 ~ +100	°C
Junction Temperature	Τ,	110	°C
Junction/Ambient Note 2	R <sub>THJA</sub>	450	°C/W
Junction/Solder Point	R <sub>THJS</sub>	300	°C/W

#### Notes:

- 1. Pulse width  $\leq 0.1$  msec, duty  $\leq 1/10$ .
- 2. Rth test condition: mounted on PCB FR4 (pad size ≥16 mm<sup>2</sup>)

# Typical Electrical & Optical Characteristics ( $T_A = 25^{\circ}C$ )

Characteristics	Symbol	Condition	Unit	Minimum	Typical	Maximum
Forward Voltage	V <sub>F</sub>	I <sub>F</sub> = 20 mA	V		3.4	4.0
Reverse Current	I <sub>R</sub>	$V_{R} = 5 V$	μΑ			10
Luminous Intensity	I <sub>v</sub>	$I_F = 20 \text{ mA}$	mcd	280	400	
Dominant Wavelength	$\lambda_{_{D}}$	$I_F = 20 \text{ mA}$	nm	495	505	515
50% Power Angle	201/2	I <sub>F</sub> = 20 mA	deg		120	

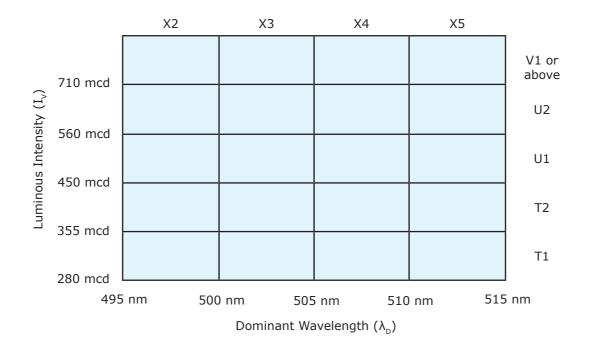


## Standard Bins for LM1-PBG1-01-N1 ( $I_F = 20 \text{ mA}$ )

Lamps are sorted to luminous intensity (I<sub>v</sub>) and dominant wavelength ( $\lambda_{p}$ ) bins shown.

Orders for LM1-PBG1-01-N1 may be filled with any or all bins contained as below.

All luminous intensity (I<sub>v</sub>) and dominant wavelength ( $\lambda_D$ ) values shown and specified are at I<sub>F</sub> = 20 mA.



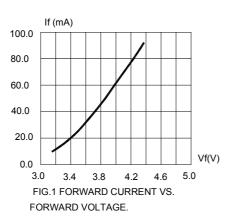
Important Notes:

- 1. All ranks will be included per delivery; rank ratio will be based on the dice distribution.
- 2. Tolerance of measurement of luminous intensity is  $\pm 10\%$ .
- 3. Tolerance of measurement of dominant wavelength is  $\pm 1$  nm.
- 4. Tolerance of measurement of  $V_{F}$  is ±0.05 V.
- 5. Packaging methods are available for selection; please refer to the "Cree LED Lamp Packaging Standard" document.
- 6. Please refer to the "Cree LED Lamp Reliability Test Standards" document for reliability test conditions.
- 7. Please refer to the "Cree LED Lamp Soldering & Handling" document for information about how to use this LED product safely.

Cree, Inc. 4600 Silicon Drive Durham, NC 27703 USA Tel: +1.919.313.5300 Fax: +1.919.313.5778 www.cree.com/ledlamps



## Graphs



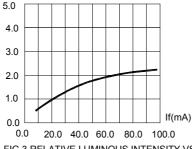


FIG.3 RELATIVE LUMINOUS INTENSITY VS. FORWARD CURRENT

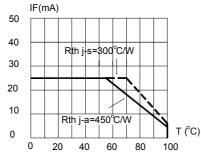
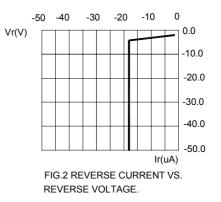
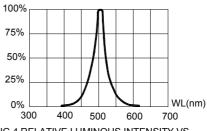
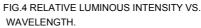


FIG.5 MAXIMUM FORWARD DC CURRENT VS TEMPERATURE. DERATING BASED ON Tjmax=110℃



Half Power∆WL=38nm Domi WL= 505nm





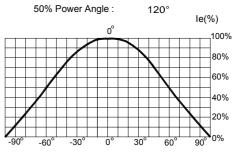


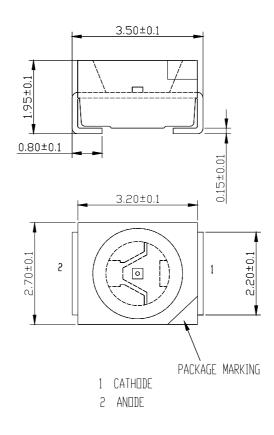
FIG.6 SPATIAL DISTRIBUTION.

Cree, Inc. 4600 Silicon Drive Durham, NC 27703 USA Tel: +1.919.313.5778 Fax: +1.919.313.5778 www.cree.com/ledlamps



## **Mechanical Dimensions**

All dimensions are in mm.



#### Notes

#### **RoHS** Compliance

The levels of environmentally sensitive, persistent biologically toxic (PBT), persistent organic pollutants (POP), or otherwise restricted materials in this product are below the maximum concentration values (also referred to as the threshold limits) permitted for such substances, or are used in an exempted application, in accordance with EU Directive 2002/95/EC on the restriction of the use of certain hazardous substances in electrical and electronic equipment (RoHS), as amended through April 21, 2006.

#### Vision Advisory Claim

Users should be cautioned not to stare at the light of this LED product. The bright light can damage the eye.

Copyright © 2007 Cree, Inc. All rights reserved. The information in this document is subject to change without notice. Cree and the Cree logo are registered trademarks of Cree, Inc.

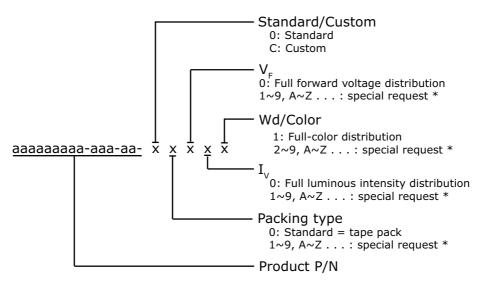
Cree, Inc. 4600 Silicon Drive Durham, NC 27703 USA Tel: +1.919.313.5778 www.cree.com/ledlamps



## **Kit Number System**

Cree LED lamps are tested and sorted into performance bins. A bin is specified by ranges of color, forward voltage, and brightness. Sorted LEDs are packaged for shipping in various convenient options. Please refer to the "Cree LED Lamp Packaging Standard" document for more information about shipping and packaging options.

Cree LEDs are sold by order codes in combinations of bins called kits. Order codes are configured in the following manner:



\* Contact your Cree sales representative for ordering information.

## Standard Available Kits\*

Kit Number	Description
LM1-PBG1-01-N1-00001	SMD 120 Bluish Green 505nm, FULL RANK, Tape & Reel

\* Please contact your Cree representative about the availability of non-standard kits.

Copyright © 2007 Cree, Inc. All rights reserved. The information in this document is subject to change without notice. Cree and the Cree logo are registered trademarks of Cree, Inc.

Cree, Inc. 4600 Silicon Drive Durham, NC 27703 USA Tel: +1.919.313.5778 Fax: +1.919.313.5778 www.cree.com/ledlamps