

Cree® SMD LED Model # LM1-NRR1-01-N1 Data Sheet

120-degree, 3.2 x 2.8-mm, SMT LED in full color with water-transparent lens

Applications

- Indoor and Outdoor Displays
- Backlighting
- Coupling into Light Guides
- RGB Full-Color Displays

Absolute Maximum Ratings $(T_A = 25^{\circ}C)$

		Ab			
Items	Symbol	R	G	В	Unit
Forward Current Note 1	$I_{_{\rm F}}$	50	25	25	mA
Peak Forward Current Note 2	I _{FP}	200	100	100	mA
Reverse Voltage	V_R	5	5	5	V
Power Dissipation	P _D	125	100	100	mW
Operation Temperature	T_{opr}		°C		
Storage Temperature	T_{stg}		°C		
Junction Temperature	T ₃	110	110	110	°C
Junction/ambient 1 chip on Note 3	R _{THJA}	450	400	450	°C/W
Junction/ambient 3 chips on Note 3	R _{THJA}	650	580	680	°C/W
Junction/solder point 1 chip on	R _{THJS}	300	280	300	°C/W
Junction/solder point 3 chips on	R _{THJS}	450	430	480	°C/W

Notes:

- 1. Single-color light.
- 2. Pulse width ≤ 0.1 msec, duty $\leq 1/10$.
- 3. Rth test condition: mounted on PC Board FR 4 (pad size >=16mm²)

Typical Electrical & Optical Characteristics ($T_A = 25$ °C)

Characteristics	Condition	Symbol	Values			Unit
Characteristics			R	G	В	Offic
Wavelength at peak emission	$I_F = 20 \text{ mA}$	λ_{PEAK}	620	520	465	nm
Dominant Wavelength	$I_F = 20 \text{ mA}$	$\lambda_{\scriptscriptstyle DOM}$	610~620	520~540	460~480	nm
Spectral bandwidth at 50% $I_{\text{\tiny REL}}$ max	$I_F = 20 \text{ mA}$	λ	24	38	28	nm
Viewing Angle at 50% $\rm I_{v}$	$I_F = 20 \text{ mA}$	2θ1/2	120	120	120	°C
Forward Voltage	I _F = 20 mA	$V_{F(avg)}$	2.0	3.4	3.4	V
		$V_{F(max)}$	2.5	4.0	4.0	V
Luminous Intensity	I _F = 20 mA	I _{V(min)}	112	180	45	mcd
		$I_{V(avg)}$	180	250	70	mcd
Reverse Current (max)	$V_R = 5 V$	I_R	10	10	10	μΑ

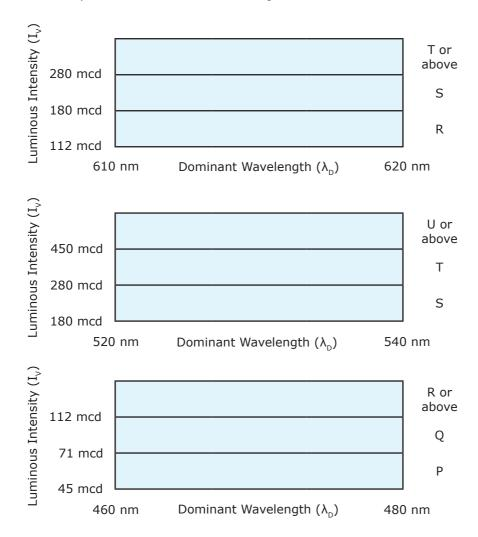


Standard Bins for LM1-NRR1-01-N1 ($I_F = 20 \text{ mA}$)

Lamps are sorted to luminous intensity (I_v) and dominant wavelength (λ_n) bins shown.

Orders for LM1-NRR1-01-N1 may be filled with any or all bins contained as below.

All luminous intensity (I_v) and dominant wavelength (λ_p) values shown and specified are at $I_F = 20$ mA.

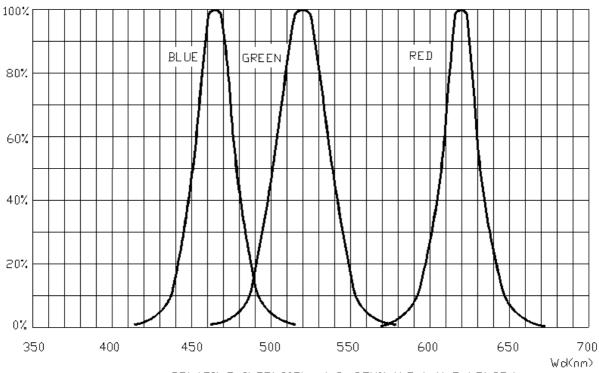


Important Notes:

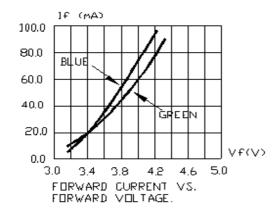
- 1. All ranks will be included per delivery; rank ratio will be based on the dice distribution.
- 2. Tolerance of measurement of luminous intensity is $\pm 10\%$.
- 3. Tolerance of measurement of dominant wavelength is ± 1 nm.
- 4. Tolerance of measurement of V_F is ± 0.05 V.
- Packaging methods are available for selection; please refer to the "Cree LED Lamp Packaging Standard" document.
- 6. Please refer to the "Cree LED Lamp Reliability Test Standards" document for reliability test conditions.
- 7. Please refer to the "Cree LED Lamp Soldering & Handling" document for information about how to use this LED product safely.

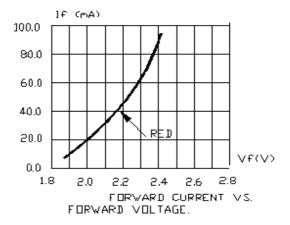


Graphs



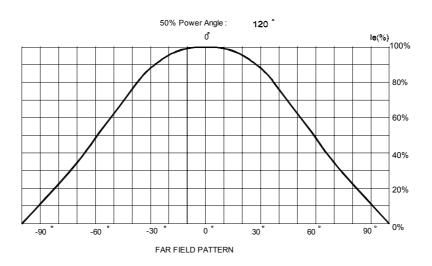
RELATIVE INTENSITY VS. DOMINANT WAVE LENGTH

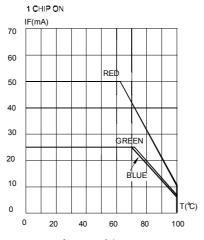




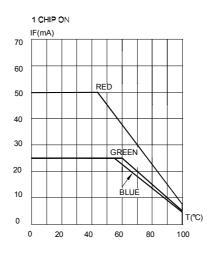


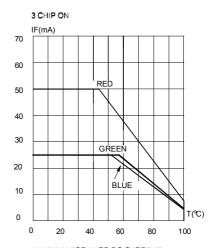
Graphs



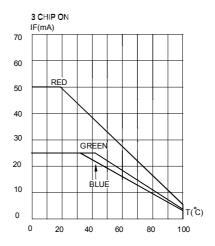


MAXIMUM FÖRWARD DC CURRENT VS, SOLDER POINT TEMPERATURE.



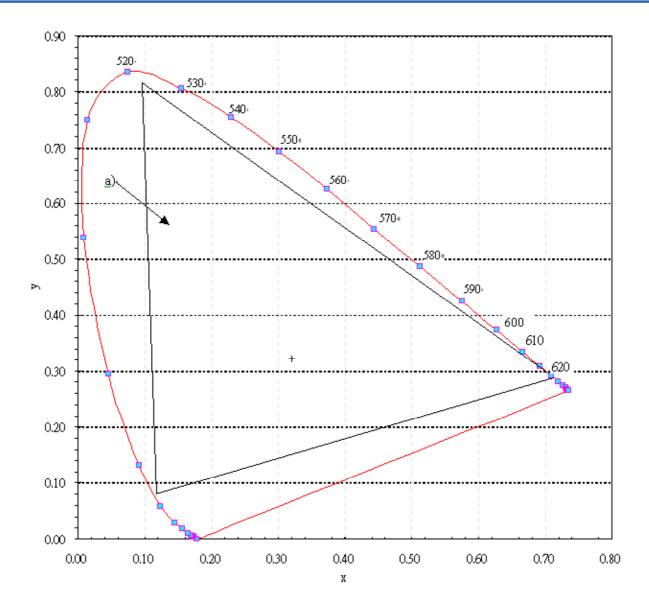


MAXIMUM FORWARD DC CURRENT VS, SOLDER POINT TEMPERATURE.





Graphs

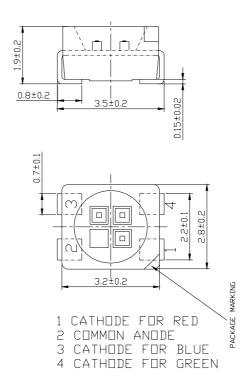


The color coordinates of the mixed light can be expected within the area of the color triangle marked "a)". The achromatic point (x=0.33,y=0.33) is marked "+".



Mechanical Dimensions

All dimensions are in mm.



Notes

RoHS Compliance

The levels of environmentally sensitive, persistent biologically toxic (PBT), persistent organic pollutants (POP), or otherwise restricted materials in this product are below the maximum concentration values (also referred to as the threshold limits) permitted for such substances, or are used in an exempted application, in accordance with EU Directive 2002/95/EC on the restriction of the use of certain hazardous substances in electrical and electronic equipment (RoHS), as amended through April 21, 2006.

Vision Advisory Claim

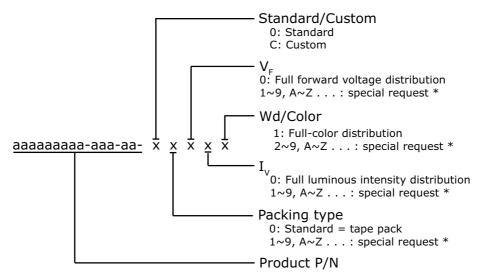
Users should be cautioned not to stare at the light of this LED product. The bright light can damage the eye.



Kit Number System

Cree LED lamps are tested and sorted into performance bins. A bin is specified by ranges of color, forward voltage, and brightness. Sorted LEDs are packaged for shipping in various convenient options. Please refer to the "Cree LED Lamp Packaging Standard" document for more information about shipping and packaging options.

Cree LEDs are sold by order codes in combinations of bins called kits. Order codes are configured in the following manner:



^{*} Contact your Cree sales representative for ordering information.

Standard Available Kits*

Kit Number	Description			
Contact Cree Sales	SMD 120 Full Color, Tape & Reel			

^{*} Please contact your Cree representative about the availability of non-standard kits.