Vishay Sfernice



Adjustable Carbon Attenuators



FEATURES

 Model M2001H is for matching the characteristic impedance of coaxial antenna cables and is suitable for antenna amplifiers of up to 900MHz.

MECHANICAL SPECIFICATIONS

Casing: Plastic material, dust protected. **Shielded Basket/Pins:** Electroplated SN, 5μ.

Mounting: Fish-plates.

Adjustment: Insulated plastic shaft with screwdriver slot and

.079 inch [2mm] hexagon.

Terminals: Silver plated lugs, tinned pins.

Nominal angle of rotation: 3 (+ 3.0 - 0.5) revolutions.

6 revolutions on request.

Operating torque: .56 to 1.96 oz. in.

End stop torque: 4.97 oz. in. (7 Ncm). Fixed stop at 3 revolutions. 6 revolutions, clutch mechanism, no end stop.

Weight: .13 to .14 oz.

MATERIAL SPECIFICATIONS

Cover: Makrolon 94V2. Shaft: Durethan 94V0. Case: Hostaform 94HB.

STANDARD ELE	CTRICAL SPECIFICATIONS
Resistive Element	Carbon on laminated paper
Wiper Contact	Metal
Impedance	75 ohms, 50 ohms (60 ohms on request)
Power Rating	.25 watt
Nominal Attenuation and Tolerance	20dB (+ 5 - 2dB), 10dB (+ 2 - 2dB), 6dB on request
Adjustable Minimum Attenuation	≤ 0.5dB
Variation in Attenuation Due to Frequency	
up to 300MHz	≤ 0.25dB
over 300 to 900MHZ	≤ 1dB
Reflexion Attenuation	.5 to 20dB attenuation
up to 300MHz	≥ 20dB
up to 900MHz	≥ 15dB
Temperature Limits	- 25°C to + 70°C

NOTE: Typical curves for transmission and return loss available.

DIMENSIONAL CONFIGURATIONS [Numbers in brackets indicate millimeters] M2001HP1 Side View **End View (All Versions)** .354 .984 [9.0] [25.0] .157 [4.0] .031 x .01 .138 [0.8 x 0.25] [3.5] [7.6] .047 [1.2] .20 [5.0] .157 – .138 [3.5] [4.0] [10.5] .748 [19.0] **Top View Electrical Circuit** .787 [20.0] [11.0] at Base Slotted ∐ R2 **Plastic** Ø .236 Flexible Shaft [6.0] .098 Leads [2.5]

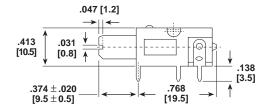


Vishay Sfernice

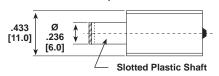
DIMENSIONAL CONFIGURATIONS [Numbers in brackets indicate millimeters]

M2001HP2

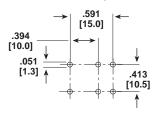
Side View



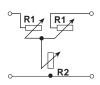
Top View



PCB Footprint

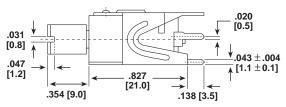


Electrical Circuit

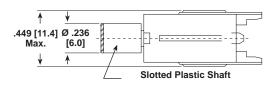


M2001HS2

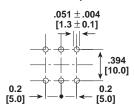
Side View



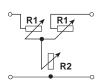
Top View



PCB Footprint

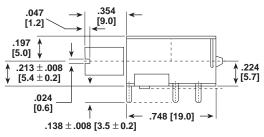


Electrical Circuit

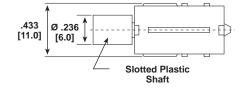


M2001HP3

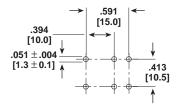
Side View



Top View



PCB Footprint



Electrical Circuit



Model M2001H

Vishay Sfernice



PACKAGING

M2001HP1, M2001HS2: 250 pieces in bulk. **M2001HP2, M2001HP3:** 100 pieces in plastic insert.

