

Approved by:
Checked by:
Issued by:

# **SPECIFICATION**

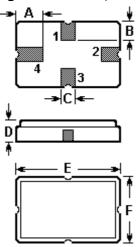
PRODUCT: SAW RESONATOR

MODEL: HR447.725 QCC4A

HOPE MICROELECTRONICS CO., LIMITED

The HR447.725 is a true one-port, surface-acoustic-wave (**SAW**) resonator in a surface-mount ceramic **QCC4A** case. It provides reliable, fundamental-mode, quartz frequency stabilization i.e. in transmitters or local oscillators operating at **447.725** MHz.

#### 1.Package Dimension (QCC4A)



Pin	Configuration		
1	Input / Output		
3	Output / Input		
2/4	Case Ground		

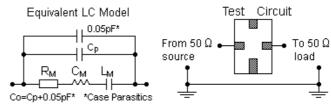
Sign	Data (unit: mm)	Sign	Data (unit: mm)
Α	1.2	D	1.4
В	0.8	Е	5.0
С	0.5	F	3.5

#### 2.Marking

#### HR447.725

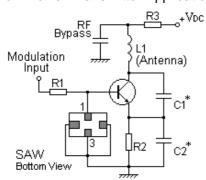
Laser Marking

## 3. Equivalent LC Model and Test Circuit

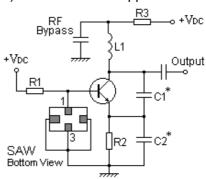


## **4.Typical Application Circuits**

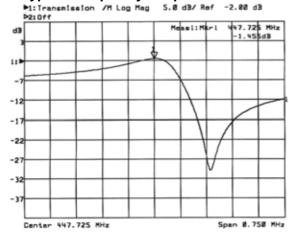
#### 1) Low-Power Transmitter Application



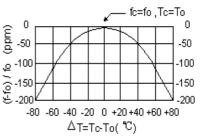
#### 2) Local Oscillator Application



#### 5. Typical Frequency Response



## **6.Temperature Characteristics**



The curve shown above accounts for resonator contribution only and does not include oscillator temperature characteristics.

#### 7.Performance

#### 7-1.Maximum Ratings

Rating	Value	Unit	
CW RF Power Dissipation	Р	0	dBm
DC Voltage Between Terminals	$V_{DC}$	± 30	V
Storage Temperature Range	$T_{ m stg}$	-40 to +85	
Operating Temperature Range	$T_{A}$	-10 to +60	

#### 7-2. Electronic Characteristics

	Characteristic	Sym	Minimum	Typical	Maximum	Unit
Center Frequency (+25 )	Absolute Frequency	f <sub>C</sub>	447.650		447.800	MHz
	Tolerance from 447.725 MHz	$\Delta f_{C}$		± 75		kHz
Insertion Loss		IL		1.6	2.2	dB
Quality Factor	Unloaded Q	Q <sub>U</sub>		11,100		
	50 Ω Loaded Q	Q <sub>L</sub>		1,850		
	Turnover Temperature	T <sub>0</sub>	25		55	
Temperature Stability	Turnover Frequency	f <sub>0</sub>		f <sub>C</sub>		kHz
	Frequency Temperature Coefficient	FTC		0.032		ppm/ <sup>2</sup>
Frequency Aging	Absolute Value during the First Year	f <sub>A</sub>		10		ppm/yr
DC Insulation Resis	tance Between Any Two Terminals		1.0			MΩ
RF Equivalent RLC Model	Motional Resistance	$R_{M}$		20	29	Ω
	Motional Inductance	L <sub>M</sub>		78.9554		μН
	Motional Capacitance	См		1.60205		fF
	Shunt Static Capacitance	C <sub>0</sub>	1.60	1.90	2.20	pF

(i) CAUTION: Electrostatic Sensitive Device. Observe precautions for handling!

#### C 2003. All Rights Reserved.

- 1. The center frequency, f<sub>C</sub>, is measured at the minimum IL point with the resonator in the 50 test system.
- 2. Unless noted otherwise, case temperature  $T_C = +25^{\circ}C \pm 2^{\circ}C$ .
- Frequency aging is the change in f<sub>C</sub> with time and is specified at +65°C or less. Aging may exceed the specification for prolonged temperatures above +65°C. Typically, aging is greatest the first year after manufacture, decreasing in subsequent years.
- 4. Turnover temperature,  $\bar{T_0}$ , is the temperature of maximum (or turnover) frequency,  $f_0$ . The nominal frequency at any case temperature,  $T_C$ , may be calculated from:  $f = f_0 [1 FTC (T_0 T_C)^2]$ .
- 5. This equivalent RLC model approximates resonator performance near the resonant frequency and is provided for reference only. The capacitance C<sub>0</sub> is the measured static (nonmotional) capacitance between the two terminals. The measurement includes case parasitic capacitance.
- Derived mathematically from one or more of the following directly measured parameters: f<sub>C</sub>, IL, 3 dB bandwidth, f<sub>C</sub> versus T<sub>C</sub>, and C<sub>0</sub>.
- The specifications of this device are based on the test circuit shown above and subject to change or obsolescence without notice.
- 8. Typically, equipment utilizing this device requires emissions testing and government approval, which is the responsibility of the equipment manufacturer.
- Our liability is only assumed for the Surface Acoustic Wave (SAW) component(s) per se, not for applications, processes and circuits implemented within components or assemblies.
- 10. For questions on technology, prices and delivery, please contact our sales offices or e-mail sales@hoperf.com.