

RGB2YCrCb & YCrCb2RGB

Color Space Converters

February 1997, ver. 1

Data Sheet

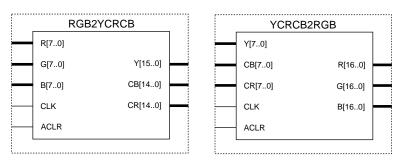
Features

- RGB2YCrCb and YCrCb2RGB MegaCore functions converting digital video colors to television broadcast signal colors and vice versa
- Optimized for the FLEX[®] 10K and FLEX 8000 device architectures
- 24-bit RGB2YCrCb and YCrCb2RGB color space conversion
- High-speed operation (100 MHz)
- Supported by MAX+PLUS[®] II software
- Full precision outputs: rounding and saturation can be performed with the round and saturate reference designs
- Useful for a variety of applications, including image filtering, machine vision, and digital video

General Description

The RGB2YCrCb and YCrCb2RGB color space converter functions are useful for a number of image processing and filtering operations. The RGB2YCrCb function converts red-green-blue (RGB) color space to the YCrCb (intensity-color red-color blue) color space; the YCrCb2RGB function performs the inverse operation. Figure 1 shows the symbols for the RBG2YCrCb and YCrCb2RGB functions.

Figure 1. RGB2YCrCb & YCrCb2RGB Symbols



Function Prototypes

The Altera Hardware Description Language (AHDL) Function Prototype of the RGB2YCrCb function is shown below:

The AHDL Function Prototype of the ${\tt YCrCb2RGB}$ function is shown below:

```
FUNCTION YCrCb2RGB (y[7..0], cb[7..0], cr[7..0], clk, aclr)
RETURNS (r[16..0], g[16..0], b[16..0]);
```

Ports

Table 1 describes the input and output ports for the RGB2YCrCb function.

Name	Туре	Numbering Representation Note (1)	Description
r[70]	Input	Unsigned 8.0	Red data
g[70]	Input	Unsigned 8.0	Green data
b[70]	Input	Unsigned 8.0	Blue data
clk	Input	-	Clock
aclr	Input	-	Asynchronous clear
y[150]	Output	Unsigned 8.8	Intensity data
cb[140]	Output	Unsigned 8.7	Color blue data
cr[140]	Output	Unsigned 8.7	Color red data

Note:

(1) The notation *x*.*y* represents *x* bits to the left of the radix point, and *y* bits to the right.

Table 2 describes the input and output ports for the YCrCb2RGB function.

Table 2. YCrCb2RGB Ports				
Name	Туре	Numbering Representation Note (1)	Description	
y[70]	Input	Unsigned 8.0	Intensity data	
cb[70]	Input	Unsigned 8.0	Color blue data	
cr[70]	Input	Unsigned 8.0	Color red data	
clk	Input	-	Clock	
aclr	Input	-	Asynchronous clear	
r[160]	Output	Signed 10.7	Red data	
g[160]	Output	Signed 10.7	Green data	
b[160]	Output	Signed 10.7	Blue data	

Note:

(1) Signed refers to two's compliment signed. The notation *x.y* represents *x* bits to the left of the radix point, and *y* bits to the right. The RGB values may be negative if the YCrCb values deviate outside the nominal range. For more control over the values, rounding and saturation functions are available.

The RGB2YCrCb function uses the following equations when converting gamma-corrected RGB data to YCrCb data:

 $\begin{array}{l} Y' &= 0.257 R' + 0.504 G' + 0.098 B' + 16 \\ Cr &= 0.439 R' - 0.368 G' - 0.071 B' + 128 \\ Cb &= -0.148 R' - 0.291 G' + 0.439 B' + 128 \end{array}$

The YCrCb2RGB function uses the following equations when converting YCrCb data to RGB data:

 $\begin{array}{l} R' = 1.164(Y'-16) + 1.596(Cr-128) \\ G' = 1.164(Y'-16) - 0.813(Cr-128) - 0.392(Cb-128) \\ B' = 1.164(Y'-16) + 2.017(Cb-128) \end{array}$

Refer to *Video Demystified* for more information on these equations (see "References" for details).

Because the inputs are multiplied by constant values, the look-up table (LUT) architecture of the FLEX 10K and FLEX 8000 devices is ideal for efficiently performing the conversion equations.

Functional Description

Some of the coefficients are smaller in magnitude, and therefore the multiplier only has to be as large as the equivalent number of binary digits in the coefficient. For example in the Y' equation, when multiplying the 8-bit input (b[7..0]) by 0.098_{10} (or 0.00011001_2), only a 5 × 8-bit multiplier is required instead of an 8 × 8 bit-multiplier.

The y output of the RGB2YCrCb function is an unsigned 16-bit binary number with 8 bits to the left of the radix point and 8 bits to the right. To convert the y output to an 8-bit binary number, the value must be rounded.

For more information on data word rounding, refer to *Functional Specification 5 (round Data Word Rounder).*

Figure 2 shows the block diagram of the Y' component of the RGB2YCrCb function. The Cr and Cb components of the conversion are calculated in a similar manner.

Figure 2. RGB2YCrCb Converter Block Diagram

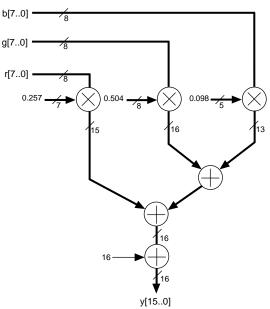
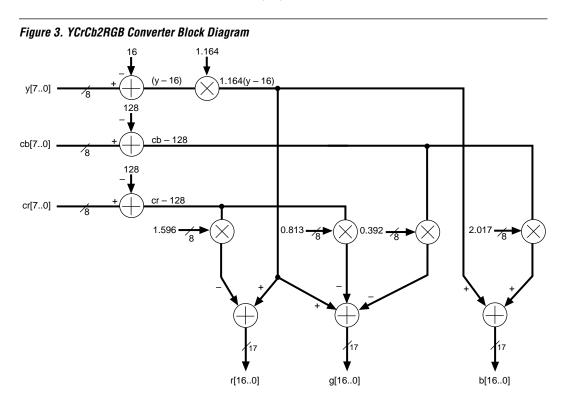


Figure 3 shows the block diagram for the YCrCb2RGB function. The *r*, *g*, and *b* outputs of the YCrCb2RGB function are 17-bit two's compliment signed numbers with 10 bits to the left of the radix point and 7 bits to the right. To convert the *r*, *g*, and *b* outputs to 8-bit signed numbers, the data words should be saturated and rounded.



For more information on rounding, refer to *Functional Specification 5* (*round Data Word Rounder*); for more information on saturation, refer to *Functional Specification 6* (*saturate Data Word Saturator*).

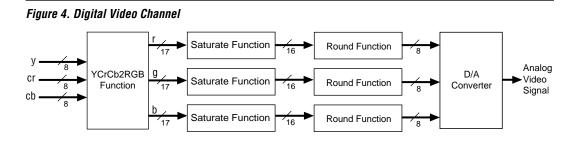


Digital Video System Application

Figure 4 is a simplified illustration of an 8-bit color channel in a digital video system. In this example, color space conversion is performed using the YCrCb2RGB function. Depending on the input values to the YCrCb2RGB function, the multiplication used in the color conversion may result in 17-bit data words that roll over. To avoid data word roll over, the 17-bit digital video signals are fed to the saturate function, where they are saturated to 16-bit words. The signals are then fed to the round function, where they are rounded to 8-bit words. At this point, the data words are ready for conversion to an analog video signal.



For more information on data word roll over and saturating, refer to *Functional Specification 6 (saturate Data Word Saturator)*; for more information on rounding, refer to *Functional Specification 5 (round Data Word Rounder)*.



References	Jack, Keith. <i>Video Demystified, A Handbook for the Digital</i> <i>Engineer</i> . Second Edition. Solana Beach: Hightext Publications, 1996.		
	This book discusses fundamental computer-video applications, including color space conversion considerations such as equations, data word saturation, and data word rounding.		
	ISBN: 1-878707-23-X (paperback edition), Library of Congress catalog card number: 96-076446.		



2610 Orchard Parkway San Jose, CA 95134-2020 (408) 894-7000 http://www.altera.com Applications Hotline: (800) 800-EPLD Customer Marketing: (408) 894-7104 Literature Services: (888) 3-ALTERA lit_req@altera.com

Altera, FLEX, FLEX 10K, FLEX 8000, MAX, MAX+PLUS, and MAX+PLUS II are trademarks and/or service marks of Altera Corporation in the United States and other countries. Altera acknowledges the trademarks of other organizations for their respective products or services mentioned in this document. Altera products are protected under numerous U.S. and foreign patents and pending applications, maskwork rights, and copyrights. Altera warrants performance of its semiconductor products to current specifications in accordance with Altera's standard warranty, but reserves the right to make changes to any products and services at any

time without notice. Altera assumes no responsibility or liability arising out of the application or use of any information, product, or service described herein except as expressly agreed to in writing by Altera Corporation. Altera customers are advised to obtain the latest version of device specifications before relying on any published information and before placing orders for products or services.



Copyright © 1997 Altera Corporation. All rights reserved.

Altera Corporation

