Technical Data Sheet

Reverse Package Chip LED

Features

- Package in 8mm tape on 7" diameter reel.
- Compatible with automatic placement equipment.
- Compatible with infrared and vapor phase reflow
- solder process.
- Mono-color type.
- Pb-free.

Descriptions

- The 24-21 SMD Taping is much smaller than lead frame type components, thus enable smaller board size, higher packing density, reduced storage space and finally smaller equipment to be obtained.
- Besides, lightweight makes them ideal for miniature applications. etc.

Applications

- Automotive: backlighting in dashboard and switch.
- Telecommunication: indicator and backlighting in telephone and fax.
- Flat backlight for LCD, switch and symbol.
- General use.
- Indoor signboard use.

Device Selection Guide

	(
Part No.	Material	Emitted Color	Lens Color
24-21/GHC-YR2T1/2A	InGaN	Brilliant Green	Water Clear

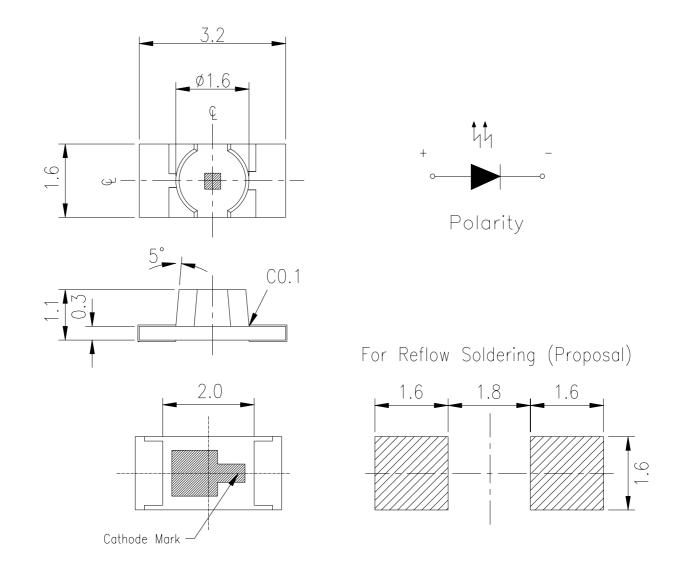
24-21/GHC-YR2T1/2A

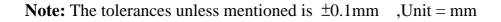




24-21/GHC-YR2T1/2A

Package Outline Dimensions





Everlight Electronics Co., Ltd. Device No. : DSE-241-G02 http://www.everlight.com Prepared date: 08-08-2004 Rev.1.0 Page: 2 of 10 Prepared by: Jeff Tsai EVERLIGHT ELECTRONICS CO.,LTD.

24-21/GHC-YR2T1/2A

Absolute Maximum Ratings (Ta=25°C)

EVERLIGHT

Parameter	Symbol	Rating	Unit
Reverse Voltage	Vr	5	V
Forward Current	IF	25	mA
Operating Temperature	Topr	-40 ~ +85	°C
Storage Temperature	Tstg	-40 ~ +90	°C
Soldering Temperature	Tsol	260 (for 5 seconds)	°C
Electrostatic Discharge	ESD	150	V
Power Dissipation	Pd	110	mW
Peak Forward Current (Duty 1/10 @1KHz)	IFP	100	mA

Electro-Optical Characteristics (Ta=25°C)

Parameter	Symbol	Min.	Тур.	Max.	Unit	Condition	
Luminous Intensity	Iv	140.0		360.0	mcd		
Peak Wavelength	λp		518		nm		
Dominant Wavelength	λd	520.0		535.0	nm	I- 20 A	
Spectrum Radiation Bandwidth	$ riangle \lambda$		25		nm	IF=20mA	
Viewing Angle	$2 \theta 1/2$		130		deg		
Forward Voltage	$V_{\rm F}$		3.5	4.0	V		
Reverse Current	Ir			50	μA	V _R =5V	

Notes:

1.Tolerance of Luminous Intensity ±10%

2.Tolerance of Dominant Wavelength ±1nm

EVERLIGHT ELECTRONICS CO.,LTD.

24-21/GHC-YR2T1/2A

Bin Rang Of Dom. Wavelength

EVERLIGHT

Group	Bin	Min	Max	Unit	Condition
	Х	520.0	525.0		
Y	Y	525.0	530.0	nm	IF=20mA
	Z	530.0	535.0		

Bin Rang Of Luminous Intensity

Bin	Min	Max	Unit	Condition	
R2	140.0	180.0			
S1	180.0	225.0		IF=20mA	
S2	225.0	285.0	mcd		
T1	285.0	360.0			

Notes:

1.Tolerance of Luminous Intensity ±10%

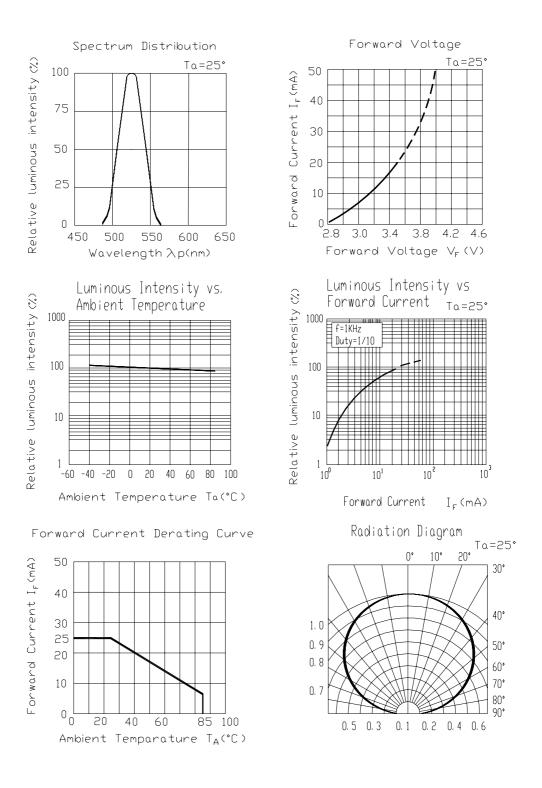
2.Tolerance of Dominant Wavelength ±1nm

EVERLIGHT ELECTRONICS CO., LTD.

24-21/GHC-YR2T1/2A

Typical Electro-Optical Characteristics Curves

ÆRLIGHT



Everlight Electronics Co., Ltd. Device No. : DSE-241-G02 http://www.everlight.com Prepared date: 08-08-2004 Rev.1.0 Page: 5 of 10 Prepared by: Jeff Tsai

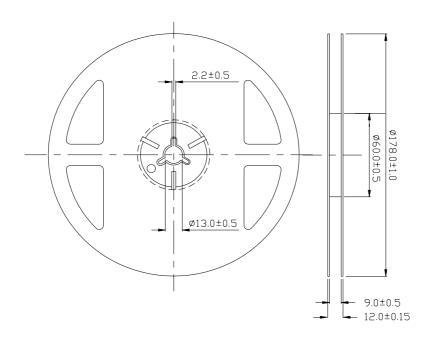
24-21/GHC-YR2T1/2A

Label explanation

- **CAT: Luminous Intensity Rank**
- HUE: Dom. Wavelength Rank
- **REF: Forward Voltage Rank**



Reel Dimensions

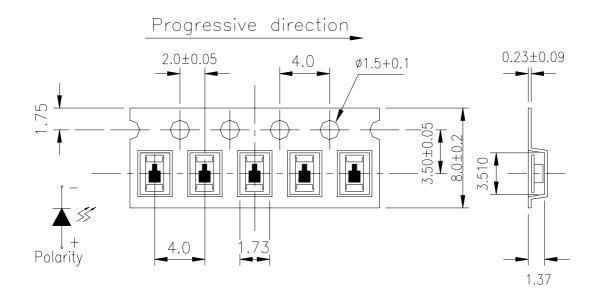


Note: The tolerances unless mentioned is ± 0.1 mm, Unit = mm

Everlight Electronics Co., Ltd. Device No. : DSE-241-G02 http://www.everlight.com Prepared date: 08-08-2004 Rev.1.0 Page: 6 of 10 Prepared by: Jeff Tsai

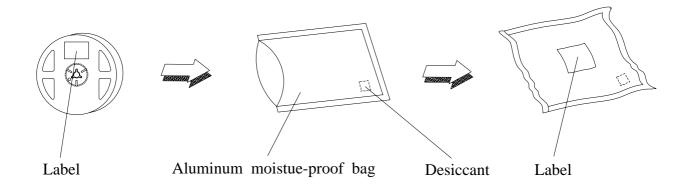
24-21/GHC-YR2T1/2A

Carrier Tape Dimensions: Loaded quantity 2000 PCS per reel



Note: The tolerances unless mentioned is ± 0.1 mm ,Unit = mm

Moisture Resistant Packaging



http://www.everlight.com Prepared date: 08-08-2004

24-21/GHC-YR2T1/2A

Reliability Test Items And Conditions

The reliability of products shall be satisfied with items listed below.

Confidence level : 90%

LTPD: 10%

No.	Items	Test Condition Test Hours/Cyc		Sample Size	Ac/Re
1	Reflow Soldering	Temp. : 260°C±5°C Min. 5sec.	6 Min.	22 PCS.	0/1
2	Temperature Cycle	$\begin{array}{c c} H:+100^{\circ}C & 15min \\ & 5 min \\ L:-40^{\circ}C & 15min \end{array} & 300 \ Cycles \end{array}$		22 PCS.	0/1
3	Thermal Shock	H: +100°C 5min $\int 10 \sec$ L: -10°C 5min	300 Cycles	22 PCS.	0/1
4	High Temperature Storage	Temp. : 100°C	1000 Hrs.	22 PCS.	0/1
5	Low Temperature Storage	Temp. : -40°℃	1000 Hrs.	22 PCS.	0/1
6	DC Operating Life	IF = 20 mA	1000 Hrs.	22 PCS.	0/1
7	High Temperature / High Humidity	85℃/ 85%RH	1000 Hrs.	22 PCS.	0/1

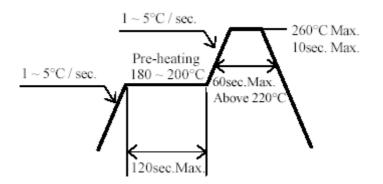
24-21/GHC-YR2T1/2A

Precautions For Use

1. Over-current-proof

Customer must apply resistors for protection, otherwise slight voltage shift will cause big current change (Burn out will happen).

- 2. Storage
 - 2.1 Do not open moisture proof bag before the products are ready to use.
- 2.2 Before opening the package, the LEDs should be kept at 30° C or less and 90% RH or less.
- 2.3 The LEDs should be used within a year.
- 2.4 After opening the package, the LEDs should be kept at 30° C or less and 70%RH or less.
- 2.5 The LEDs should be used within 168 hours (7 days) after opening the package.
- 2.6 If the moisture absorbent material (silica gel) has faded away or the LEDs have exceeded the storage time, baking treatment should be performed using the following conditions.
 Baking treatment : 60±5°C for 24 hours.
- 3. Soldering Condition
- 3.1 Pb-free solder temperature profile



- 3.2 Reflow soldering should not be done more than two times.
- 3.3 When soldering, do not put stress on the LEDs during heating.
- 3.4 After soldering, do not warp the circuit board.

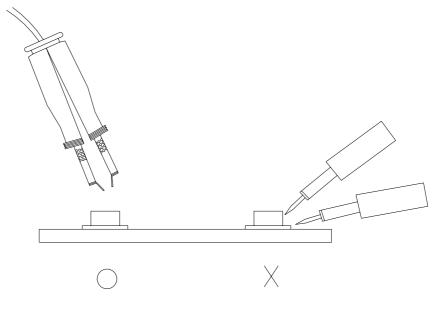
4. Soldering Iron

Each terminal is to go to the tip of soldering iron temperature less than 280° C for 3 seconds within once in less than the soldering iron capacity 25W. Leave two seconds and more intervals, and do soldering of each terminal. Be careful because the damage of the product is often started at the time of the hand solder.

24-21/GHC-YR2T1/2A

5.Repairing

Repair should not be done after the LEDs have been soldered. When repairing is unavoidable, a double-head soldering iron should be used (as below figure). It should be confirmed beforehand whether the characteristics of the LEDs will or will not be damaged by repairing.



EVERLIGHT ELECTRONICS CO., LTD. Office: No 25, Lane 76, Sec 3, Chung Yang Rd, Tucheng, Taipei 236, Taiwan, R.O.C *Tel:* 886-2-2267-2000, 2267-9936 *Fax:* 886-2267-6244, 2267-6189, 2267-6306 *http://www.everlight.com*

Everlight Electronics Co., Ltd. Device No. : DSE-241-G02 http://www.everlight.com Prepared date: 08-08-2004 Rev.1.0 Page: 10 of 10 Prepared by: Jeff Tsai