EXA40 Series Single output

DC-DC CONVERTERS 40 W High Efficiency DC-DC Converters

- High efficiency topology, 91% typical at 5 V
- Approved to EN60950, UL1950, CSA C22.2 No. 950
- Operating ambient temperature of -40 °C to +70 °C (natural convection)
- Complies with ETS 300 019-1-3/2-3
- Complies with ETS 300 132-2 input voltage and current requirements
- Fully compliant with ETS 300 386-1
- RoHS Compliant

The EXA40 Series, comprising 8 different models is targeted specifically at the telecommunications, industrial electronics, mobile Telecommunications and distributed power markets. The series offers two wide input voltage ranges of 18 Vdc to 36 Vdc and 36 Vdc to 75 Vdc. Typical efficiencies are 91% for the 5 V output, 88% for the 3.3 V. 86% for the 2.75 V and 84% for the 1.8 V. The series has been designed primarily for Telecommunications applications and complies with ETS 300 386-1 immunity and emission standards for high priority of service class. In addition the series complies with ETS 300 019-1-3 environmental standards (all classes) including shock, vibration, humidity and thermal performance. A high level of reliability has been designed into all models through the extensive use of conservative derating criteria. Remote enable and overtemperature shutdown are included as standard while true latching OVP is available as an option.

All specifications are typical at nominal input, full load at 25 °C unless otherwise stated

OUTPUT SPECIFICATIONS

OUTPUT SPECIFICATIC	ONS	
Voltage adjustability (See Note 10)	2.75 V, 3.3 V, 5 V 1.8 V output	/ ±10% min. +12/-17% min.
Voltage accuracy		±1.0%
Line regulation	Low line to high line +0.059	
Load regulation	Full load to no lo	bad +0.20%
Minimum load		0%
Ripple and noise 20 MHz bandwidth		100 mV pk-pk max. 20 mV rms max.
Temperature coefficient		±0.01%/°C
Transient response Peak dev. settling time	50% to 75% an to 1.0%, no exte	
Short circuit protection (See Note 5)		Continuous automatic recovery
INPUT SPECIFICATION	S	
Input voltage range	24 Vin nominal 48 Vin nominal	18-36 Vdc 36-75 Vdc
Input current	No load Remote OFF	100 mA max. 4 mA max.
UVLO turn ON voltage UVLO turn OFF voltage	All inputs (See N All inputs (See N	
Start-up time	Nominal line	50 ms
Active high remote ON/C Logic compatibility ON OFF	OFF Open circuit vol	Open Collector ref. to -input tage 4.5 Vdc <1.0 Vdc
INPUT SPECIFICATION	S	
ETS 300 386-1 table 5 Conducted emissions (See Design Note 102)	EN55022, intern two 4 μF film ca	

EN55022, external filter

Level B





SPECIFICATIONS

EMC CHARACTERISTICS (Cont.)

Radiated emissions ESD air ESD contact Surge (500 V) Fast transients Radiated immunity Conducted immunity	EN55022 (See D EN61000-4-2, le EN61000-4-2, le EN61000-4-5, le EN61000-4-4, le EN61000-4-3, le EN61000-4-6, le	evel 3 evel 4 evel 3, 4 evel 3, 4 evel 3, 4	Level B

Efficiency		See table
Basic insulation	Input/output	1500 Vdc
Input fuse 24 V Input fuse 48 V	(See Note 8)	3.5 A slow blow 2.0 A slow blow
Switching frequency	Fixed	300 kHz
Approvals and standards (See Notes 7, 8, 9)		EN60950 UL1950 CSA C22.2 No. 950
Weight		25 g (0.88 oz)
MTBF (See Design Note 102)	MIL-HDBK-217	250,000 hours

ENVIRONMENTAL SPECIFICATIONS

Thermal performance	Operating ambient temperature Non-operating	-40 °C to +70 °C, See curves -55 °C to +105 °C
Over temperature shutdown	Loss of Function Self-Recovery (LFS)	75 °C to +85 °C
ETS 300 019-2-3		Classes T3.1 to T3.5
Air temperature	Low: IEC 68-2-1 High: IEC 68-2-2 Change: IEC 68-2-1	-40 °C +70 °C -40 °C to +70 °C
Relative humidity	IEC 68-2-56 IEC 68-2-30	10% to 100% RH Condensation
Vibration, Class 3M5	IEC68-2-6 MIL-STD-202F	2-9 Hz, 3 mm disp. 9-200 Hz 1 g Method 204 cond. A
Shock, Class 3M5	IEC-68-2-29 MIL-STD-202F M	lethod 213B cond. A

EXA40 Series



DC-DC CONVERTERS 40

40 W High Efficiency DC-DC Converters

For the most current data and application support visit www.artesyn.com/powergroup/products.htm

INPUT VOLTAGE	OUTPUT VOLTAGE ⁽²⁾	NOMINAL OUTPUT VOLTAGE	OUTPUT CURRENT (MAX.)	TYPICAL EFFICIENCY	MODEL NUMBER ^(1,3,11,12)
18-36 Vdc	1.5-2.0 V	1.8 V	8.0 A	84%	EXA40-24S1V8J
18-36 Vdc	2.5-3.0 V	2.75 V	8.0 A	87%	EXA40-24S2V75J
18-36 Vdc	3.0-3.6 V	3.3 V	8.0 A	88%	EXA40-24S3V3J
18-36 Vdc	4.5- 5.5 V	5.0 V	8.0 A	90%	EXA40-24S05J
36-75 Vdc	1.5-2.0 V	1.8 V	8.0 A	84%	EXA40-48S1V8J
36-75 Vdc	2.5-3.0 V	2.75 V	8.0 A	86%	EXA40-48S2V75J
36-75 Vdc	3.0-3.6 V	3.3 V	8.0 A	88%	EXA40-48S3V3J
36-75 Vdc	4.5 -5.5 V	5.0 V	8.0 A	91%	EXA40-48S05J

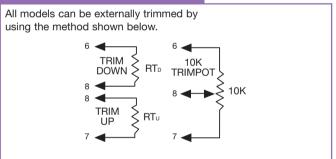
Notes

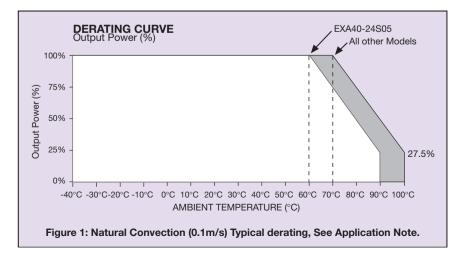
1 True latching OVP is available as an option. Please add the suffix '-V' to the model number, e.g. EXA40-24S1V8-VJ. Additional alphanumeric suffixes maybe added to indicate minor modifications not affecting the safety approvals.

- 2 Gauranteed minimum output voltage range.
- Latching OVP response time is 1 ms (typical). OVP latch is reset by toggling remote ON/OFF or by recycling the input voltage.
 Figures are percentage of minimum input voltage.
- 5 Rshort $\leq 20 \text{ m}\Omega$.
- 6 TVS spec: 6V8 @ 10 mA, 10V5 @ 57 A
 - 4V1 @ 1 mA, 7V3 @ 50 A
- 7 Maximum continuous output power.
- 40 Watts for S05J models
- 26.4 Watts for S3V3J models
- 22 Watts for S2V75J models
- 14.4 Watts for S1V8J models.
- 8 User must provide recommended fuses in order to comply with safety approvals.
- 9 Maximum temperature on components Q100, Q102 and Q103 not to exceed 120 °C. See Application Note 101 for details.
- 10 For continuous operation below 88%, minimum input voltage trimming up >5% is not recommended on the 24S05J and 48S05J models.
- 11 The 'J' suffix indicates that these parts are Pb-free (RoHS 6/6) compliant. TSE RoHS 5/6 (non Pb-free) compliant versions may be available on special request, please contact your local sales representative for details.
- 12 NOTICE: Some models do not support all options. Please contact your local Artesyn representative or use the on-line model number search tool at http://www.artesyn.com/powergroup/products.htm to find a suitable alternative.

CAUTION: Hazardous internal voltages and high temperatures. Ensure that unit is not user accessible.

EXTERNAL OUTPUT TRIMMING (10)





EXA40 Series

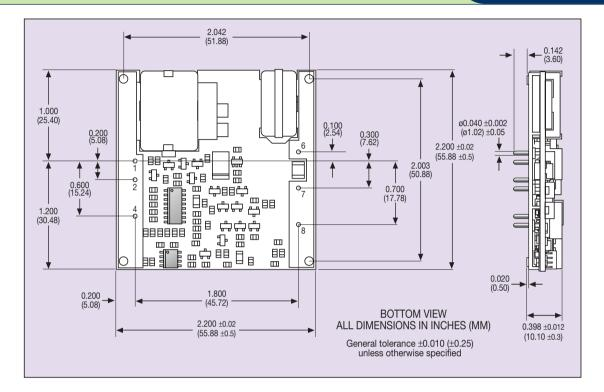


3

DC-DC CONVERTERS

40 W High Efficiency DC-DC Converters

For the most current data and application support visit www.artesyn.com/powergroup/products.htm



PIN CONNECTIONS		
PIN NO.	SINGLE OUTPUT	
1	+ Input	
2	– Input	
4	Remote ON/OFF	
6	+ Output	
7	- Output	
8	Trim	

International Safety Standard Approvals



UL/cUL CAN/CSA 22.2 No. 60950-00 : UL 60950 File No. E174104 VDE Certificate No.112836. File No. 10401-3336-0129 CB Report and Certificate to IEC60950, Certificate No. DE1-31103

Datasheet © Artesyn Technologies® 2005

The information and specifications contained in this datasheet are believed to be correct at time of publication. However, Artesyn Technologies accepts no responsibility for consequences arising from printing errors or inaccuracies. Specifications are subject to change without notice. No rights under any patent accompany the sale of any such product(s) or information contained herein.

Please consult our website for the following items: V Application Note V Longform Data Sheet