EVERLIGHT ELECTRONICS CO., LTD.

Technical Data Sheet

EVERLIGHT

1.9mm Round Subminiature Lead LEDs

Features

- Package in 12mm tape on 7" diameter reels.
- Compatible with automatic
 - placement equipment.
- EIA Std. package.
- Mono-color type.
- Pb-free

Descriptions


- The 95-21 SMD taping is much smaller than leaded components . Thus enable smaller board size. Higher packing density. Reduced storage space and finally smaller equipment to be obtained.
- Besides, light weight makes them ideal for miniature applications.
- Furthermore by automation assembly machines the accuracy is anticipated.

Applications

- Small indicator for indoor applications.
- Flat backlight for LCD, switches and symbols.
- Indicator and backlight in office equipment.
- Indicator and backlight for battery driven equipment.
- Indicator and backlight for audio and video equipment.
- Automotive : backlighting in dashboards and switches.
- Telecommunication : indicator and backlighting in telephone and fax.

Device Selection Guide

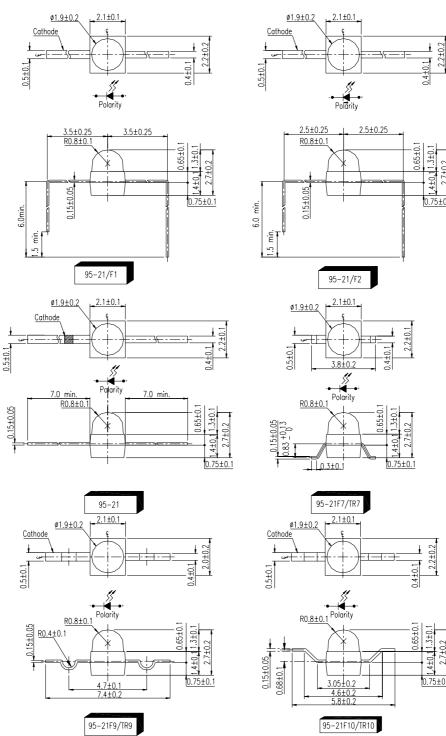
PART NO.	Chip			
	Material	Emitted Color	Lens Color	
95-21SUBC/S400-XX/XXX	InGaN	Super Blue	Water Clear	



Everlight Electronics Co., Ltd. Device No. : SZDLE-952-030

http://www.everlight.com Prepared date: 19-Apr-2005

Package Outline Dimensions



Note: The tolerances unless mentioned is ± 0.1 mm ,Unit = mm

Everlight Electronics Co., Ltd. Device No. : SZDLE-952-030 http://www.everlight.com Prepared date: 19-Apr-2005 Rev. 1Page: 2 of 10Prepared by: bianchangyou

Absolute Maximum Ratings (Ta=25°C)

Absolute Maximum Katings (1a–23 C)				
Parameter	Symbol	Rating	Unit	
Reverse Voltage	V _R	5	V	
Forward Current	I _F	25	mA	
Operating Temperature	Topr	-40 ~ +85	°C	
Storage Temperature	Tstg	-40 ~ +100	°C	
Electrostatic Discharge	ESD	150	V	
Power Dissipation	Pd	110	mW	
Peak Forward Current (Duty 1/10 @ 1KHz)	$I_{\rm FP}$	100	mA	
		Reflow Soldering : 260 $^{\circ}$ C for 10		
Soldering Temperature	Tsol	sec.		
		Hand Soldering : 350 $^{\circ}$ C for 3 sec.		

Everlight Electronics Co., Ltd. Device No. : SZDLE-952-030 http://www.everlight.com Prepared date: 19-Apr-2005 Rev. 1Page: 3 of 10Prepared by: bianchangyou

Electro-Optical Characteristics (Ta=25°C)

Parameter	Symbol	Chip Rank	MIN.	TYP.	MAX.	Unit	Condition	
Luminous Intensity	I _V	A3		24			I _F =2mA	
			320	500		mcd	I _F =20mA	
		A4		30			I _F =2mA	
			400	630			I _F =20mA	
		A5		38			I _F =2mA	
			500	800			I _F =20mA	
Viewing Angle	2 0 1/2			25		deg		
Peak Wavelength	λp			468		nm	I _F =20mA	
Dominant Wavelength	λd			470		nm		
Spectrum Radiation Bandwidth	$ riangle \lambda$			35		nm		
Forward Voltage	$V_{\rm F}$			3.5	4.3	V		
Reverse Current	I _R				50	μA	V _R =5V	

*95-21SUBC/S400-<u>XX</u> / <u>XXX</u> 1 2

1:Chip Rank

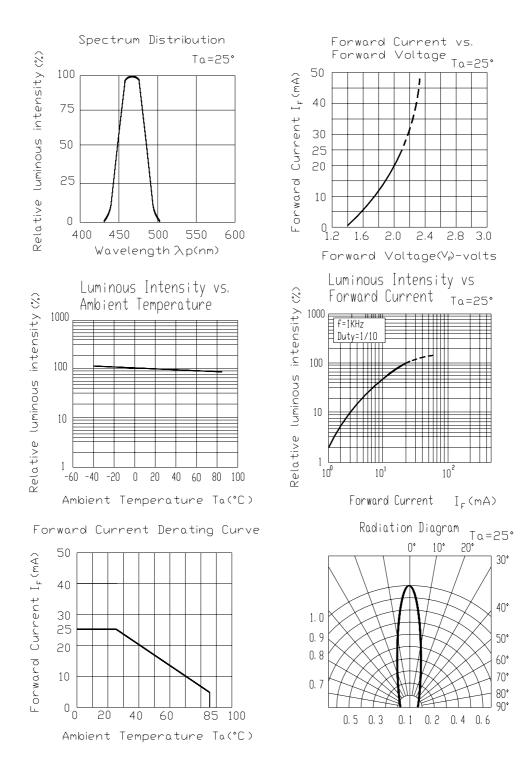
2:Packing Method:

(1) None,F1,F2, F7,F9,F10 : Bulk

(2) TR7, TR9, TR10 : Taping



Typical Electro-Optical Characteristics Curves



Everlight Electronics Co., Ltd. Device No. : SZDLE-952-030 http://www.everlight.com Prepared date: 19-Apr-2005 Rev. 1Page: 5 of 10Prepared by: bianchangyou



EVERLIGHT ELECTRONICS CO., LTD.

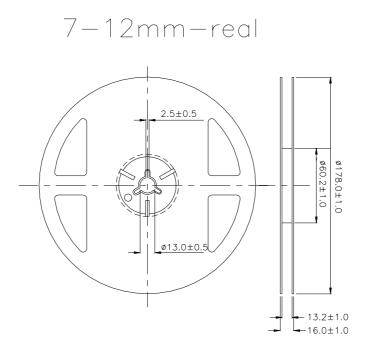
95-21SUBC/S400-XX/XXX

Label explanation

- **CAT: Luminous Intensity Rank**
- HUE: Dom. Wavelength Rank
- **REF: Forward Voltage Rank**



Reel & Carrier Tape Dimensions

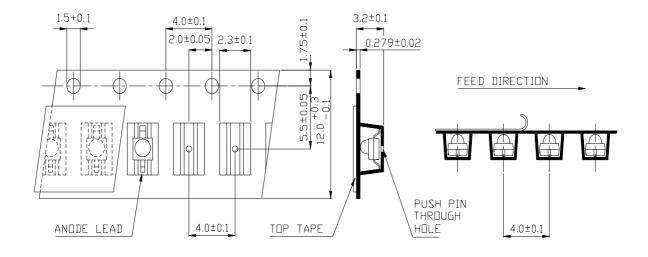


Note: The tolerances unless mentioned are ± 0.1 , unit=mm.

Everlight Electronics Co., Ltd. Device No. : SZDLE-952-030 http://www.everlight.com Prepared date: 19-Apr-2005 Rev. 1Page: 6 of 10Prepared by: bianchangyou

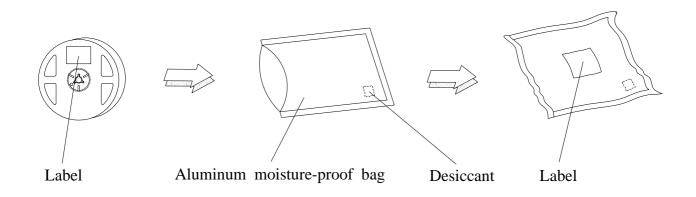


Loaded quantity 1000 PCS per reel



Note: The tolerances unless mentioned is ± 0.1 mm ,Unit = mm

Moisture Resistant Packaging



Reliability Test Items And Conditions

The reliability of products shall be satisfied with items listed below.

Confidence level : 90 %

LTPD : 10 %

No.	Items	Test Condition	Test Hours/Cycles	Sample Size	Ac/Re
1	Reflow Soldering	Temp. : 260°C±5°C Min. 5 sec.	6 Min.	22 Pcs.	0/1
2	Temperature Cycle	H : +100°C 15 min. $\int 5 \text{ min.}$ L : -40°C 15 min.	300 Cycles	22 Pcs.	0/1
3	Thermal Shock	H: +100°C 5 min. $\int 10 \sec.$ L: -10°C 5 min.	300 Cycles	22 Pcs.	0/1
4	High Temperature Storage	Temp. : 100℃	1000 Hrs.	22 Pcs.	0/1
5	Low Temperature Storage	Temp. : -40°C	1000 Hrs.	22 Pcs.	0/1
6	DC Operating Life	IF = 20 mA	1000 Hrs.	22 Pcs.	0/1
7	High Temperature / High Humidity	85°C/85% RH	1000 Hrs.	22 Pcs.	0/1

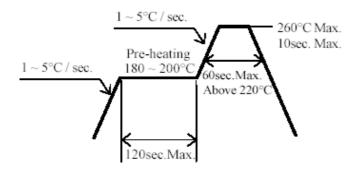
Precautions For Use

ERLIGH

1. Over-current-proof

Customer must apply resistors for protection, otherwise slight voltage shift will cause big current change (Burn out will happen).

- 2. Storage
- 2.1 Do not open moisture proof bag before the products are ready to use.
- 2.2 Before opening the package, the LEDs should be kept at 30° C or less and 90%RH or less.
- 2.3 The LEDs should be used within a year.
- 2.4 After opening the package, the LEDs should be kept at 30° C or less and 70%RH or less.
- 2.5 The LEDs should be used within 168 hours (7 days) after opening the package.
- 2.6 If the moisture absorbent material (silica gel) has faded away or the LEDs have exceeded the storage time, baking treatment should be performed using the following conditions.
 Baking treatment : 60±5°C for 24 hours.
- 3. Soldering Condition
- 3.1 Pb-free solder temperature profile



- 3.2 Reflow soldering should not be done more than two times.
- 3.3 When soldering, do not put stress on the LEDs during heating.
- 3.4 After soldering, do not warp the circuit board.

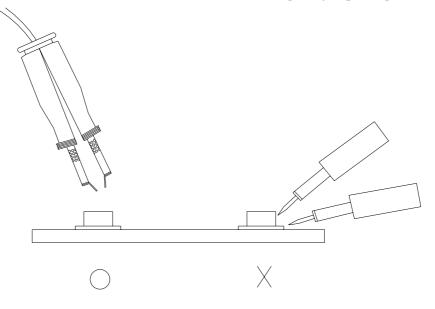
4. Soldering Iron

Each terminal is to go to the tip of soldering iron temperature less than 350° C for 3 seconds within once in less than the soldering iron capacity 25W. Leave two seconds and more intervals, and do soldering of each terminal. Be careful because the damage of the product is often started at the time of the hand solder.

http://www.everlight.com Prepared date: 19-Apr-2005

5.Repairing

Repair should not be done after the LEDs have been soldered. When repairing is unavoidable, a double-head soldering iron should be used (as below figure). It should be confirmed beforehand whether the characteristics of the LEDs will or will not be damaged by repairing.



EVERLIGHT ELECTRONICS CO., LTD. Office: No 25, Lane 76, Sec 3, Chung Yang Rd, Tucheng, Taipei 236, Taiwan, R.O.C

Tel: 886-2-2267-2000, 2267-9936 Fax: 886-2267-6244, 2267-6189, 2267-6306 http://www.everlight.com

Everlight Electronics Co., Ltd. Device No. : SZDLE-952-030

http://www.everlight.com Prepared date: 19-Apr-2005 Rev. 1 Page: 10 of 10 Prepared by: bianchangyou