# Thick film thermal printhead (8dots / mm)

# KD2008-AF10A

The KD2008-AF10A is a A4-size thick-film thermal printhead, developed mainly for plain-paper fax machines and portable printers. The makes conversion of printers from thermal transfers to direct thermal easier.

### Applications

Plain-paper facsimiles
Portable printers
Low speed ticket vendors
Measuring terminal printers

●External dimensions (Unit: mm)

### Features

- 1) Providing easy design solution of power supply with the same bit number for each strobe at A4 size FAX application by employing the first in the industry 216 bits Driver IC.
- 2) Achieved Logic voltage of 3.13 to 5.25V and provides the wide range of power supply voltage. Wide selection of electrical components is able to choose.
- 3) Employment of ROHM's own technology clip connector makes it possible to supply the goods without heat sink and substrate it self. This allows wide range of designing since substrate could be directly attached to the mechanism.

# 230.5±0.3 (HEATSINK WIDTH) 230 (SUBSTRATE WIDTH) 216 (EFFECTIVE PRINT WIDTH) DOT #1728 DOT #1728 DOT #1 Resin coating for protection of pin CONNECTOR B Resin coating for protection of IC CONNECTOR A CENTER OF HEAT ELEMENTS

220.5±0.2

11.5 ±0.1

# ●Equivalent circuit

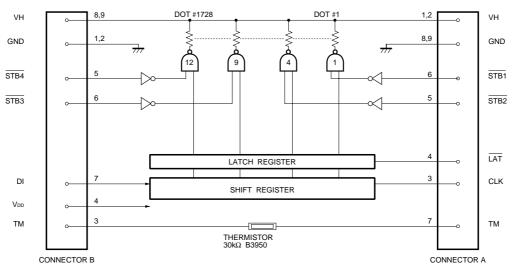


Fig.1

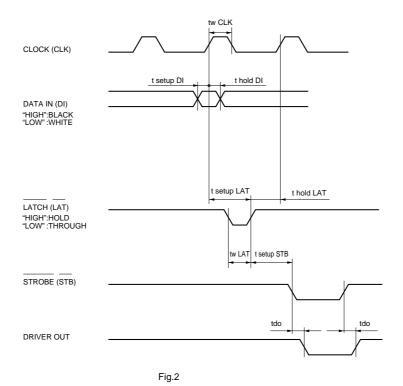
# Pin assignments

CONNECTOR B
-------------

No.	Circuit
1	GND
2	GND
3	TM
4	V <sub>DD</sub>
5	STB4
6	STB3
7	DI
8	VH
9	VH

CC	NNECTOR A		
No.	Circuit		
1	VH		
2	VH		
3	CLK		
4	LAT		
5	STB2		
6	STB1		
7	TM		
8	GND		
9	GND		

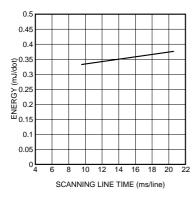
# ●Timing chart

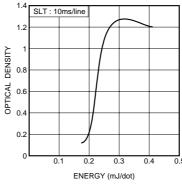


Characteristics

Parameter	Symbol	Typical	Unit
Effective printing width	_	216.0	mm
Dot pitch	_	0.125	mm
Total dot number	_	1728	dots
Average resistance value	Rave	3000	Ω
Applied voltage	Vн	24.0	V
Applied power	Po	0.17	W/dot
Print cycle	SLT	10	ms
Pulse width	Том	1.95	ms
Maximum number of dots energized simultaneously	_	432	dots
Maximum clock frequency	_	4	MHz
Maximum roller diameter	_	14.0	mm
Running life / pulse life	_	30/3×10 <sup>7</sup>	km/pulses
Operating temperature	_	5 to 45	°C

### •Electrical characteristic curves





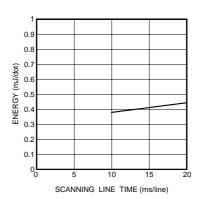


Fig.3 Adaptive speed chart

Fig.4 Representive density curve

Fig.5 Maximum energy curve

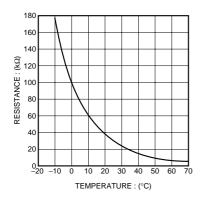


Fig.6 Thermistor curve

## **Notes**

- No technical content pages of this document may be reproduced in any form or transmitted by any
  means without prior permission of ROHM CO.,LTD.
- The contents described herein are subject to change without notice. The specifications for the
  product described in this document are for reference only. Upon actual use, therefore, please request
  that specifications to be separately delivered.
- Application circuit diagrams and circuit constants contained herein are shown as examples of standard
  use and operation. Please pay careful attention to the peripheral conditions when designing circuits
  and deciding upon circuit constants in the set.
- Any data, including, but not limited to application circuit diagrams information, described herein are intended only as illustrations of such devices and not as the specifications for such devices. ROHM CO.,LTD. disclaims any warranty that any use of such devices shall be free from infringement of any third party's intellectual property rights or other proprietary rights, and further, assumes no liability of whatsoever nature in the event of any such infringement, or arising from or connected with or related to the use of such devices.
- Upon the sale of any such devices, other than for buyer's right to use such devices itself, resell or
  otherwise dispose of the same, no express or implied right or license to practice or commercially
  exploit any intellectual property rights or other proprietary rights owned or controlled by
- ROHM CO., LTD. is granted to any such buyer.
- Products listed in this document are no antiradiation design.

The products listed in this document are designed to be used with ordinary electronic equipment or devices (such as audio visual equipment, office-automation equipment, communications devices, electrical appliances and electronic toys).

Should you intend to use these products with equipment or devices which require an extremely high level of reliability and the malfunction of with would directly endanger human life (such as medical instruments, transportation equipment, aerospace machinery, nuclear-reactor controllers, fuel controllers and other safety devices), please be sure to consult with our sales representative in advance.

### About Export Control Order in Japan

Products described herein are the objects of controlled goods in Annex 1 (Item 16) of Export Trade Control Order in Japan.

In case of export from Japan, please confirm if it applies to "objective" criteria or an "informed" (by MITI clause) on the basis of "catch all controls for Non-Proliferation of Weapons of Mass Destruction.

