Compact high speed thick film thermal printhead (8dots / mm)

KD2003-DG12A

KD2003-DG12A built in new and high density driver IC developed by the cutting edge technologies realizes the highest speed in the same class (250mm/s) at both Thermal Transfer and Direct Thermal.

This Thermal Printhead is suitable for POS, ATM, KIOSK and TICKET industries which require High Speed / High Density and Graphic printing.

By the implementation of highly durable protective coat, it achieves 150km as the standard abrasion life.

Applications

Label printers

Ticket printers

POS printers

ATM printers

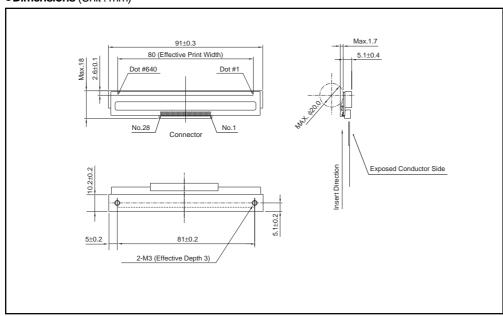
KIOSK printers

Terminal printers

Features

- The use of a special partial glaze and the latest heating element structure, along with new high-density driver chips that
 can accept big current, has allowed ROHM to achieve print speeds of 250mm/s, the fastest in its class (with historical
 control).
- 2) One rank resistance value of $650\Omega \pm 3\%$ eliminates the inconvenience of rank selection.
- 3) The required driving voltage of 3.13 to 5.25V allows wide range of power supply voltage setting. This also allows multiple choice of electronic components for printers.
- 4) With the standard abrasion life of 150km, long life is achieved against the largely abrasive thermal paper.

●Dimensions (Unit: mm)





●Equivalent circuit

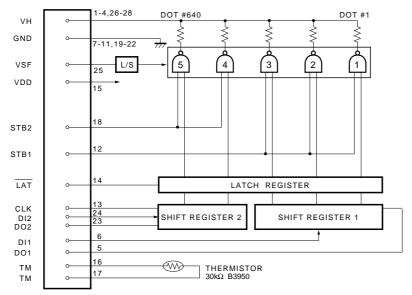


Fig.1

Pin assignments

No.	Circuit			
1	VH			
2	VH			
3	VH			
4	VH			
5	DO1			
6	DI1			
7	GND			
8	GND			
9	GND			
10	GND			
11	GND			
12	STB1			
13	CLK			
14	LAT			

No.	Circuit		
15	V _{DD}		
16	TM		
17	TM		
18	STB2		
19	GND		
20	GND		
21	GND		
22	GND		
23	DO2		
24	DI2		
25	VSF		
26	VH		
27	VH		
28	VH		

Timing chart

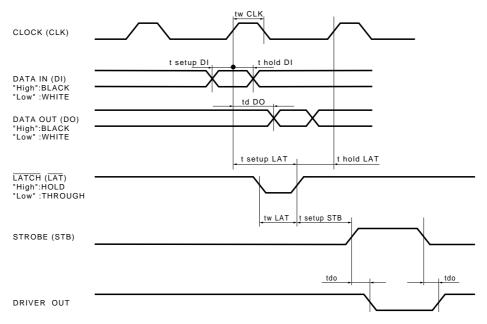


Fig.2

Characteristics

Parameter	Symbol	Typical	Unit
Effective printing width	_	80	mm
Dot pitch	_	0.125	mm
Total dot number	_	640	dots
Average resistance value	Rave	650	Ω
Applied voltage	Vн	24	V
Applied power	Po	0.74	W/dot
Print cycle	SLT	0.5	ms
Pulse width	Ton	0.2	ms
Maximum number of dots energized simultaneously	_	640	dots
Maximum clock frequency	_	16	MHz
Maximum roller diameter	_	ф20.0	mm
Running life / pulse life	_	150/1×10 ⁸	km/pulses
Operating temperature	-	5 to 45	°C

KD2003-DG12A

Printheads

•Electrical characteristic curves

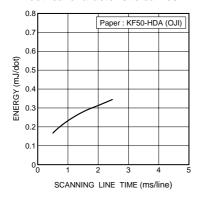


Fig.3 Adaptive speed chart

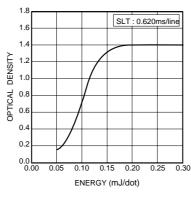


Fig.4 Representative density curve

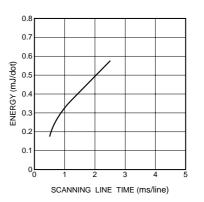


Fig.5 Maximum energy curve

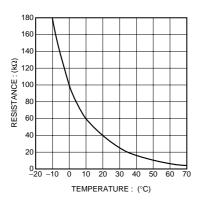


Fig.6 Thermistor curve

Notes

- No technical content pages of this document may be reproduced in any form or transmitted by any
 means without prior permission of ROHM CO.,LTD.
- The contents described herein are subject to change without notice. The specifications for the
 product described in this document are for reference only. Upon actual use, therefore, please request
 that specifications to be separately delivered.
- Application circuit diagrams and circuit constants contained herein are shown as examples of standard use and operation. Please pay careful attention to the peripheral conditions when designing circuits and deciding upon circuit constants in the set.
- Any data, including, but not limited to application circuit diagrams information, described herein are intended only as illustrations of such devices and not as the specifications for such devices. ROHM CO.,LTD. disclaims any warranty that any use of such devices shall be free from infringement of any third party's intellectual property rights or other proprietary rights, and further, assumes no liability of whatsoever nature in the event of any such infringement, or arising from or connected with or related to the use of such devices.
- Upon the sale of any such devices, other than for buyer's right to use such devices itself, resell or
 otherwise dispose of the same, no express or implied right or license to practice or commercially
 exploit any intellectual property rights or other proprietary rights owned or controlled by
- ROHM CO., LTD. is granted to any such buyer.
- Products listed in this document are no antiradiation design.

The products listed in this document are designed to be used with ordinary electronic equipment or devices (such as audio visual equipment, office-automation equipment, communications devices, electrical appliances and electronic toys).

Should you intend to use these products with equipment or devices which require an extremely high level of reliability and the malfunction of which would directly endanger human life (such as medical instruments, transportation equipment, aerospace machinery, nuclear-reactor controllers, fuel controllers and other safety devices), please be sure to consult with our sales representative in advance.

It is our top priority to supply products with the utmost quality and reliability. However, there is always a chance of failure due to unexpected factors. Therefore, please take into account the derating characteristics and allow for sufficient safety features, such as extra margin, anti-flammability, and fail-safe measures when designing in order to prevent possible accidents that may result in bodily harm or fire caused by component failure. ROHM cannot be held responsible for any damages arising from the use of the products under conditions out of the range of the specifications or due to non-compliance with the NOTES specified in this catalog.

Thank you for your accessing to ROHM product informations.

More detail product informations and catalogs are available, please contact your nearest sales office.

ROHM Customer Support System

THE AMERICAS / EUROPE / ASIA / JAPAN

www.rohm.com

Contact us : webmaster@rohm.co.jp

Copyright © 2008 ROHM CO.,LTD.

ROHM CO., LTD. 21 Saiin Mizosaki-cho, Ukyo-ku, Kyoto 615-8585, Japan

Appendix1-Rev2.0

TEL:+81-75-311-2121

