
Rev.06.26.07 smt05e_12 1 of 4

SMT05E Series 12 Vin single output

Total Power: 16.5W Input Voltage: 10 - 14 Vdc # of Outputs: Single



Special Features

- 5 A Current rating
- Input voltage range: 10 Vdc to 14 Vdc
- Output voltage range: 0.8 Vdc to 3.63 Vdc
- Ultra high efficiency: 91% @ 12 Vin and 3.3 Vout
- Extremely low internal power dissipation
- Minimal thermal design concerns
- Designed in reliability: MTBF of 6,920,000 hours per Telcordia SR-332
- İdeal solution where board space is at a premium or tighter card pitch is required
- Industry standard surface-mount footprint
- Available RoHS compliant
- 2 year warranty

Safety

UL/cUL CAN/CSA 22.2 No. E174104 UL 60950 File No. E174104

TÜV Product Service (EN60950) Certificate No. B 03 10 38572

CB report and certificate to DE3-51686M1

The SMT05E series are non-isolated dc-dc converters packaged in a surface-mount footprint giving designers a cost effective solution for conversion from a 12 V source. The SMT05E has a wide input range (10 Vdc to 14 Vdc) and offers a wide 0.8 Vdc to 3.63 Vdc output voltage range with a 5A load, which allows for maximum design flexibility and a pathway for future upgrades. The SMT05E is designed for applications that include distributed power, workstations, optical network and wireless applications. Implemented using state of the art surface-mount technology and automated manufacturing techniques, the SMT05E offers compact size and efficiencies of up to 91%.





Specifications

Rev.06.26.07 smt05e_12 2 of 4

All specifications are typical at nominal input, full load at 25°C unless otherwise stated.

OUTPUT SPECIFICATIONS		
Voltage adjustability		0.8-3.63 Vdc
Setpoint accuracy		±0.4% typ.
Line regulation		±0.2% typ.
Load regulation		±1.0% typ.
Total error band		±3.0% typ.
Minimum load		0 A
Overshoot/undershoot		None
Ripple and noise	5 Hz to 20 MHz	60 mV pk-pk 25 mV rms
Temperature co-efficient		±0.01%/°C
Transient response		50 mV max. deviation $50~\mu s$ recovery to within $\pm 1.0\%$
INPUT SPECIFICATIONS		
Input voltage range		10-14 Vdc
Input current	No load (max.)	100 mA
Input current (max.)		1.85 A max. @ lo max. and Vout = 3.3 V
Input reflected ripple		30 mA rms
Remote ON/OFF		(See Note 1)
Start-up time		20 ms

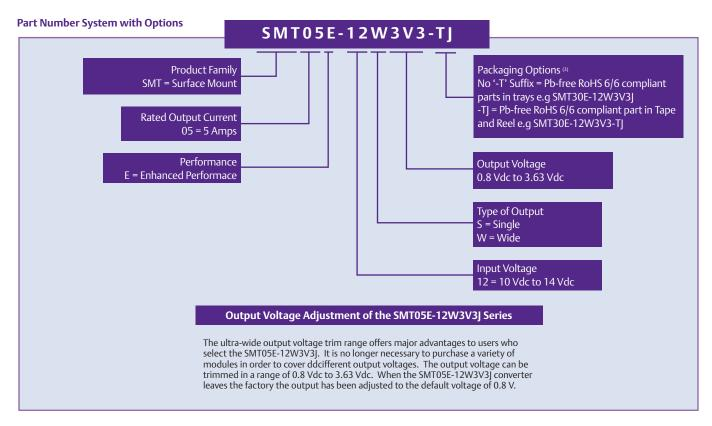
EMC CHARACTERISTICS		
Electrostatic discharge Conducted immunity Radiated immunity	EN61000-4-2, IEC80 EN61000-4-6 EN61000-4-3	1-2
GENERAL SPECIFICATION	NS	
Efficiency		91%
Insulation voltage		Non-isolated
Switching frequency	Fixed	330 kHz typ.
Approvals and standards		EN60950 UL/cUL60950
Material flammability		UL94V-0
Dimensions		32 x 11.43 x 5.97 mm x 0.450 x 0.235 inches
Weight		3 g (0.11 oz)
Coplanarity		100 µm
MTBF	Telcordia SR-332	6,920,000 hours
ENVIRONMENTAL SPECI	FICATIONS	
Thermal performance (See Note 2)	Operating ambient, temperature	-40 °C to +100 °C
(Non-operating	-40 °C to +125 °C
PROTECTION		
Short-circuit		Continuous
Thermal		Automatic recovery

Specifications

Rev.06.26.07 smt05e_12 3 of 4

All specifications are typical at nominal input, full load at 25°C unless otherwise stated.

OUTPUT POWER	INPUT	OUTPUT	OUTPUT CURRENT	OUTPUT CURRENT	EFFICIENCY	REGULATION		MODEL
(MAX.)	VOLTAGE	VOLTAGE	(MIN.)	(MAX.)	(TYP.)	LINE	LOAD	NUMBER (3,4)
16.5 W	10-14 Vdc	0.8-3.63 Vdc	0 A	5 A	91%	±0.2%	±1.0%	SMT05E-12W3V3J



Notes

1 The SMT05E features an 'Positive Logic' Remote ON/OFF operation. If not using the Remote ON/OFF pin, leave the pin open (the converter will be on). The Remote ON/OFF pin is referenced to ground.

The following conditions apply for the SMT05E:

Configuration
Remote pin open circuit
Unit is ON

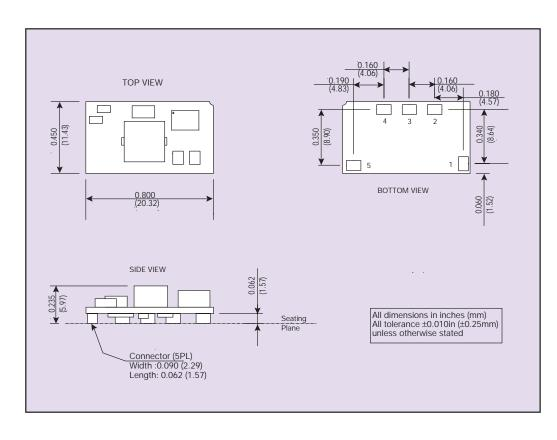
Converter Operation
Unit is ON

Remote pin pulled low [Von/off < 0.8 V] Unit is OFF Remote pin pulled high [Von/off > 1.6 V] Unit is ON

An 'Negative Logic' Remote ON/OFF version is also possible with this converter. To order please place the suffix '-R' at the end of the model numer, e.g. SMT05E-12W3V3-RJ.

- 2 Full derating curves available in both the Longform Datasheet and Application Note.
- 3 TSE ROHS 5/6 (non Pb-free) compliant versions may be available on special request, please contact your local sales representative for details.
- 4 NOTICE: Some models do not support all options. Please contact your local Artesyn representative or use the on-line model number search tool at http://www.artesyn.com/powergroup/products.htm to find a suitable alternative.

Rev.06.26.07 smt05e_12 4 of 4



PIN CONNECTIONS		
PIN NUMBER	FUNCTION	
1	Remote ON/OFF	
2	Vout	
3	Trim	
4	Ground	
5	Vin	

Americas

5810 Van Allen Way Carlsbad, CA 92008 USA

Telephone: +1 760 930 4600 Facsimile: +1 760 930 0698

Europe (UK)

Waterfront Business Park Merry Hill, Dudley West Midlands, DY5 1LX United Kingdom

Telephone: +44 (0) 1384 842 211 Facsimile: +44 (0) 1384 843 355

Asia (HK)

16th - 17th Floors, Lu Plaza 2 Wing Yip Street, Kwun Tong Kowloon, Hong Kong

Telephone: +852 2176 3333 Facsimile: +852 2176 3888

For global contact, visit:

www.powerconversion.com

technical support @power conversion.com

While every precaution has been taken to ensure accuracy and completeness in this literature, Emerson Network Power assumes no responsibility, and disclaims all liability for damages resulting from use of this information or for any errors or omissions.

Emerson Network Power.

The global leader in enabling business-critical continuity.

AC Power

Connectivity

DC Power

Embedded Power

Inbound Power

Integrated Cabinet Solutions

Outside Plant

Precision Cooling

Site Monitoring and Services

EmersonNetworkPower.com

Emerson Network Power and the Emerson Network Power logo are trademarks and service marks of Emerson Electric Co. ©2007 Emerson Electric Co.