# **TACT** Switch™

# Low Contact Resistance (Surface Mount Type)

**SKPM** Series





# Soft feeling with metal contact provide low contact resistance.



Detector

Push

Slide

Rotary

Encoders

Power

Dual-in-line Package Type

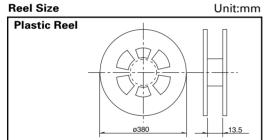
TACT Switch™

Custom-Products

## Product Line

Product No.	Operating force	Operating direction	Travel (mm)	Rating (max.)	Rating (min.)	Operating life (5mA 5V DC)	Initial contact resistance	Minimum order unit ( pcs. )
SKPMAME010	1.57N							
SKPMANE010	1.96N	Vertical 1.3	1.2	50mA 16V DC	10μA 1V DC	100,000cycles	100m max.	2,000
SKPMAPE010	2.45N		1.3				100m max.	
SKPMBHE010	3N							

## Specification of Embossed Taping Package (Taping Packaging for Auto-insertion)



Num	<b>T</b>				
1 reel 1 case /Japan		1 case /export packing	Tape width (mm)		
2,000	20,000	20,000	12		

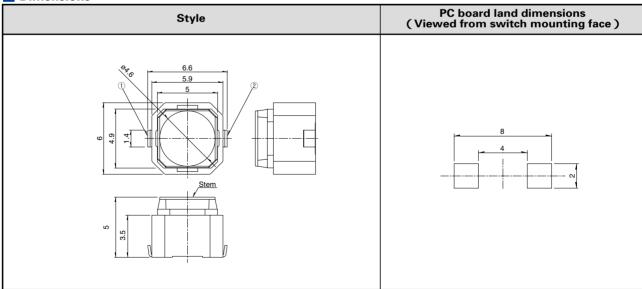
Snap-in Type

> Surface Mount Type

Feeling Soft Feeling

Radial Type

**Dimensions** Unit:mm



## Circuit Diagram



#### **Notes**

- 1. For 330mm diameter reel requirements, please contact us.
- 2. Please place purchase orders for taping products per minimum order unit (1 reel or a case).

www.DataSheet4U.com

# **List of Varieties**

## Soft Feeling Type

							OVED					
	Series		SKEG	SKPE	SKEG	SKEY	SKPF	SKPM	SKPN	SKPG	SKPL	SKPD
Photo			W.									
Туре			Snap-in				Surface mount			Radial		
Features				Horizontal type		High operation force and long stroke		ontact tance		Round terminal and low contact resistance		
Oper	Vert	tical										
Operating direction	Horiz	ontal										
		w		6.6	7.5	7.0	8	5.9	6	6.6	/ С 4 Е	7.8
	nsions m)	D	6	6.3	9.9	7.8	9	6	6.7	6.3	φ 6.45	
		н	7	5	7.3	5	10	5	7		5	
Contact		Carbon					Sil	ver	Carbon	Silver	Carbon	
Operation force coverage		1N 5N	1	1	1	<b>1</b>	1	1	<b>\$</b>	1	<b>‡</b>	1
Grou	ınd terr	ninal										
Operating temperature range		-20 to +70 SKEG -40 to +90										
Insulation resistant			100M min. 100V DC SKEY/PD : 50M min. 100V DC									
Electrical performance	Volt	age oof	250V AC for 1min. SKPN : 200V AC for 1min. SKEY/PD : 100V AC for 1min.									
	Vibration  10 to 55 to 10Hz/min., the amplitude is 1.5mm for all the frequencies, in the 3 direction of X, Y and Z for 2hours respectively											
Vibration  10 to 55 to 10Hz/min., the amplitude is 1.5mm for all the frequency in the 3 direction of X, Y and Z for 2hours respectively  Lifetime  Shall be in accordance with individual specifications.												
Envi	Co	old	−30 ± 2 for 96h									
Environmenta performance	Dry	heat	80 ± 2 for 96h									
Damp heat			60 ± 2 , 90 to 95%RH for 96h									
	Page		296	298	296	299	300	301	302	303	304	305
							14/ 14/ 1/1	The second section 4		ncion ovelu		

W: Width. The most outer dimension excluding terminal portion.
D: Depth. The most outer dimension excluding terminal portion.
H: Height. The minimum dimension if there are variances.

Product Line of Knob for TACT Switch™......308

Detector

Push

Slide

Rotary

**Encoders** 

Power

Dual-in-line Package Type

TACT Switch™

Custom-**Products** 

Sharp Feeling Soft **Feeling** Snap-in Type

Surface Mount Type

Radial Type

**Detector** 

Push

Slide

**Rotary** 

**Encoders** 

Power

Dual-in-line Package Type

TACT Switch<sup>11</sup>

Custom-

**Products** 

Sharp Feeling

Soft

**Feeling** 

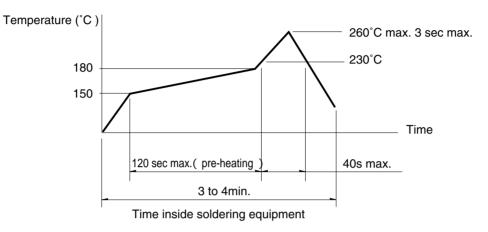
Snap-in Type Surface Mount Type Radial Type

# **Soldering Conditions**

#### Condition for Reflow

Available for Surface Mount Type.

- 1. Heating method: Double heating method with infrared heater.
- 2. Temperature measurement: Thermocouple 0.1 to 0.2 CA( K )or CC( T )at solder joints( copper foil surface ). A heat resistive tape should be used to fix thermocouple.
- 3. Temperature profile



### Note

- 1. The above temperature shall be measured on the mounting surface of a PC board. There are cases where the PC board's temperature greatly differs from that of the switch, depending on the material, size, thickness of PC boards and others. The above-stated conditions shall also apply to switch surface temperatures.
- 2. Soldering conditions differ depending on reflow soldering machines. Prior verification of soldering condition is highly recommended.

# Conditions for Auto-dip Available for Snap-in Type and Radial Type (Except SKHJ, SKHL, SKQJ, SKQK, SKEG series)

Items	Condition			
Flux built-up	Mounting surface should not be exposed to fluk			
Preheating temperature	Ambient temperature of the soldered surface of PC board. 100 max.			
Preheating time	60s max.			
Soldering temperature	260 max.			
Duration of immersion	5s max.			
Number of soldering	2times max.			

## Manual Soldering (Except SKRT Series)

Items	Condition			
Soldering temperature	350 max.			
Duration of soldering	3s max.			
Capacity of soldering iron	60W max.			

#### Notes

- 1. Consult with us for availability of TACT Switch™ washing.
- 2. Prevent flux penetration from the top side of the TACT  $\tilde{S}$ witch $^{TM}$ .
- 3. Switch terminals and a PC board should not be coated with flux prior to soldering.
- 4. The second soldering should be done after the switch is stable with normal temperature.
- 5. Use the flux with a specific gravity of min 0.81. (EC-19S-8 by TAMURA Corporation, or equivalents.)