FERROXCUBE

DATA SHEET

E5.3/2.7/2 E cores and accessories

Supersedes data of September 2004

2008 Sep 01

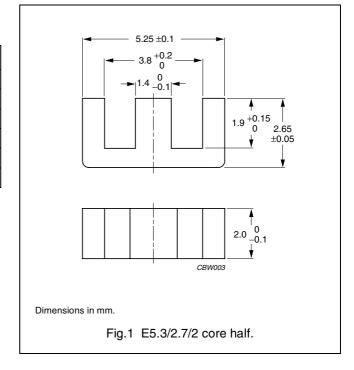


E5.3/2.7/2

CORE SETS

Effective core parameters

SYMBOL	PARAMETER	UNIT	
$\Sigma(I/A)$	core factor (C1) 4.70		mm ⁻¹
V _e	effective volume 33.3 mr		mm ³
l _e	effective length 12.5		mm
A _e	effective area 2.66 r		mm ²
A _{min}	minimum area	2.63	mm ²
m	mass of core half ≈ 0.08 g		g



Core halves for general purpose transformers and power applications

Clamping force for A_L measurements, $\,5\pm\!2$ N.

GRADE	A _L (nH)	$\mu_{\mathbf{e}}$	AIR GAP (μm)	TYPE NUMBER
3C96 des	275 ±25%	≈ 1030	≈ 0	E5.3/2.7/2-3C96
3F3	265 ±25%	≈ 990	≈ 0	E5.3/2.7/2-3F3
3F35 des	225 ±25%	≈ 840	≈ 0	E5.3/2.7/2-3F35
3F4 des	165 ±25%	≈ 615	≈ 0	E5.3/2.7/2-3F4

Properties of core sets under power conditions

	B (mT) at	CORE LOSS (W) at			
GRADE	H = 250 A/m; f = 25 kHz; T = 100 °C	f = 100 kHz; B = 100 mT; T = 100 °C	f = 100 kHz; B = 200 mT; T = 100 °C	f = 400 kHz; B = 50 mT; T = 100 °C	
3C96	≥340	≤ 0.0024	≤ 0.016	≤ 0.007	
3F3	≥300	≤ 0.005	_	≤ 0.008	
3F35	≥300	_	_	≤ 0.003	
3F4	≥250	_	_	_	

E5.3/2.7/2

Properties of core sets under power conditions (continued)

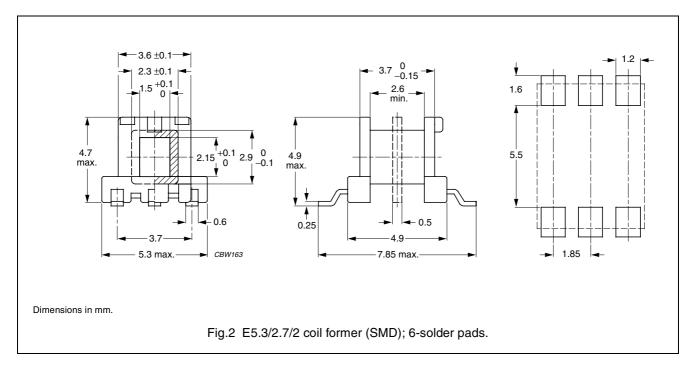
	B (mT) at	B (mT) at CORE LOSS (W) at			
GRADE	H = 250 A/m; f = 25 kHz; T = 100 °C	f = 500 kHz; \hat{B} = 50 mT; T = 100 °C	f = 500 kHz; B = 100 mT; T = 100 °C	f = 1 MHz; B = 30 mT; T = 100 °C	f = 3 MHz; B = 10 mT; T = 100 °C
3C96	≥340	≤ 0.012	-	_	-
3F3	≥300	_	_	_	_
3F35	≥300	≤ 0.004	≤ 0.035	_	_
3F4	≥250	_	_	≤ 0.01	≤ 0.015

E5.3/2.7/2

COIL FORMERS

General data

PARAMETER	SPECIFICATION
Coil former material	liquid crystal polymer (LCP), glass reinforced, flame retardant in accordance with "UL 94V-0"; UL file number E54705(M)
Pin material	copper-tin alloy (CuSn), tin (Sn) plated
Maximum operating temperature	155 °C, "IEC 60085", class F
Resistance to soldering heat	"IEC 60068-2-20", Part 2, Test Tb, method 1B: 350 °C, 3.5 s
Solderability	"IEC 60068-2-20", Part 2, Test Ta, method 1: 235 °C, 2 s



Winding data and area product for E5.3/2.7/2 coil former (SMD) with 6 solder pads

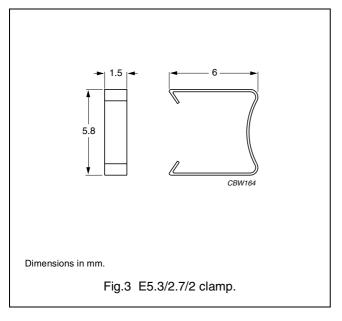
NUMBER OF SECTIONS	WINDING AREA (mm²)	MINIMUM WINDING WIDTH (mm)	AVERAGE LENGTH OF TURN (mm)	AREA PRODUCT Ae x Aw (mm ⁴)	TYPE NUMBER
1	1.5	2.6	12.6	3.99	CPHS-E5.3/2-1S-4P-Z
1	1.5	2.6	12.6	3.99	CPHS-E5.3/2-1S-6P-Z
2	2×0.6	2 × 1.0	12.6	2 x 1.60	CPHS-E5.3/2-2S-6P-Z

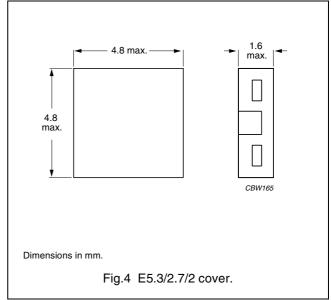
E5.3/2.7/2

MOUNTING PARTS

General data for mounting parts

ITEM	REMARKS	FIGURE	TYPE NUMBER
Clamp	stainless steel (CrNi); clamping force ≈5 N	3	CLM-E5.3/2
Cover	liquid crystal polymer (LCP)	4	COV-E5.3/2





BLISTER TAPE AND REEL DIMENSIONS

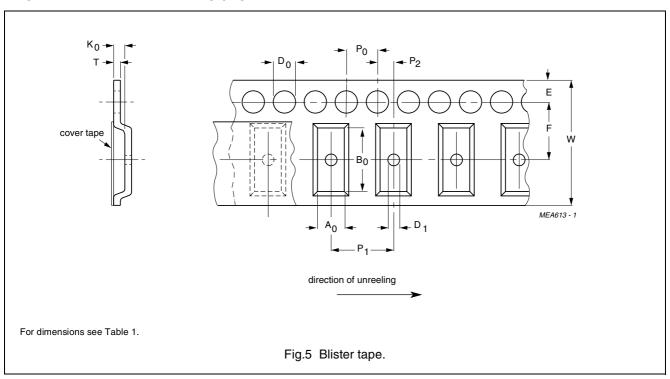
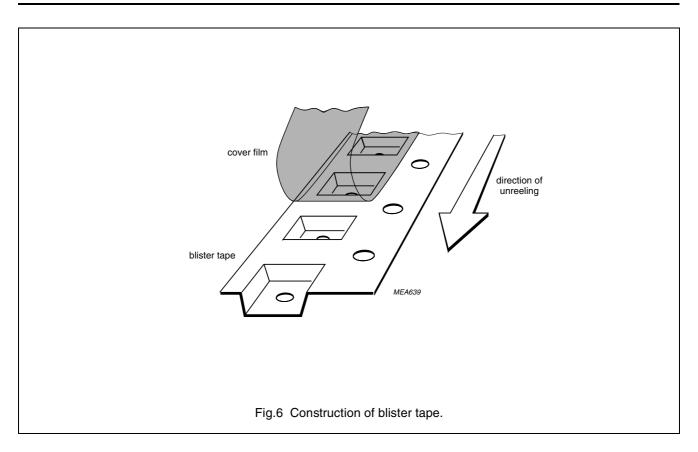
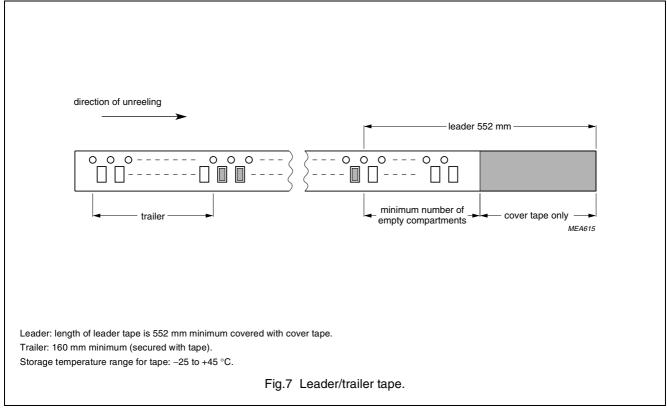


 Table 1
 Physical dimensions of blister tape; see Fig.5

SIZE	DIMENSIONS (mm)
A ₀	3.0 ±0.1
B ₀	5.7 ±0.1
K ₀	2.2 ±0.1
Т	0.25 ±0.05
W	12.0 ±0.3
E	1.75 ±0.1
F	5.5 ±0.05
D ₀	1.5 +0.1
D ₁	≥1.5
P ₀	4.0 ±0.1
P ₁	8.0 ±0.1
P ₂	2.0 ±0.1





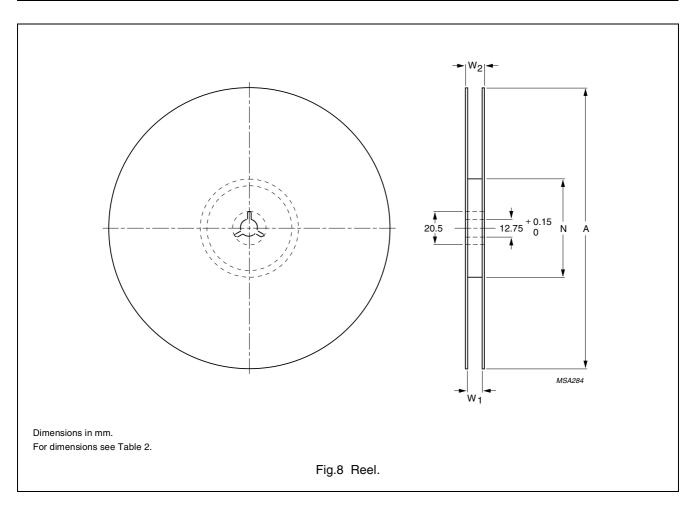


Table 2 Reel dimensions; see Fig.8

SIZE	DIMENSIONS (mm)			
SIZE	Α	N	W_1	W ₂
12	330	100 ±5	12.4	≤16.4

E5.3/2.7/2

DATA SHEET STATUS DEFINITIONS

DATA SHEET STATUS	PRODUCT STATUS	DEFINITIONS
Preliminary specification	Development	This data sheet contains preliminary data. Ferroxcube reserves the right to make changes at any time without notice in order to improve design and supply the best possible product.
Product specification	Production	This data sheet contains final specifications. Ferroxcube reserves the right to make changes at any time without notice in order to improve design and supply the best possible product.

DISCLAIMER

Life support applications — These products are not designed for use in life support appliances, devices, or systems where malfunction of these products can reasonably be expected to result in personal injury. Ferroxcube customers using or selling these products for use in such applications do so at their own risk and agree to fully indemnify Ferroxcube for any damages resulting from such application.

PRODUCT STATUS DEFINITIONS

STATUS	INDICATION	DEFINITION
Prototype	prot	These are products that have been made as development samples for the purposes of technical evaluation only. The data for these types is provisional and is subject to change.
Design-in	des	These products are recommended for new designs.
Preferred		These products are recommended for use in current designs and are available via our sales channels.
Support	sup	These products are not recommended for new designs and may not be available through all of our sales channels. Customers are advised to check for availability.