

# SIOV metal oxide varistors

Housed (ThermoFuse) varistors, AdvanceD series

Series/Type: ETFV25

Date: February 2010

© EPCOS AG 2010. Reproduction, publication and dissemination of this publication, enclosures hereto and the information contained therein without EPCOS' prior express consent is prohibited.



## ThermoFuse varistors, ETFV25 series

#### Construction

- Round varistor element, leaded
- Coating: epoxy resin, flame-retardant to UL 94 V-0
- Terminals: tinned copper wire, metal compound wire
- Housing: thermoplastic, flame-retardant to UL 94 V-0

#### **Features**

- Wide operating voltage range 115 ... 420 V<sub>RMS</sub>
- Self-protected under abnormal overvoltage conditions
- Very high surge current ratings of 20 kA

# **Approvals**

■ UL

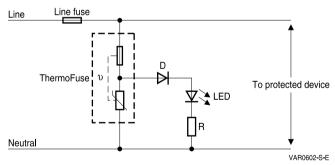
# **Applications**

- Air conditioner, refrigerator, TV, etc.
- Power meter, inverter, telecom equipment, etc.
- Transient voltage surge suppressors (TVSS)

#### **Delivery mode**

■ Bulk (standard)

## Typical applications



#### General technical data

Climatic category	to IEC 60068-1	40/85/56	
Operating temperature	to CECC 42 000	-40 + 85	°C
Storage temperature		-40 +125	°C
Electric strength	to CECC 42 000	≥ 2.5	kV <sub>RMS</sub>
Response time		< 25	ns



# ThermoFuse varistors, ETFV25 series



# Electrical specifications and ordering codes Maximum ratings ( $T_A$ = 85 °C)

Ordering code	Туре	$V_{RMS}$	$V_{DC}$	i <sub>max</sub>	$W_{max}$	P <sub>max</sub>
	(untaped)			(8/20 µs)	(2 ms)	
	SIOV-	V	V	Α	J	W
B72225T4111K101	ETFV25K115E4	115	150	20000	170	1.0
B72225T4131K101	ETFV25K130E4	130	170	20000	185	1.0
B72225T4141K101	ETFV25K140E4	140	180	20000	195	1.0
B72225T4151K101	ETFV25K150E4	150	200	20000	215	1.0
B72225T4171K101	ETFV25K175E4	175	225	20000	245	1.0
B72225T4211K101	ETFV25K210E4	210	270	20000	290	1.0
B72225T4231K101	ETFV25K230E4	230	300	20000	315	1.0
B72225T4251K101	ETFV25K250E4	250	320	20000	345	1.0
B72225T4271K101	ETFV25K275E4	275	350	20000	375	1.0
B72225T4301K101	ETFV25K300E4	300	385	20000	410	1.0
B72225T4321K101	ETFV25K320E4	320	420	20000	445	1.0
B72225T4351K101	ETFV25K350E4	350	460	20000	495	1.0
B72225T4381K101	ETFV25K385E4	385	505	20000	600	1.0
B72225T4421K101	ETFV25K420E4	420	560	20000	700	1.0

# Characteristics ( $T_A = 25$ °C)

Ordering code	Туре	$V_{v}$	$\Delta V_{v}$	V <sub>c,max</sub>	i <sub>c</sub>	C <sub>typ</sub>
-	(untaped)	(1 mA)	(1 mA)	(i <sub>c</sub> )		(1 kHz)
	SIOV-	V	%	V	Α	pF
B72225T4111K101	ETFV25K115E4	180	±10	300	150	2280
B72225T4131K101	ETFV25K130E4	205	±10	340	150	2010
B72225T4141K101	ETFV25K140E4	220	±10	360	150	1860
B72225T4151K101	ETFV25K150E4	240	±10	395	150	1740
B72225T4171K101	ETFV25K175E4	270	±10	455	150	1500
B72225T4211K101	ETFV25K210E4	330	±10	545	150	1245
B72225T4231K101	ETFV25K230E4	360	±10	595	150	1140
B72225T4251K101	ETFV25K250E4	390	±10	650	150	1050
B72225T4271K101	ETFV25K275E4	430	±10	710	150	945
B72225T4301K101	ETFV25K300E4	470	±10	775	150	870
B72225T4321K101	ETFV25K320E4	510	±10	840	150	810
B72225T4351K101	ETFV25K350E4	560	±10	910	150	750
B72225T4381K101	ETFV25K385E4	620	±10	1025	150	675
B72225T4421K101	ETFV25K420E4	680	±10	1120	150	630





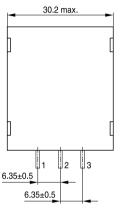
# Housed varistors

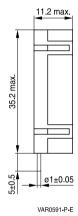
ETFV25

# ThermoFuse varistors, ETFV25 series

# **Dimensional drawings**



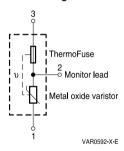




# Weight

Nominal diameter	V <sub>RMS</sub>	Weight
mm	V	g
25	115 420	13.3 16.3

# Lead configuration





# ThermoFuse varistors, ETFV25 series



# Reliability data

Test	Test methods/conditions	Requirement
Varistor voltage	The voltage between two terminals with the specified measuring current applied is called $V_{\rm V}$ (1 mA <sub>DC</sub> @ 0.2 2 s).	To meet the specified value
Clamping voltage	The maximum voltage between two terminals with the specified standard impulse current (8/20 µs) applied.	To meet the specified value
Surge current derating, 8/20 μs	CECC 42 000, test C 2.1 100 surge currents (8/20 µs), unipolar, interval 30 s, amplitude corresponding to derating curve for 100 impulses at 20 µs	I∆V/V (1 mA)I ≤10% (measured in direction of surge current) No visible damage
Surge current derating, 2 ms	CECC 42 000, test C 2.1 100 surge currents (2 ms), unipolar, interval 120 s, amplitude corresponding to derating curve for 100 impulses at 2 ms	I∆V/V (1 mA)I ≤10% (measured in direction of surge current) No visible damage
Abnormal overvoltage test	UL1449, limited current abnormal overvoltage test. Apply a high AC voltage to ThermoFuse varistor, the amplitude of overvoltage and current limit will be adopted from UL1449 general instruction in section 37. The specimen will be tested on a softwood surface covered with a double layer of white tissue paper. The specimen is to be loosely draped with a double layer of cheesecloth.  The cheesecloth shall cover openings where flame, molten or other particles may be expelled as a result of the test. The test result will be visually inspected.	Any of these phenomena shall not be observed, or this specimen will be judged as failed part.  1. Emission of flame, molten metal, glowing or flaming particles through any openings (pre-existed or created as a result of the test) in the product.  2. Charring, glowing, or flaming of the supporting surface, tissue paper, or cheesecloth.  3. Ignition of the enclosure.  4. Creation of any openings in the enclosure that result in accessibility of live parts, when judged in accordance with accessibility of live parts, UL1449 section 13.





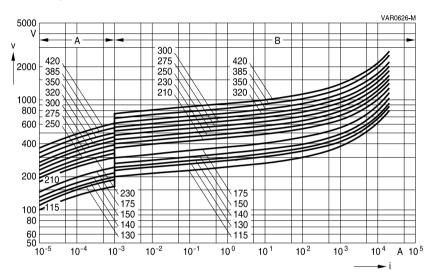
# Housed varistors

ETFV25

# ThermoFuse varistors, ETFV25 series

#### v/i characteristics

v = f (i) for explanation of the characteristics refer to "General technical information", chapter 1.6.3 A = Leakage current, B = Protection level } for worst-case varistor tolerances



SIOV-ETFV25 ... E4



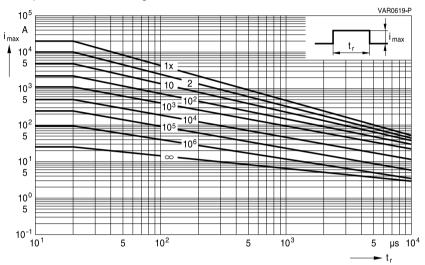
# ThermoFuse varistors, ETFV25 series



# **Derating curves**

Maximum surge current  $i_{max} = f(t_r, pulse train)$ 

For explanation of the derating curves refer to "General technical information", section 1.8.1



SIOV-ETFV25 ... E4





## **Cautions and warnings**

#### General

- EPCOS metal oxide varistors are designed for specific applications and should not be used for purposes not identified in our specifications, application notes and data books unless otherwise agreed with EPCOS during the design-in-phase.
- Ensure suitability of SIOVs through reliability testing during the design-in phase. SIOVs should be evaluated taking into consideration worst-case conditions.
- 3. For applications of SIOVs in line-to-ground circuits based on various international and local standards there are restrictions existing or additional safety measures required.

## Storage

- 1. Store SIOVs only in original packaging. Do not open the package before storage.
- 2. Storage conditions in original packaging:

Storage temperature:  $-25~^{\circ}\text{C}$  ... +45  $^{\circ}\text{C}$ ,

Relative humidity: <75% annual average,

<95% on maximum 30 days a year.

Dew precipitation: Is to be avoided.

- 3. Avoid contamination of an SIOV's surface during storage, handling and processing.
- Avoid storage of SIOVs in harmful environments that can affect the function during long-term operation (examples given under operation precautions).
- 5. The SIOV type series should be soldered within the time specified:

SIOV-S, -Q, -LS 24 months ETFV and SFS types 12 months.

### Handling

- 1. SIOVs must not be dropped.
- 2. Components must not be touched with bare hands. Gloves are recommended.
- Avoid contamination of the surface of SIOV electrodes during handling, be careful of the sharp edge of SIOV electrodes.

# Soldering (where applicable)

- 1. Use rosin-type flux or non-activated flux.
- 2. Insufficient preheating may cause ceramic cracks.
- 3. Rapid cooling by dipping in solvent is not recommended.
- 4. Complete removal of flux is recommended.



Housed varistors	ETFV25
nouseu varistors	EIFV23

### ThermoFuse varistors, ETFV25 series



# Mounting

- Potting, sealing or adhesive compounds can produce chemical reactions in the SIOV ceramic that will degrade the component's electrical characteristics.
- 2. Overloading SIOVs may result in ruptured packages and expulsion of hot materials. For this reason SIOVs should be physically shielded from adjacent components.

## Operation

- 1. Use SIOVs only within the specified temperature operating range.
- 2. Use SIOVs only within the specified voltage and current ranges.
- Environmental conditions must not harm SIOVs. Use SIOVs only in normal atmospheric conditions. Avoid use in the presence of deoxidizing gases (chlorine gas, hydrogen sulfide gas, ammonia gas, sulfuric acid gas etc), corrosive agents, humid or salty conditions. Avoid contact with any liquids and solvents.



### Important notes

The following applies to all products named in this publication:

- 1. Some parts of this publication contain statements about the suitability of our products for certain areas of application. These statements are based on our knowledge of typical requirements that are often placed on our products in the areas of application concerned. We nevertheless expressly point out that such statements cannot be regarded as binding statements about the suitability of our products for a particular customer application. As a rule, EPCOS is either unfamiliar with individual customer applications or less familiar with them than the customers themselves. For these reasons, it is always ultimately incumbent on the customer to check and decide whether an EPCOS product with the properties described in the product specification is suitable for use in a particular customer application.
- 2. We also point out that in individual cases, a malfunction of electronic components or failure before the end of their usual service life cannot be completely ruled out in the current state of the art, even if they are operated as specified. In customer applications requiring a very high level of operational safety and especially in customer applications in which the malfunction or failure of an electronic component could endanger human life or health (e.g. in accident prevention or lifesaving systems), it must therefore be ensured by means of suitable design of the customer application or other action taken by the customer (e.g. installation of protective circuitry or redundancy) that no injury or damage is sustained by third parties in the event of malfunction or failure of an electronic component.
- 3. The warnings, cautions and product-specific notes must be observed.
- 4. In order to satisfy certain technical requirements, some of the products described in this publication may contain substances subject to restrictions in certain jurisdictions (e.g. because they are classed as hazardous). Useful information on this will be found in our Material Data Sheets on the Internet (www.epcos.com/material). Should you have any more detailed questions, please contact our sales offices.
- 5. We constantly strive to improve our products. Consequently, the products described in this publication may change from time to time. The same is true of the corresponding product specifications. Please check therefore to what extent product descriptions and specifications contained in this publication are still applicable before or when you place an order. We also reserve the right to discontinue production and delivery of products. Consequently, we cannot guarantee that all products named in this publication will always be available. The aforementioned does not apply in the case of individual agreements deviating from the foregoing for customer-specific products.
- Unless otherwise agreed in individual contracts, all orders are subject to the current version of the "General Terms of Delivery for Products and Services in the Electrical Industry" published by the German Electrical and Electronics Industry Association (ZVEI).
- 7. The trade names EPCOS, BAOKE, Alu-X, CeraDiode, CSMP, CSSP, CTVS, DeltaCap, DigiSiMic, DSSP, MiniBlue, MiniCell, MKK, MLSC, MotorCap, PCC, PhaseCap, PhaseCube, PhaseMod, PhiCap, SIFERRIT, SIFI, SIKOREL, SilverCap, SIMDAD, SiMic, SIMID, SineFormer, SIOV, SIP5D, SIP5K, ThermoFuse, WindCap are trademarks registered or pending in Europe and in other countries. Further information will be found on the Internet at www.epcos.com/trademarks.