

Rev. V10

Features

- Attenuation: 0.5 dB Steps to 15.5 dB
- Low DC Power Consumption
- Small Footprint, JEDEC Package
- Integral TTL Driver
- 50 ohm Impedance
- Test Boards are Available
- Tape and Reel Packaging Available
- CSP-1 Package

Description

M/A-COM's AT90-0283 is a GaAs FET 5-bit digital attenuator with integral TTL driver. Step size is 0.5 dB providing a 15.5 dB total attenuation range. This device is in an PQFN plastic surface mount package. AT90-0283 is ideally suited for use where accuracy, fast speed, very low power consumption and low costs are required.

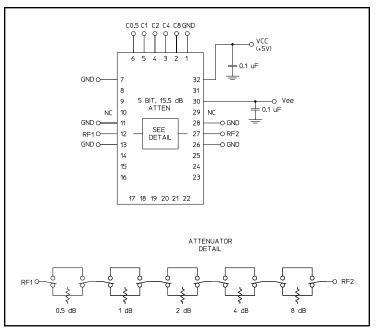
Ordering Information

1

Part Number	Package
AT90-0283	Bulk Packaging
AT90-0283TR	1000 piece reel
AT90-0283-TB	Sample Test Board

Note: Reference Application Note M513 for reel size information.

Functional Schematic



Pin Configuration¹

Pin No.	Function	Pin No.	Function
1	GND	17	NC
2	C8	18	NC
3	C4	19	NC
4	C2	20	NC
5	C1	21	NC
6	C0.5	22	NC
7	GND	23	NC
8	NC	24	NC
9	NC	25	NC
10	NC ²	26	GND
11	GND	27	RF2
12	RF1	28	GND
13	GND	29	NC ²
14	NC	30	-Vee
15	NC	31	NC
16	NC	32	+Vcc

 The exposed pad centered on the package bottom must be connected to RF and DC ground. (For PQFN Packages)
 Pins 10 & 29 must be isolated

2. Plins 10 & 29 must be isolated

ADVANCED: Data Sheets contain information regarding a product M/A-COM Technology Solutions is considering for development. Performance is based on target specifications, simulated results, and/or prototype measurements. Commitment to develop is not guaranteed. **PREJ IMINARY**: Data Sheets contain information regarding a product M/A-COM Technology. North America Tel: 800.366.2266
 Europe Tel: +353.21.244.6400
 India Tel: +91.80.4155721
 Visit www.macomtech.com for additional data sheets and product information.

PRELIMINARY: Data Sheets contain information regarding a product M/A-COM Technology Solutions has under development. Performance is based on engineering tests. Specifications are typical. Mechanical outline has been fixed. Engineering samples and/or test data may be available. Commitment to produce in volume is not guaranteed.



Rev. V10

Electrical Specifications: $T_A = 25^{\circ}C$, $Z_0 = 50\Omega$

Parameter	Test Conditions	Frequency	Units	Min	Тур	Max
Insertion Loss	—	DC - 3.5 GHz dB -		_	2.8	3.2
Attenuation Accuracy	Individual Bits 0.5-1-4-8 dB Individual Bit 2 dB Any Combination of Bits 1 to 15.5 dB	DC - 3.5 GHz DC - 3.5 GHz DC - 3.5 GHz DC - 3.5 GHz	dB dB dB			\pm (.3 +5% of atten setting) \pm (.4 +10% of atten setting) \pm (.5 +7% of atten setting)
VSWR	Full Range	DC - 3.5 GHz	Ratio		1.6:1	1.8:1
Switching Speed	Switching Speed 50% Cntl to 90%/10% RF 10% to 90% or 90% to 10%		ns ns		75 20	150 50
1 dB Compression		50 MHz dBm — 0.5 - 3.5 GHz dBm —		+21 +29		
Input IP ₃	Two-tone inputs up to +5 dBm	50 MHz 0.5-3.5 GHz	dB dB		+35 +48	—
Vcc Vee	_	_	V V	4.75 -8.0	5.0 -5.0	5.25 -4.75
V _{IL} V _{IH}	LOW-level input voltage HIGH-level input voltage	_	V V	0.0 2.0	_	0.8 5.0
lin (Input Leakage Current)	Vin = V _{CC} or GND	_	uA	-1.0	—	1.0
Icc (Quiescent Supply Current)	Vcntrl = V _{CC} or GND	_	uA		250	400
∆lcc (Additional Supply Current Per TTL Input Pin)	V_{CC} = Max, Vcntrl = V_{CC} - 2.1 V	_	mA	_	_	1.0
IEE	VEE min to max, Vin = V_{IL} or V_{IH}	—	mA	-1.0	-0.2	—
Thermal Resistance θ jc	—	_	°C/W	_	15	_

ADVANCED: Data Sheets contain information regarding a product M/A-COM Technology Solutions is considering for development. Performance is based on target specifications, simulated results, and/or prototype measurements. Commitment to develop is not guaranteed. PRELIMINARY: Data Sheets contain information regarding a product M/A-COM Technology Solutions has under development. Performance is based on engineering tests. Specifications are typical. Mechanical outline has been fixed. Engineering samples and/or test data may be available. Commitment to produce in volume is not guaranteed.

Visit www.macomtech.com for additional data sheets and product information.



Rev. V10

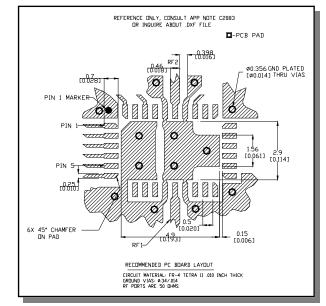
Absolute Maximum Ratings ^{3,4}

Parameter	Absolute Maximum	
Max. Input Power 0.05 GHz 0.5 - 3.5 GHz	+27 dBm +34 dBm	
V _{cc}	$-0.5 V \le V_{CC} \le +7.0 V$	
V _{EE}	$-8.5 \text{V} \leq \text{V}_{\text{EE}} \leq +0.5 \text{V}$	
V _{CC} - V _{EE}	$-0.5 V \leq V_{CC} - V_{EE} \leq 14.5 V$	
Vin⁵	$-0.5 \text{V} \leq \text{Vin} \leq \text{V}_{\text{CC}} + 0.5 \text{V}$	
Operating Temperature	-40°C to +85°C	
Storage Temperature	-65°C to +125°C	

3. Exceeding any one or combination of these limits may cause permanent damage to this device.

- 4. M/A-COM does not recommend sustained operation near these survivability limits.
- 5. Standard CMOS TTL interface, latch-up will occur if logic signal is applied prior to power supply.

Recommended PCB Configuration⁶



 Application Note C2083 is available on line at www.macom.com

Handling Procedures

Please observe the following precautions to avoid damage:

Static Sensitivity

Gallium Arsenide Integrated Circuits are sensitive to electrostatic discharge (ESD) and can be damaged by static electricity. Proper ESD control techniques should be used when handling these devices.

Moisture Sensitivity

The MSL rating for this part is defined as Level 2 per IPC/JEDEC J-STD-020. Parts shall be stored and/or baked as required for MSL Level 2 parts.

Truth Table (Digital Attenuator)

C8	C4	C2	C1	C0.5	Attenuation
0	0	0	0	0	Loss, Reference
0	0	0	0	1	0.5 dB
0	0	0	1	0	1.0 dB
0	0	1	0	0	2.0 dB
0	1	0	0	0	4.0 dB
1	0	0	0	0	8.0 dB
1	1	1	1	1	15.5 dB

0 = TTL Low; 1 = TTL High

- North America Tel: 800.366.2266
 Europe Tel: +353.21.244.6400
 India Tel: +91.80.4155721
 China Tel: +86.21.2407.1588
- Visit www.macomtech.com for additional data sheets and product information.

PRELIMINARY: Data Sheets contain information regarding a product M/A-COM Technology Solutions has under development. Performance is based on engineering tests. Specifications are typical. Mechanical outline has been fixed. Engineering samples and/or test data may be available. Commitment to produce in volume is not guaranteed.

³

ADVANCED: Data Sheets contain information regarding a product M/A-COM Technology Solutions is considering for development. Performance is based on target specifications, simulated results, and/or prototype measurements. Commitment to develop is not guaranteed. PRELIMINARY: Data Sheets contain information regarding a product M/A-COM Technology

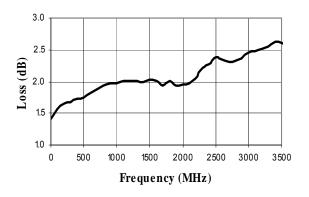
M/A-COM Technology Solutions Inc. and its affiliates reserve the right to make changes to the product(s) or information contained herein without notice.

AT90-0283

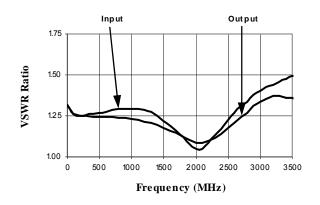
Digital Attenuator 15.5 dB, 5-Bit, TTL Driver, DC-3.5 GHz

Typical Performance Curves

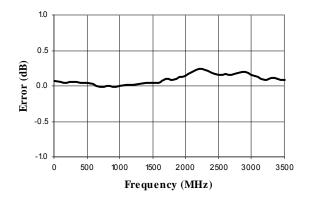
Insertion Loss



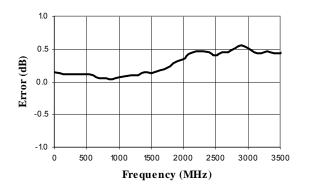
VSWR @ Insertion Loss



Attenuation Error, 0.5 dB Bit



Attenuation Error, 2 dB Bit

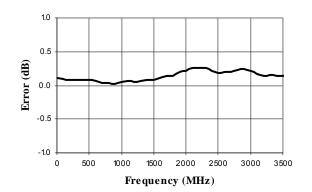


4

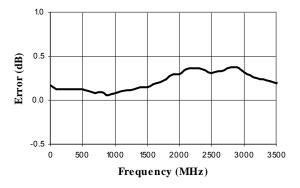
ADVANCED: Data Sheets contain information regarding a product M/A-COM Technology Solutions is considering for development. Performance is based on target specifications, simulated results, and/or prototype measurements. Commitment to develop is not guaranteed. PRELIMINARY: Data Sheets contain information regarding a product M/A-COM Technology Solutions has under development. Performance is based on annine product M/A-COM Technology Solutions has under development.

PRELIMINARY: Data Sheets contain information regarding a product M/A-COM Technology Solutions has under development. Performance is based on engineering tests. Specifications are typical. Mechanical outline has been fixed. Engineering samples and/or test data may be available. Commitment to produce in volume is not guaranteed.

Attenuation Error, 1 dB Bit



Attenuation Error, 4 dB Bit



 • North America Tel: 800.366.2266
 • Europe Tel: +353.21.244.6400

 • India Tel: +91.80.4155721
 • China Tel: +86.21.2407.1588

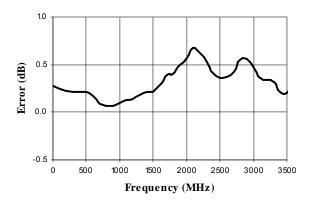
Visit www.macomtech.com for additional data sheets and product information.



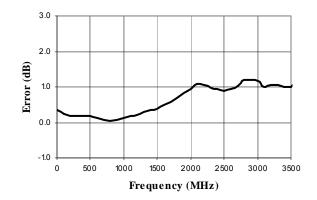


Typical Performance Curves

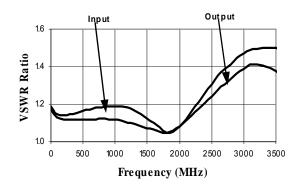
Attenuation Error, 8 dB Bit



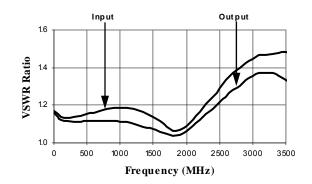
Attenuation Error, Max. Attenuation



VSWR, 0.5 dB Bit



VSWR, 1 dB Bit



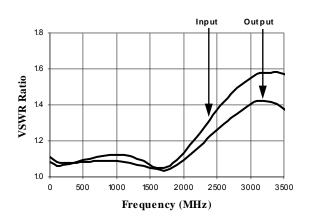
ADVANCED: Data Sheets contain information regarding a product M/A-COM Technology Solutions is considering for development. Performance is based on target specifications, simulated results, and/or prototype measurements. Commitment to develop is not guaranteed. **PRELIMINARY:** Data Sheets contain information regarding a product M/A-COM Technology Solutions has under development. Performance is based on engineering tests. Specifications are typical. Mechanical outline has been fixed. Engineering samples and/or test data may be available. Commitment to produce in volume is not guaranteed.
 North America
 Tel: 800.366.2266
 Europe
 Tel: +353.21.244.6400

 India
 Tel: +91.80.4155721
 China
 Tel: +86.21.2407.1588

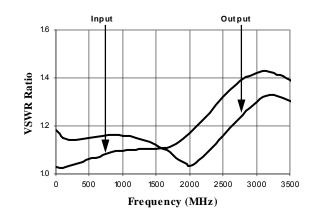
Visit www.macomtech.com for additional data sheets and product information.

Typical Performance Curves

VSWR, 2 dB Bit

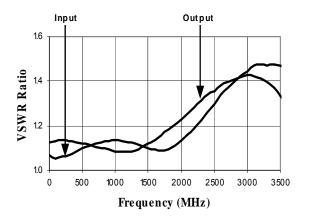


VSWR, 4 dB Bit

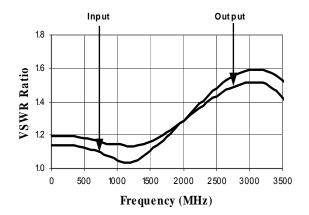


VSWR, 8 dB Bit

6



VSWR, Maximum Attenuation



ADVANCED: Data Sheets contain information regarding a product M/A-COM Technology Solutions is considering for development. Performance is based on target specifications, simulated results, and/or prototype measurements. Commitment to develop is not guaranteed. PRELIMINARY: Data Sheets contain information regarding a product M/A-COM Technology Solutions has under development. Performance is based on engineering tests. Specifications are typical. Mechanical outline has been fixed. Engineering samples and/or test data may be available. Commitment to produce in volume is not guaranteed.

• North America Tel: 800.366.2266 • Europe Tel: +353.21.244.6400 • India Tel: +91.80.4155721 • China Tel: +86.21.2407.1588

Visit www.macomtech.com for additional data sheets and product information.

M/A-COM Technology Solutions Inc. and its affiliates reserve the right to make

changes to the product(s) or information contained herein without notice.



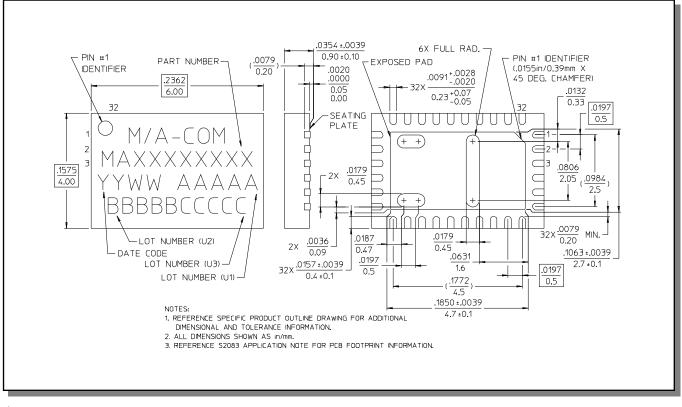
AT90-0283



Digital Attenuator 15.5 dB, 5-Bit, TTL Driver, DC-3.5 GHz

Rev. V10

CSP-1, 4 x 6 mm, 32-lead PQFN[†]



[†] Reference Application Note M538 for lead-free solder reflow recommendations.

7

North America Tel: 800.366.2266
 Europe Tel: +353.21.244.6400
 India Tel: +91.80.4155721
 China Tel: +86.21.2407.1588

Visit www.macomtech.com for additional data sheets and product information.

ADVANCED: Data Sheets contain information regarding a product M/A-COM Technology Solutions is considering for development. Performance is based on target specifications, simulated results, and/or prototype measurements. Commitment to develop is not guaranteed. **PRELIMINARY:** Data Sheets contain information regarding a product M/A-COM Technology Solutions has under development. Performance is based on engineering tests. Specifications are typical. Mechanical outline has been fixed. Engineering samples and/or test data may be available. Commitment to produce in volume is not guaranteed.