CISSOID The SOI design Specialists

CHT-LDOS

Preliminary datasheet Version 1.0 (05/2006)

High-Temperature, 2.5V; 3.3V; 5V; 5.5V; 9V; 10V; 12V; 13V or 15V, 1A, Low-Dropout SOI-CMOS Voltage Regulator for symmetrical voltage applications.

General Description

The CHT-LDOS is a 1A, low-dropout linear voltage regulator compatible with high-temperature environments. Typical operation temperature range extends from -30 °C to 225 °C.

The circuit is stable throughout the whole temperature range and under a large choice of capacitive loads.

The minimum dropout voltage (V_{in} - V_{out}) is 2V with a 1A load current at 225 °C and 1V for load currents lower than 400mA. The dropout voltage can span from 1 Volts to 20 Volts⁽¹⁾.

The circuit is a one-die solution.

CHT-LDOS is available in die and packages (currently TO-3 and TO-254) on demand.

Related documents:

- AN-06016: "Selecting correct CISSOID regulator depending on your application"
- AN-06002: "Voltage regulator shortcircuit protection and associated potential startup problem".

Applications

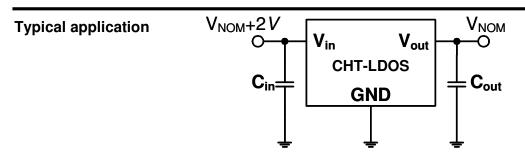
Power supplies for high-temperature electronic systems used in Well logging, Automotive, Aeronautics or Aerospace applications.

Features

- 1V to 20V dropout Voltage @400mA⁽¹⁾
- 2V to 20V dropout Voltage @1A⁽¹⁾
- Max 1A output current @ 225 ℃
- 60dB input ripple rejection (0-100Hz)
- C_{load} from 100nF to 1000 μ F, large ESR range
- Available on die or in custom package on demand. (3-pins compatible)
- Stand-by mode available. (4-pins)
- Tungsten interconnects for long-term reliability
- The start-up is operative over the whole temperature range
- Latch-up free

Available voltages:

•	CHT-LDOS-025:	2.5V
•	CHT-LDOS-033:	3.3V
•	CHT-LDOS-050:	5.0V
•	CHT-LDOS-055:	5.5V
•	CHT-LDOS-090:	9.0V
•	CHT-LDOS-100:	10.0V
•	CHT-LDOS-120:	12.0V
•	CHT-LDOS-130:	13.0V
•	CHT-LDOS-150:	15.0V



Absolute Maximum Ratings

Operating Conditions

Supply Voltage Vin Junction Temperature⁽²⁾ (Tj) Power dissipation ⁽³⁾ -0.3V...40V 315℃ Supply Voltage Junction temperature Power Dissipation ⁽³⁾ 1V to 20V dropout⁽¹⁾
-30 ℃ to 225 ℃

ESD Rating (expected)

Human Body Model

>1kV

Electrical Characteristics

Following table is relative to the 5V mode (CHT-LDOS-050). For other nominal voltage, see notes under this table.

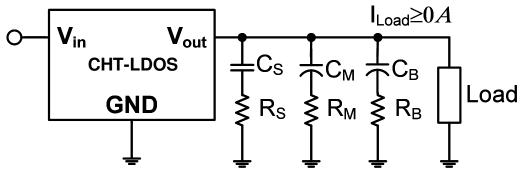
Vin = Vout + 2V

Parameter	Condition	Min	Тур	Max	Units	note
Output voltage	I _L =10mA	-2	0	2	%	
accuracy	-30 °C <tj <225="" td="" °c<=""><td></td><td></td><td></td><td></td><td></td></tj>					
Output voltage T°	I _L =10mA	0	40	80	ppm	(4)
drift	25℃ <tj <225℃<="" td=""><td></td><td></td><td></td><td></td><td></td></tj>					
Output voltage line	dropout=2V to 15V	-1		1	mV/V	(5)
regulation	I _L =60mA, -30 °C <tj <225="" td="" °c<=""><td></td><td></td><td></td><td></td><td></td></tj>					
Output voltage load	I _L =10mA to 1A @2V dropout		0.04	0.1	V/A	(6)
regulation	-30 ℃ <tj <225="" td="" ℃<=""><td></td><td></td><td></td><td></td><td></td></tj>					
(i.e. R _{out})						
(Vin-Vout)	I _L ≤400mA, -30 °C <tj <225="" td="" °c<=""><td>1</td><td></td><td></td><td>V</td><td></td></tj>	1			V	
(droupout)	I _L =1A, -30℃ <tj <225℃<="" td=""><td>2</td><td></td><td></td><td>V</td><td></td></tj>	2			V	
Quiescent Ground	0 < I _L <1A				mA	(7)
Pin current	-30℃		3.2			
	225℃		2.9			
Power supply	f=0Hz100Hz	tbd			dB	(8)
rejection ratio	I _{load} =100mA					
Foldback current			2.5		Α	
Short-circuit current	20℃ <tj <225℃<="" td=""><td></td><td>300</td><td></td><td>mA</td><td></td></tj>		300		mA	
Output noise	10Hz-10kHz		tbd		μV_{RMS}	
	I _L =100mA, -30 ℃ <tj< td=""><td></td><td></td><td></td><td></td><td></td></tj<>					
	<225℃					

Notes:

- (1) Vin max=30V
- (2) Above 225 °C (T_j), a minimum load current of few mA could be required.
- (3) Max Power dissipation depends on packaging. CHT-LDOS in TO-3 or TO-254 packages presents a "junction-to-case" thermal resistance of maximum 5 °C/W (Rth).
- (4) ppm are defined as [d(Vout)/d(T)]/Vout. For 5V mode, 40ppm corresponds to $200\mu V/^{\circ}C$.
- (5) Defining " \mathbf{x} " as the nominal voltage, the line regulation is better than $\mathbf{x}/5$ mV/V.
- (6) This includes the packaging parasitic resistor.
- (7) Defining "x" as the nominal voltage, the typical quiescent current at 2V dropout can be approximated as 2.8+x/13 mA @ -30 ℃ and 2.5+x/13 mA at 225 ℃.
- (8) Defining "x" as the nominal voltage, the minimum power supply rejection ratio is ...(tbd)....

Output Load, recommended specifications



Resistances in series with capacitors represent the internal ESR of these capacitors.

For large capacitors:

 $C_{B} = 0 \text{ to } 1000 \mu\text{F}$

 $R_B = 0.2 \text{ to } \infty \Omega$ For medium capacitors:

 $C_M = 0$ to $6\mu F$

 $R_M=0.1$ to 1 Ω

For small Capacitors:

 C_{S} = 100n to 220nF

 $R_S=10m$ to 50m Ω

Start-up conditions

The start-up is operative over the whole temperature range.

Refer to our application note for more details when using symmetrical voltages.

- AN-06016: "Selecting correct CISSOID regulator depending on your application"
- AN-06002: "Voltage regulator short-circuit protection and associated potential startup problem".

Measurements (CHT-LDOS-150)

Note: Temperatures hereafter are ambient temperatures, not junction temperatures.

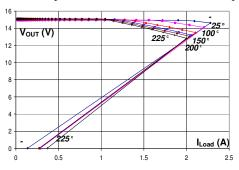


Figure 1: Vout vs. ILoad @ 2V dropout

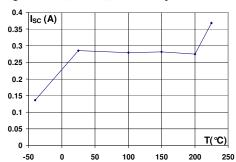


Figure 3: Typical short-circuit current vs. T°

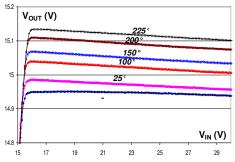


Figure 5: V_{out} vs. V_{in} over T°

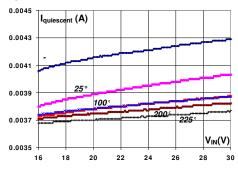


Figure 7: $I_{Quiescent}$ vs. V_{in} over T°

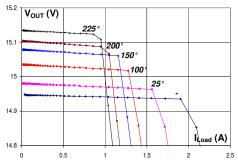


Figure 2: Zoom on figure 1

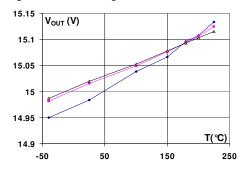


Figure 4: V_{out} vs. T° (2V dropout, 3 samples)

Tbd Should be very similar to CHT-LDO datasheet

Figure 6: Input ripple rejection

Tbd Should be very similar to CHT-LDO datasheet

Figure 8: $S_{Vout}(V^2/Hz)$ @25°C, $I_{Load}=100mA$

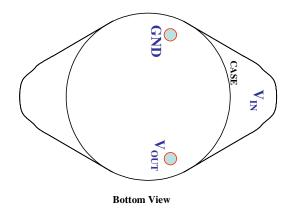
Tbd Should be very similar to CHT-LDO datasheet

Figure 9: Typical max load current over T° vs. dropout

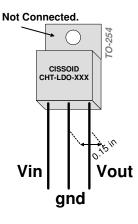
AC rejection, noise and maximum load current vs. dropout measurements have not been performed yet on CHT-LDOS family. However, based on simulation results, measurements result should be very similar to those presented in our CHT-LDO family datasheet.

Available packaging and pinout.

TO-3: (Bottom View)



TO-254:



Contact & Ordering

CISSOID S.A. Chemin du Cyclotron 6 1348 Louvain-la-Neuve Belgium

Product Reference: CHT-LDOS-XXX-YYYY

XXX= Output voltage. Example: 3.3V=033; 5V =050; 15V=150 YYYY=Package. TO3 or TO254 or DIE

Ex: CHT-LDOS-050-TO3 = 5V voltage regulator with TO3 package

Disclaimer

Neither CISSOID, nor any of its directors, employees or affiliates make any representations or extend any warranties of any kind, either express or implied, including but not limited to warranties of merchantability, fitness for a particular purpose, and the absence of latent or other defects, whether or not discoverable. In no event shall CISSOID, its directors, employees and affiliates be liable for direct, indirect, special, incidental or consequential damages of any kind arising out of the use of its circuits and their documentation, even if they have been advised of the possibility of such a damage. The circuits are provided "as is". CISSOID has no obligation to provide maintenance, support, updates, or modifications.