

GENERAL DESCRIPTION

The CM8562B is a low cost linear regulator designed to provide a desired output voltage or termination voltage for various applications by converting voltage supplies ranging from 1V to 6.0V. The desired output voltage could be programmable by two external voltage divider resistors.

The CM8562B is capable of sourcing or sinking up to 1.8A of current while regulating an output VOUT voltage to within 2%(DDR-I), 3%(DDR-II) or less .

The CM8562B provides low profile 8-pin SOIC package to save system space.

FEATURES

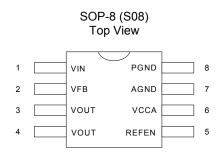
- ◆ Ideal for DDR-I \ DDR-II and DDR-III
- 8-pin SOIC w/ power pad package, 5-Lead SOT-252 package
- ◆ 2 ways to adjust the output, VOUT with VFB pin
- ♦ Source and sink up to 1.8A, no heat sink required
- ♦ Integrated power MOSFETs
- Programmable output voltage by external resistors
- ◆ Output voltage could go down to 0.6V
- ♦ Iccq at VCCA less than 500uA
- ◆ Current limit protection and Short Circuit protection
- Thermal shutdown protection
- ♦ Shutdown for standby or suspend mode operation
- Minimum external components

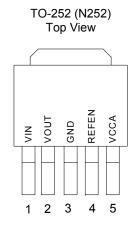
APPLICATIONS

- Mother Board
- PCI/AGP Graphics
- ♦ Game/ Play Station
- Set Top Box

- ◆ IPC
- ◆ SCSI-III Bus terminator

PIN CONFIGURATION







PIN DESCRIPTION

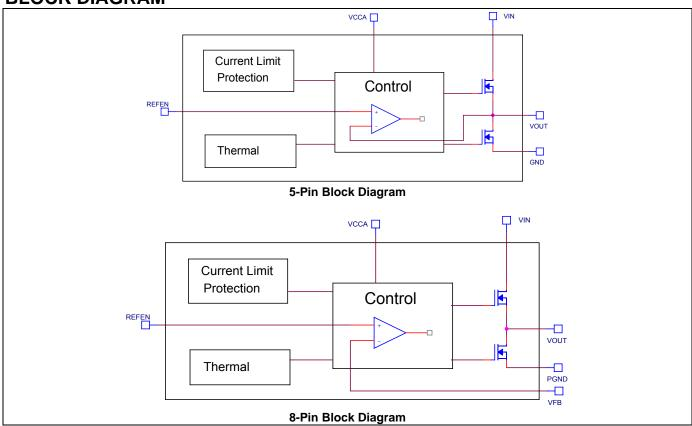
Pin No.		Cumbal	Deceriation	Operating Rating					
5-Lead	8-Pin	Symbol	Description	Min.	Тур.	Max.	Unit		
1	1	VIN	Input Power	1	2.5/1.8/1.5	6	V		
	2	VFB	Feedback node for the V _{OUT}			6	V		
2	3,4	VOUT	Output Voltage			6	٧		
4	5	REFEN	Reference Voltage Input and Chip Enable			VCCA-1.9	٧		
5	6	VCCA	Voltage supply for internal circuits			6	V		
3	7	AGND	Analog Ground						
	8	PGND	Power Ground						

ORDERING INFORMATION

Part Number	Temperature Range	Package
CM8562BIS	-40°C to 85°C	8-Pin SOP (S08)
CM8562BIN252	-40℃ to 85℃	5-Lead TO-252 (N252)
CM8562BGIS*	-40℃ to 85℃	8-Pin SOP (S08)
CM8562BGIN252*	-40℃ to 85℃	5-Lead TO-252 (N252)

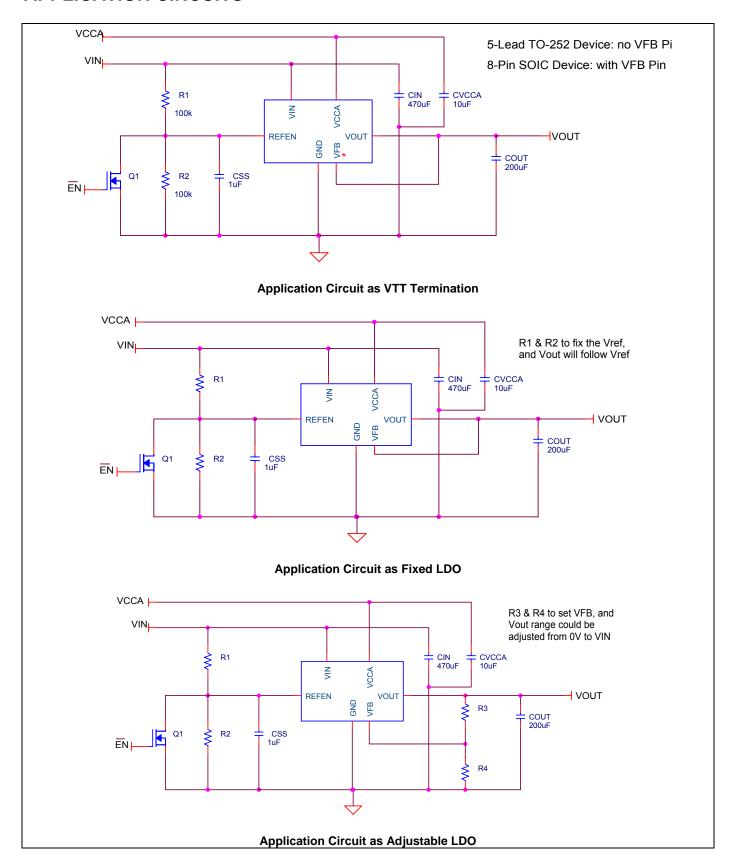
*Note: G: Suffix for Pb Free Product

BLOCK DIAGRAM





APPLICATION CIRCUITS



CM8562B

1.8A SINK & SOURCE ADJUSTABLE LINEAR REGULATOR

ABSOLUTE MAXIMUM RATINGS

Absolute maximum ratings are those values beyond which the device could be permanently damaged.

VIN, VCCA, VFB	7V	Lead Temperature (Soldering, 5 sec)	260°C
Output RMS Current, Source or Sink	1.8A	Thermal Resistance(θ JC)	. 14°C/W (PSOP-8)
Storage Temperature65°C to 125°C	;	Thermal Resistance(θ _{JC})	8°C/W (TO-252)
		Thermal Resistance(θ , λ)	75°C/W

ELECTRICAL CHARACTERISTICS (Unless otherwise stated, these specifications apply T_A=25°C; VIN=+2.5V and VCCA=+3.3V, VREFEN=1.25V) maximum ratings are stress ratings only and functional device operation is not implied. (Note 1)

	D	T 0				
Symbol	Parameter	Test Conditions	Min.	Тур.	Max.	Unit
Vos	Output Offset Voltage	I _{OUT} =0A (Note 2)	-20		20	mV
I _{OP}	Operating Current at VIN	No load, Cout=200uF			1	mA
	Lood Downlotter (DDD I/II)	I _L : 0A -> 1.8A		0.8/1.2	2/3	%
$ \Delta V_{LOAD} $	Load Regulation (DDR I/II)	I _L : 0A -> -1.8A		0.8/1.2	2/3	%
		VCCA>VOUT+1.9V lout=1.8A		0.3	0.4	V
V _{DROPOUT}	Dropout Voltage	VCCA>VOUT+1.9V lout=1.5A		0.2	0.25	V
Iccq	Quiescent Current at V _{CCA}	At Room Temp.		190	230	μA
I _{SHDN}	Current in Shutdown Mode	REFEN<0.2V, R _L = 10 Ohm		90	110	μΑ
V _{IN}	Input Voltage Range (Note 3)	No Load	1	2.5/1.8	6	V
V_{CCA}	Input Voltage Range (Note 3)	R _L = 10 Ohm	3.15	3.3	6	V
SHORT CIRC	UIT PROTECTION					
I _{LIMIT}	Current Limit			5		Α
I _{SC,VIN}	Short Current	Sinking	2			Α
I _{SC,GND}	Short Current	Sourcing	2			Α
OVER THERM	MAL PROTECTION					
THSD	Thermal Shutdown Temperature	3.15V<=VCCA<=6V	110	125	135	$^{\circ}\mathbb{C}$
	Thermal Shutdown Hysteresis		25	30	35	$^{\circ}\mathbb{C}$
REFEN FUNC	TION					
	REFEN Threshold	VREFEN < VIN VREFEN < VCCA – 1.9V	0.4	0.5	0.6	V

Note 1: Limits are guaranteed by 100% testing, sampling, or correlation with worst case test conditions

Note 2: VOS = VREFEN - VOUT

Note 3: Keep VCCA >= VIN and VCCA >= VREFEN + 1.9V on operation power on and power off sequences

Note 4: Guaranteed by design, not 100% test



FUNCTIONAL DESCRIPTION

The CM8562B is a linear regulator that is capable of sinking and sourcing 1.8A of current without an external heat sink.

The CM8562B integrates power MOSFETs that are capable of source and sink 1.8A of current while maintaining excellent voltage regulation. The output voltage can be regulated within 3% or less by using the external feedback. Separate voltage supply inputs have been added to fit applications with various power supplies for the databus and power buses.

OUTPUTS

The output voltage pins (VOUT) are tied to the databus, address, or clock lines via an external inductor. Output voltage is determined by the VIN.

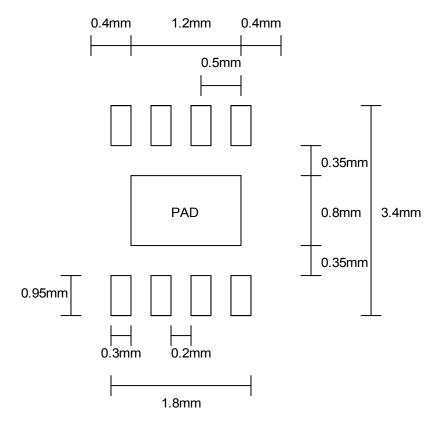
INPUTS

The input voltage pins (VIN) determine the output voltages (VOUT). At CM8562B, the desired output voltage could be programmable by two external voltage divider resistors. VIN is suggested to connect to VDDQ of memory module for better tracking with memory VDDQ.

OTHER SUPPLY VOLTAGES

VCCA provide the voltage supply to the logic section and internal error amplifiers of CM8562B.

IC Package Layout Dimension

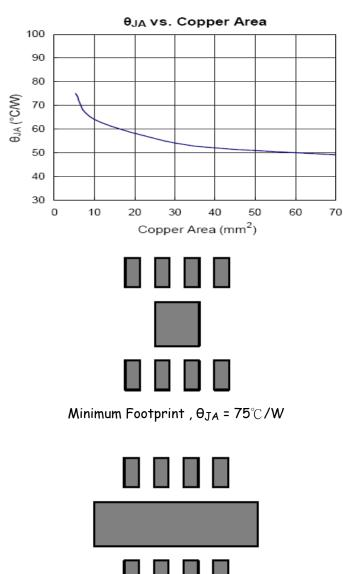


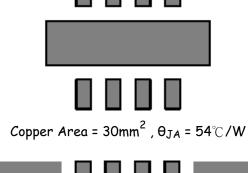
PS. Tolerance ±0.1mm

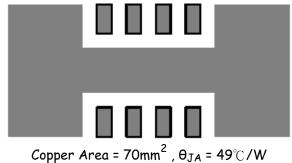


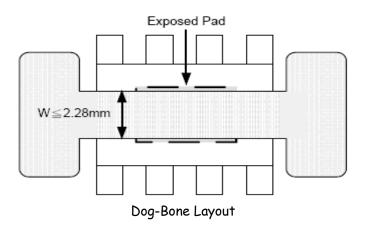
DIFFERENT HEATSINK AREA

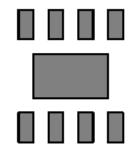
Thermal Resistance vs. Different Cooper Area Layout Design












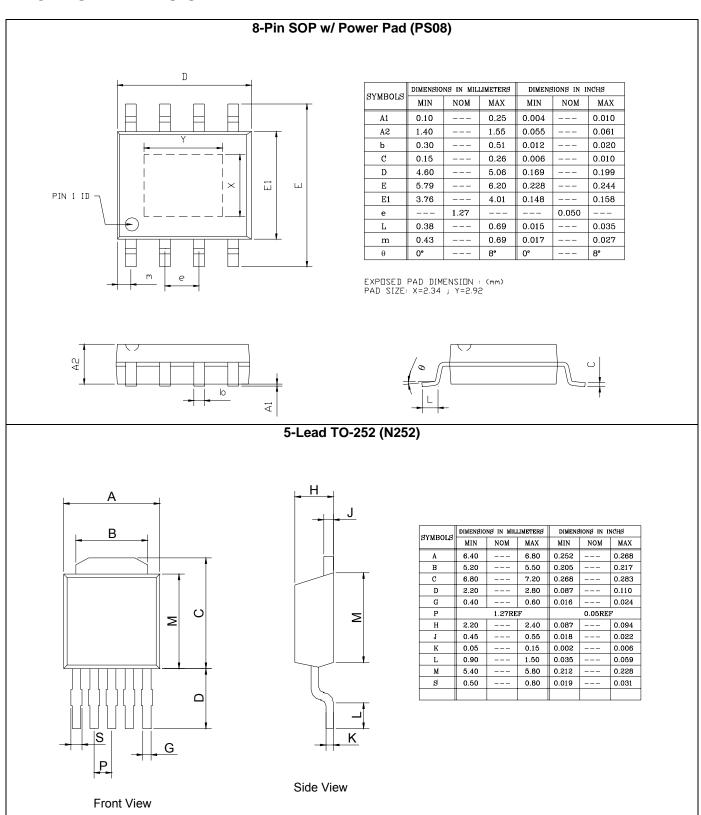
Copper Area = 10mm^2 , $\theta_{JA} = 64 ^{\circ}\text{/W}$



Copper Area = 50mm^2 , $\theta_{JA} = 51^{\circ}\text{C/W}$



PACKAGE DIMENSION



CM8562B

1.8A SINK & SOURCE ADJUSTABLE LINEAR REGULATOR

IMPORTANT NOTICE

Champion Microelectronic Corporation (CMC) reserves the right to make changes to its products or to discontinue any integrated circuit product or service without notice, and advises its customers to obtain the latest version of relevant information to verify, before placing orders, that the information being relied on is current.

A few applications using integrated circuit products may involve potential risks of death, personal injury, or severe property or environmental damage. CMC integrated circuit products are not designed, intended, authorized, or warranted to be suitable for use in life-support applications, devices or systems or other critical applications. Use of CMC products in such applications is understood to be fully at the risk of the customer. In order to minimize risks associated with the customer's applications, the customer should provide adequate design and operating safeguards.

HsinChu Headquarter

5F, No. 11, Park Avenue II, Science-Based Industrial Park, HsinChu City, Taiwan 300

TEL: +886-3-567 9979 FAX: +886-3-567 9909

http://www.champion-micro.com

Sales & Marketing

7F-6, No.32, Sec. 1, Chenggong Rd., Nangang District, Taipei City 115, Taiwan

TEL: +886-2-2788 0558 FAX: +886-2-2788 2985