# E-Series RF 1:4 Flux Coupled Step-up Transformer 1-350 MHz



#### Features

- Surface Mount •
- 1:4 Impedance Ratio •
- CT on Secondary .

Description

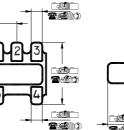
Available on Tape & Reel •



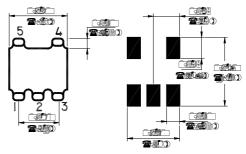
M/A-COM's ETC4-1 is a 1:4 RF flux coupled step-up transformer

in a low cost, surface mount package. Ideally suited for high

SM-22 Package

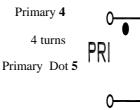






SEC

#### **Schematic**



3 Secondary Dot 4 turns 2 Secondary CT 4 turns 1 Secondary

## **Electrical Specifications @25°C**

volume cellular and wireless applications.

Parameter	Units	Nominal	Maximum	Mean (x)	Sigma (σ)
Frequency Range 1-350	MHz	_	—		_
Insertion Loss (f <sub>L</sub> - f <sub>U</sub> ) 5 - 100 MHz 2 - 300 MHz 1 - 350 MHz	dB dB dB		1.0 2.0 3.0	 1.21 	 0.032 
Amplitude Unbalance 5 - 100 MHz 1 - 350 MHz	dB dB		0.1 0.5		
Phase Unbalance 5 - 100 MHz 1 - 350 MHz	Degrees Degrees		1.0 5.0		

•

Please Note that the photograph above indicates typical package only, not actual unit.

S 0180 H

• North America Tel: 800.366.2266 • Europe Tel: +353.21.244.6400

India Tel: +91.80.4155721 • China Tel: +86.21.2407.1588 Visit www.macomtech.com for additional data sheets and product information.

ADVANCED: Data Sheets contain information regarding a product M/A-COM Technology Solutions is considering for development. Performance is based on target specifications, simulated results, and/or prototype measurements. Commitment to develop is not guaranteed. PRELIMINARY: Data Sheets contain information regarding a product M/A-COM Technology Solutions has under development. Performance is based on engineering tests. Specifications are typical. Mechanical outline has been fixed. Engineering samples and/or test data may be available Commitment to produce in volume is not guaranteed.

M/A-COM Technology Solutions Inc. and its affiliates reserve the right to make

## **Absolute Maximum Ratings**

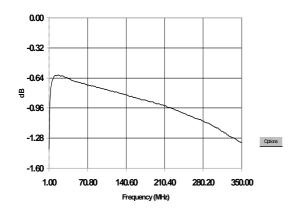
Parameter	Absolute Maximum		
RF Power	250 mW		
DC Current	30 mA		
Operating Temperature	-20°C to +85°C		
Storage Temperature	-20°C to +85°C		

## **Functional Configuration**

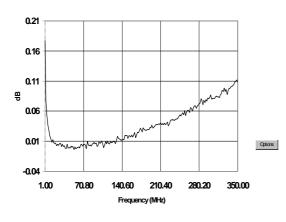
Function	Pin No.		
Secondary	1		
Secondary CT	2		
Secondary Dot	3		
Primary Dot	5		
Primary	4		

## Typical Performance @ 25°C

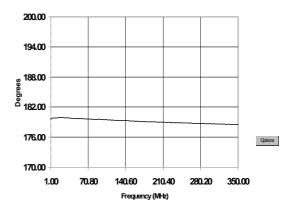
#### **Insertion Loss**



**Amplitude Unbalance** 



#### Phase Unbalance



#### S 0180 H

• North America Tel: 800.366.2266 • Europe Tel: +353.21.244.6400

India Tel: +91.80.4155721
 China Tel: +86.21.2407.1588
 Visit www.macomtech.com for additional data sheets and product
information.

ADVANCED: Data Sheets contain information regarding a product M/A-COM Technology Solutions is considering for development. Performance is based on target specifications, simulated results, and/or prototype measurements. Commitment to develop is not guaranteed. **PRELIMINARY**: Data Sheets contain information regarding a product M/A-COM Technology Solutions has under development. Performance is based on engineering tests. Specifications are typical. Mechanical outline has been fixed. Engineering samples and/or test data may be available. Commitment to produce in volume is not guaranteed.