



telephone 949 252 0522



BACK

Product Category: RF SAW Filter

Part Number	Package	Application	Last Modified
802-RF976.0M-A	3.0 x 3.0 SMD	Wireless	Jan. 01, 2007

TYPE:

Wireless, RF SAW Filter

PART NUMBER:

802-RF976.0M-A

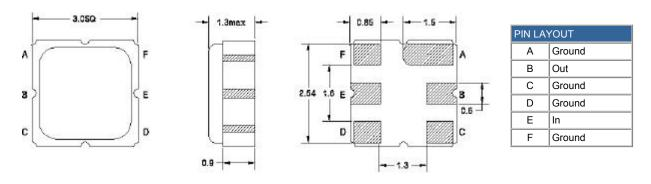


OPERATING CONDITIONS / ELECTRICAL CHARACTERISTICS

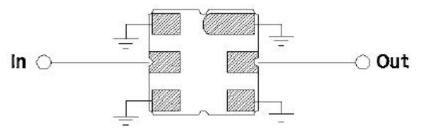
PARAMETERS	Condition	Minimum	Typical	Maximum	Units
Center Frequency (Fo)	-	-	976.0	-	MHz
Maximum Insertion Loss	960.0~ 992.0 MHz	-	3.0	4.0	dB
Stop Band Attenuation:	D.C.~ 900.0 MHz	40	47	-	
	900.0~930.0 MHz	35	45	-	dB
	1030.0~ 2000.0MHz	25	38	-	
Amplitude Ripple	960.0~ 992.0MHz	-	0.9	1.8	dBp-p
Source Impedence (single ended)*	-	-	50	-	ohm
Load Impendance (single ended)*	-	-	50	-	ohm
VSWR	960.0~ 992.0 MHz	-	1.7	2.5	-
Maximum DC Voltage	-	-	-	0	V
Maximum Input Power	-	-	-	10	dBm
Operating Temperature	-	0	-	+50	°C

^{*} No Matching Network(Ref. Testing Environment Circut as shown below)

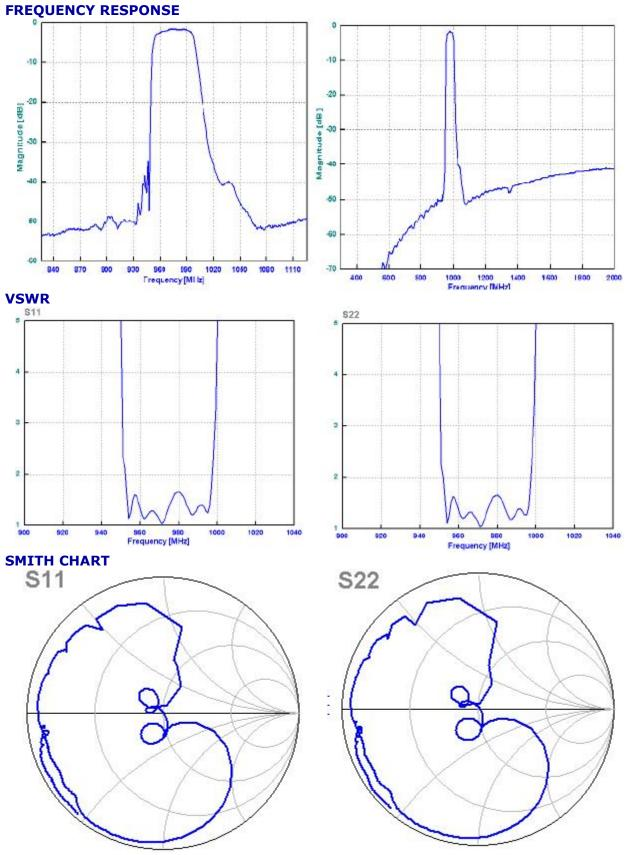
PACKAGE OUTLINE (mm)



TEST FIXTURE



Load/ Source Impedance = 50 ohms



Part No.: 802-RF976.0M-A

Oscilent Corporation - CALL 949.252.0522

18195 East McDurmott Street . Building D . Irvine . CA 92614 . USA Fax: 949.252.0599 . E-Mail: Sales@Oscilent.com

Crystal Oscillators | Quartz Crystal | TCXO | VCXO | IF SAW Filter | RF SAW Filter | Ceramic Resonator Crystal Filter | Ceramic Filter | SAW Filter / SAW Devices | Site Map