

HS1XA / UF1XA SERIES

SURFACE MOUNT HIGH EFFICIENCY (ULTRA FAST) RECTIFIERS

REVERSE VOLTAGE - 50 to 1000 Volts FORWARD CURRENT - 1.0 Ampere

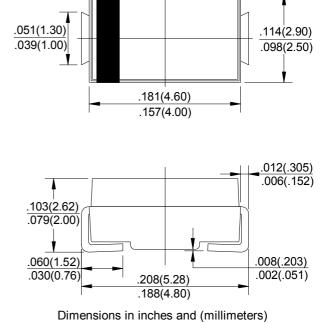
A-SMA



- Low cost
- Diffused junction
- Ultra fast switching for high efficiency
- Low reverse leakage current
- Low forward voltage drop
- High current capability
- The plastic material carries UL recognition 94V-0



- •Case: Molded Plastic
- Polarity: Indicated by cathode band
- ●Weight: 0.002 ounces,0.053 grams
- Mounting position: Any



MAXIMUM RATINGS AND ELECTRICAL CHARACTERISTICS

Rating at 25℃ ambient temperature unless otherwise specified.

Single phase, half wave ,60Hz, resistive or inductive load.

For capacitive load, derate current by 20%

CHARACTERISTICS	SYMBOL	UF1AA							UNIT
Asvimum Resurrent Reak Reverse Valtage	STIVIDOL	0	UF1BA	UF1DA	UF1GA	UF1JA	UF1KA	UF1MA	UNIT
Maximum Recurrent Peak Reverse Voltage	Vrrm	50	100	200	400	600	800	1000	V
Maximum RMS Voltage	VRMS	35	70	140	280	420	560	700	V
Maximum DC Blocking Voltage	VDC	50	100	200	400	600	800	1000	V
Maximum Average Forward Rectified Current @Ta=55 ℃	I(AV)	1.0							А
Peak Forward Surge Current 3.3ms Single Half Sine-Wave Super Imposed on Rated Load(JEDEC Method)	IFSM	30							A
Peak Forward Voltage at 1.0A DC	VF	1.0 1.3				1.7			V
Maximum DC Reverse Current@TJ=25℃at Rated DC Blocking Voltage@TJ=100℃	lr	5.0 100							μA
Maximum Reverse Recovery Time(Note 1)	Trr	50 75							nS
Typical Junction Capacitance (Note2)	Сл	20 10						pF	
Typical Thermal Resistance (Note3)	Reja	25							°C/W
Operating Temperature Range	TJ	-55 to +125							°C
Storage Temperature Range	Tstg	-55 to +150							°C

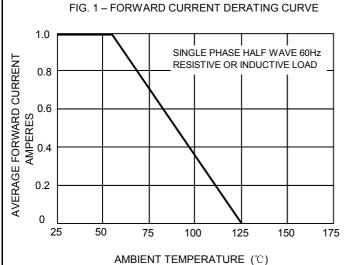
3. Thermal resistance junction to ambient.

RATING AND CHARACTERTIC CURVES HS1XA / UF1XA SERIES



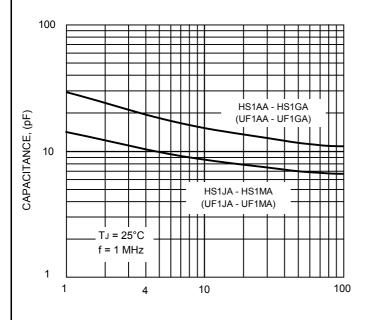
100

50



AMBIENT TEMPERATORE (C)





REVERSE VOLTAGE , VOLTS

FIG.4-TYPICAL FORWARD CHARACTERISTICS

NUMBER OF CYCLES AT 60Hz

10

20

FIG. 2 - MAXIMUM NON-REPETITIVE SURGE CURRENT

PULSE WIDTH 8.3ms

SINGLE HALF-SINE-WAVE (JEDEC METHOD)

5

40

30

20

10

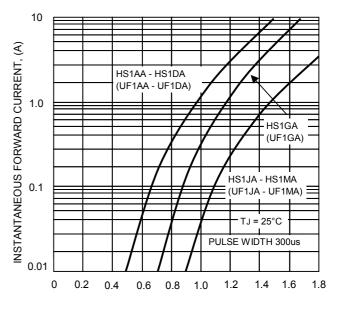
0

1

2

PEAK FORWARD SURGE CURRENT,

AMPERES



INSTANTANEOUS FORWARD VOLTAGE, VOLTS