EVERLIGHT Technical Data Sheet Oval POWER LED

Features

- . High Flux Output.
- . Designed for High Current Operation.
- . Low Thermal Resistance Rth(junction to lead):120°C/W
- . Packaged in Tubes for Use with Automatic Insertion Equipment.
- .The product itself will remain within RoHS compliant version.
- . Viewing angle 30x70 degree



37-05/Y5C-ARTC



Descriptions

This revolutionary package design allows the light designer to reduce the number of LEDs required and provide a more uniform and unique illuminated appearance than with other LED solutions. This is possible through the efficient optical package design and high-current capabilities.

The low profile package can be easily coupled with reflectors or lenses to efficiently distribute light and provide the desired light appearance.

Applications

- . Automotive Lighting
- . Electronic Signs and Signals
- . Special Lighting application

Device Selection Guide

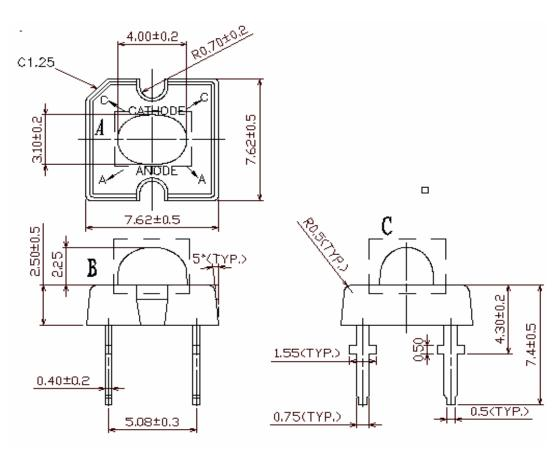
PART NO.	C		
	Material	Emitted Color	Lens Color
37-05/Y5C-ARTC	AlInGaP	Brilliant Yellow	Water Clear

http://www.everlight.com Established date:05-17-2007

Oval POWER LED

37-05/Y5C-ARTC

Package Dimensions



Absolute Maximum Ratings (Ta=25°C)

Parameter	Symbol	Rating	Units
Continuous Forward Current	$I_{\rm F}$	70	mA
Peak Forward Current(Duty 1/10 @ 1KHZ)	I _{FP}	160	mA
Reverse Voltage	V _R	5	V
Operating Temperature	T _{opr}	-40 ~ +100	°C
Storage Temperature	T _{stg}	-40 ~ +100	°C
Soldering Temperature(T=5 sec)	T _{sol}	260 ± 5	°C
LED Junction Temperature	Tj	125	°C
Power Dissipation	P _d	220	mW
Electrostatic Discharge	ESD	2K	V

Everlight Electronics Co., Ltd. Device number: DLE-307-005 http://www.everlight.com Established date:05-17-2007 Rev. 1Page: 2 of 6Established by: Jim Lin

EVERLIGHT

Technical Data Sheet Oval POWER LED

37-05/Y5C-ARTC

Electro-Optical Characteristics (Ta=25°C)						
Parameter	Symbol	Min.	Тур.	Max.	Condition	Unit
Total Flux	Φv	4500	5650	9000	IF=70mA	mlm
Viewing Angle	201/2		30x70		IF=70mA	deg
Peak Wavelength	λp		591		IF=70mA	nm
Dominant Wavelength	λd	586	590	598	IF=70mA	nm
Spectrum Radiation Bandwidth	$ riangle \lambda$		15		IF=70mA	nm
Forward Voltage	VF	2.1	2.6	3.1	IF=70mA	V
Reverse Current	IR			10	VR=5V	μΑ

Rank

37-05/Y5C-ARTC (1)

(2)

(3)

	(1) VF(V))	(2) $\lambda d(nm)$)	$(3)\Phi v(mlm)$		
Bin	Min	Max	Bin	Min	Max	Bin	Min	Max
3	2.1	2.3	1	586	590	R	4500	5650
4	2.3	2.5	2	590	594	S	5650	7150
5	2.5	2.7	3	594	598	Т	7150	9000
6	2.7	2.9						
7	2.9	3.1						

*Measurement Uncertainty of Forward Voltage : ±0.1V

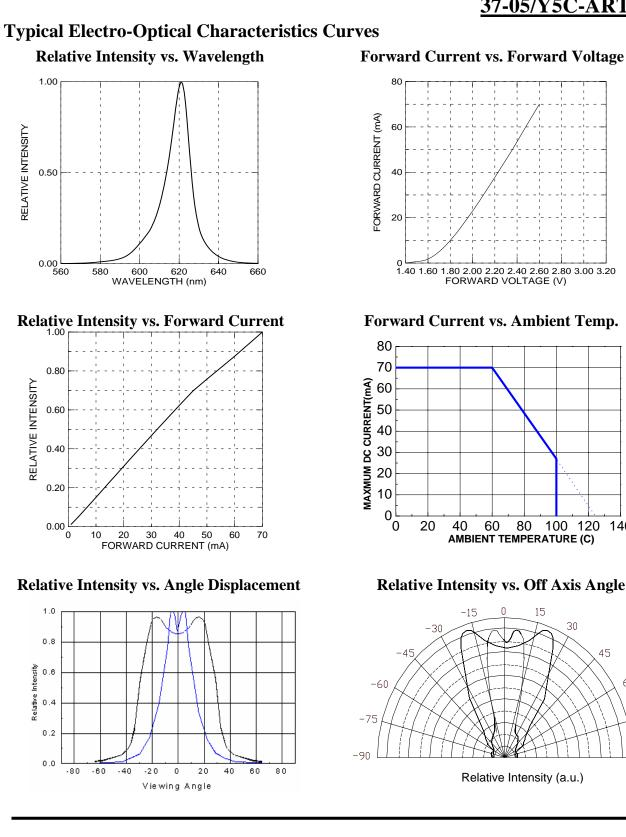
*Measurement Uncertainty of Luminous Intensity: ±10%

*Measurement Uncertainty of Dominant Wavelength ±1.0nm

http://www.everlight.com Established date:05-17-2007 Rev. 1 Page: 3 of 6 Established by: Jim Lin **EVERLIGHT**

Technical Data Sheet Oval POWER LED

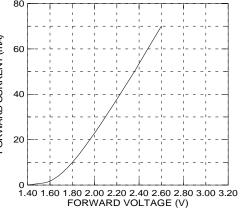
37-05/Y5C-ARTC



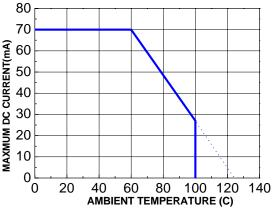
Everlight Electronics Co., Ltd. Device number: DLE-307-005

http://www.everlight.com Established date:05-17-2007

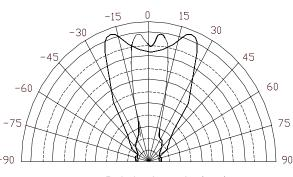
Page: 4 of 6 Rev. 1 Established by: Jim Lin



Forward Current vs. Ambient Temp.



Relative Intensity vs. Off Axis Angle



Relative Intensity (a.u.)

EVERLIGHT

Technical Data Sheet Oval POWER LED

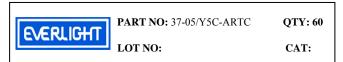
37-05/Y5C-ARTC

Packing Quantity Specification

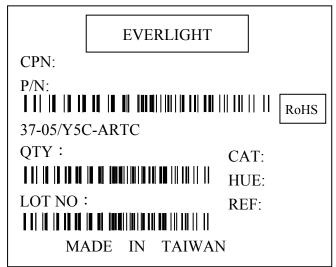
- (1) 60 pcs/1 tube, 30 tubes/1 small inside box, 12 small inside boxes/1 outside box
- (2) 60 pcs/1 tube, 105 tubes/1 big inside box, 4 big inside boxes/1 outside box

Label Form Specification

(1)Tube Label Form



(2)Box Label Form



PART NO: Everlgiht's Production Number QTY: Packing Quantity LOT NO: Lot Number CAT: Ranks of Forward Voltage, Dominant Wavelength and Total Flux CPN: Customer's Production Number P/N : Production Number HUE: Reference REF: Reference MADE IN TAIWAN: Production Place

http://www.everlight.com Established date:05-17-2007 Rev. 1 Page: 5 of 6 Established by: Jim Lin EVERLIGHT Technical Data Sheet Oval POWER LED

37-05/Y5C-ARTC

Notes

- 1. Above specification may be changed without notice. EVERLIGHT will reserve authority on material change for above specification.
- 2. When using this product, please observe the absolute maximum ratings and the instructions for using outlined in these specification sheets. EVERLIGHT assumes no responsibility for any damage resulting from use of the product which does not comply with the absolute maximum ratings and the instructions included in these specification sheets.
- 3. These specification sheets include materials protected under copyright of EVERLIGHT corporation. Please don't reproduce or cause anyone to reproduce them without EVERLIGHT's consent.
- 4. Soldering Condition

Careful attention should be paid during soldering. When soldering, leave more then 3mm from solder joint to case, and soldering beyond the base of the tie bar is recommended.

Avoiding applying any stress to the lead frame while the LEDs are at high temperature particularly when soldering.

Hand Soldering		DIP Soldering		
Temp. at tip of iron	400°C Max.	Duck oot town	100°C Max.	
	(30W Max.)	Preheat temp.	(60 sec Max.)	
Soldering time	3 sec Max.	Bath temp.	265 Max.	
Distance	3mm Min. (From solder joint to case)	Bath time.	5 sec Max.	
		Distance	3mm Min.	

Recommended soldering conditions:

EVERLIGHT ELECTRONICS CO., LTD. Office: No 25, Lane 76, Sec 3, Chung Yang Rd, Tucheng, Taipei 236, Taiwan, R.O.C. *Tel:* 886-2-2267-2000, 2267-9936 *Fax:* 886-2267-6244, 2267-6189, 2267-6306 *http:\\www.everlight.com*

Everlight Electronics Co., Ltd. Device number: DLE-307-005

http://www.everlight.com Established date:05-17-2007 Rev. 1 Page: 6 of 6 Established by: Jim Lin