


Vishay High Power Products

Schottky Rectifier, 8 A



PRODUCT SUMMARY			
I _{F(AV)}	8 A		
V _R	80/100 V		

FEATURES

- 175 °C T_J operation
- Low forward voltage drop
- High frequency operation
- High purity, high temperature epoxy encapsulation for enhanced mechanical strength and moisture resistance
- Guard ring for enhanced ruggedness and long term reliability
- Designed and qualified for industrial level

DESCRIPTION

The 8TQ... Schottky rectifier series has been optimized for low reverse leakage at high temperature. The proprietary barrier technology allows for reliable operation up to 175 °C junction temperature. Typical applications are in switching power supplies, converters, freewheeling diodes, and reverse battery protection.

MAJOR RATINGS AND CHARACTERISTICS					
SYMBOL	CHARACTERISTICS	CHARACTERISTICS VALUES			
I _{F(AV)}	Rectangular waveform	8	А		
V _{RRM}	Range	80/100	V		
I _{FSM}	$t_p = 5 \ \mu s \ sine$	850	А		
V _F	8 Apk, T _J = 125 °C	0.58	V		
TJ	Range	- 55 to 175	°C		

VOLTAGE RATINGS				
PARAMETER	SYMBOL	8TQ080	8TQ100	UNITS
Maximum DC reverse voltage	V _R	V _R 80	100	V
Maximum working peak reverse voltage	V _{RWM}	60		

ABSOLUTE MAXIMUM RATINGS					
PARAMETER	SYMBOL	TEST CONDITIONS		VALUES	UNITS
Maximum average forward current See fig. 5	I _{F(AV)}	50 % duty cycle at T_C = 157 °C, rectangular waveform		8	А
Maximum peak one cycle non-repetitive surge current	·	5 μs sine or 3 μs rect. pulse	Following any rated load condition and with rated	850	Α
See fig. 7	IFSM	10 ms sine or 6 ms rect. pulse	V _{RRM} applied	230	~
Non-repetitive avalanche energy	E _{AS}	$T_J = 25 \text{ °C}, I_{AS} = 0.50 \text{ A}, L = 60 \text{ mH}$		7.50	mJ
Repetitive avalanche current	I _{AR}	Current decaying linearly to zero in 1 μ s Frequency limited by T _J maximum V _A = 1.5 x V _R typical 0.50		0.50	A

8TQ... Series

Vishay High Power Products Schottky Rectifier, 8 A



ELECTRICAL SPECIFICATIONS					
PARAMETER	SYMBOL	TEST CONDITIONS VA		VALUES	UNITS
Maximum forward voltage drop See fig. 1	V _{FM} ⁽¹⁾	8 A	T _J = 25 °C	0.72	V
		16 A		0.88	
		8 A	• T _J = 125 °C	0.58	
		16 A		0.69	
Maximum reverse leakage current	e leakage current	T _J = 25 °C	V_{R} = rated V_{R}	0.55	mA
See fig. 2	IRM (")	T _J = 125 °C		7	
Maximum junction capacitance	CT	$V_R = 5 V_{DC}$ (test signal range 100 kHz to 1 MHz) 25 °C		500	pF
Typical series inductance	L _S	Measured lead to lead 5 mm from package body		8	nH
Maximum voltage rate of change	dV/dt	Rated V _R 10 000		V/µs	

Note

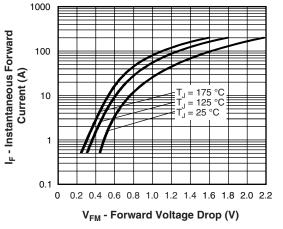
 $^{(1)}\,$ Pulse width < 300 $\mu s,$ duty cycle < 2 %

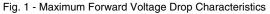
THERMAL - MECHANICAL SPECIFICATIONS					
PARAMETER		SYMBOL	TEST CONDITIONS	VALUES	UNITS
Maximum junction and st temperature range	orage	T _J , T _{Stg}		- 55 to 175	°C
Maximum thermal resista junction to case	nce,	R _{thJC}	DC operation See fig. 4	2.0	°C/W
Typical thermal resistanc case to heatsink	e,	R _{thCS}	Mounting surface, smooth and greased	0.50	0/10
Approximate weight				2	g
Approximate weight				0.07	oz.
Mounting torque	minimum			6 (5)	kgf ⋅ cm
	maximum			12 (10)	(lbf · in)
Marking device			Case shile TO 00040	8TQ080	
			Case style TO-220AC	8TQ100	

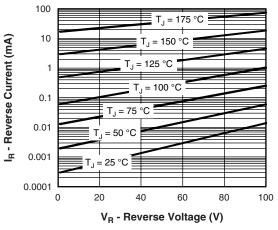


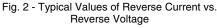
Schottky Rectifier, 8 A

Vishay High Power Products









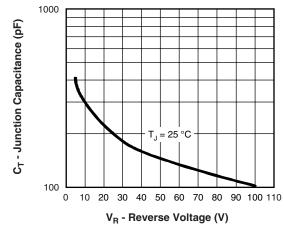


Fig. 3 - Typical Junction Capacitance vs. Reverse Voltage

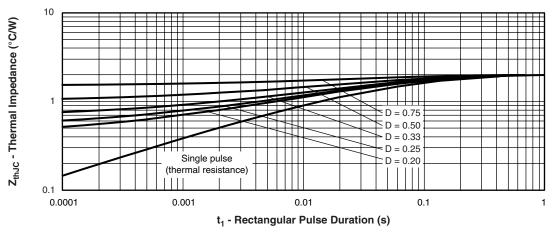
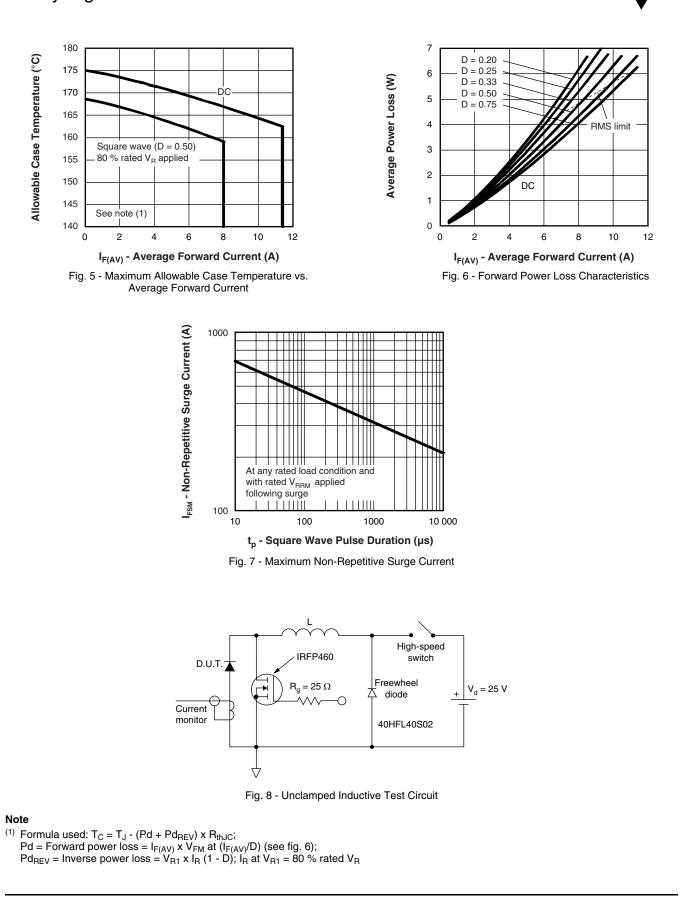


Fig. 4 - Maximum Thermal Impedance Z_{thJC} Characteristics

8TQ... Series

Vishay High Power Products

cts Schottky Rectifier, 8 A



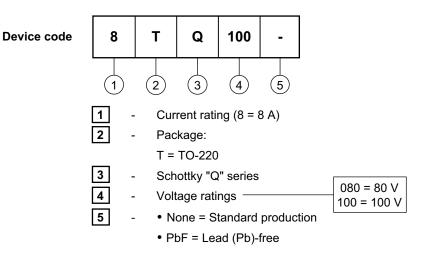
VISHA



Schottky Rectifier, 8 A

Vishay High Power Products

ORDERING INFORMATION TABLE



Tube standard pack quantity: 50 pieces

LINKS TO RELATED DOCUMENTS			
Dimensions http://www.vishay.com/doc?95221			
Part marking information	http://www.vishay.com/doc?95224		



Vishay

Disclaimer

All product specifications and data are subject to change without notice.

Vishay Intertechnology, Inc., its affiliates, agents, and employees, and all persons acting on its or their behalf (collectively, "Vishay"), disclaim any and all liability for any errors, inaccuracies or incompleteness contained herein or in any other disclosure relating to any product.

Vishay disclaims any and all liability arising out of the use or application of any product described herein or of any information provided herein to the maximum extent permitted by law. The product specifications do not expand or otherwise modify Vishay's terms and conditions of purchase, including but not limited to the warranty expressed therein, which apply to these products.

No license, express or implied, by estoppel or otherwise, to any intellectual property rights is granted by this document or by any conduct of Vishay.

The products shown herein are not designed for use in medical, life-saving, or life-sustaining applications unless otherwise expressly indicated. Customers using or selling Vishay products not expressly indicated for use in such applications do so entirely at their own risk and agree to fully indemnify Vishay for any damages arising or resulting from such use or sale. Please contact authorized Vishay personnel to obtain written terms and conditions regarding products designed for such applications.

Product names and markings noted herein may be trademarks of their respective owners.