



# 2-Channel EMI Filter with ESD Protection for Headsets/Speakers

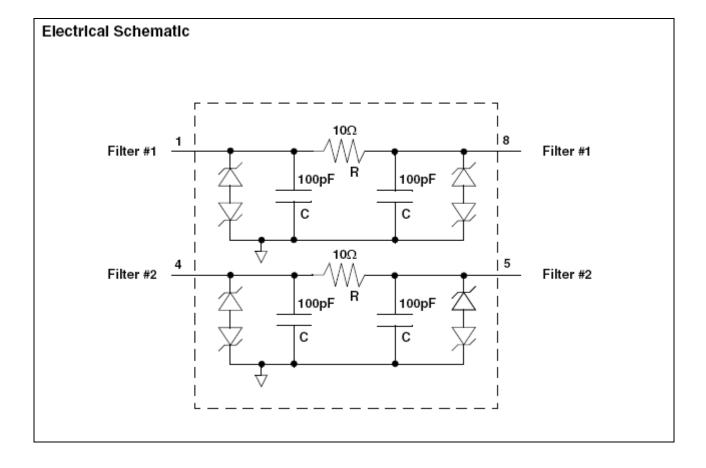
# CM1481

### Features

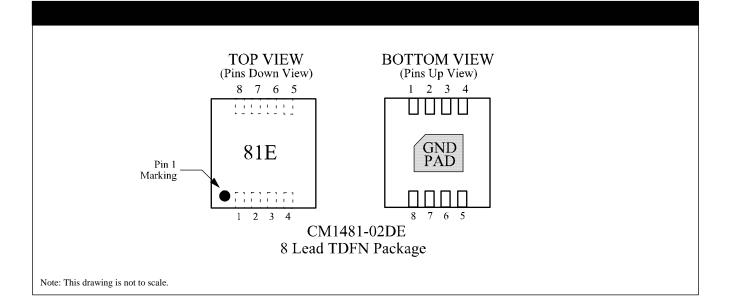
- Two channels of EMI filtering
- Pi-style filters in a capacitor-resistor-capacitor (C-R-C) network
- ±8kV ESD protection (IEC 61000-4-2, contact discharge)
- ±15kV ESD protection (HBM)
- Supports AC signals ideal for audio applications
- Greater than 40dB of attenuation at 1GHz
- 8-lead, 2.00mm x 2.00mm footprint TDFN
  Package
- Low profile maximum height of 0.8mm
- RoHS-compliant, lead-free finishing

#### **Applications**

- Headset speaker port in mobile handsets
- I/O port protection for mobile handsets, notebook computers, PDAs etc.
- EMI filtering for data ports in cell phones, PDAs or notebook computers.



## CM1481



	PIN DESCRIPTIONS				
PIN	NAME	DESCRIPTION			
1	Filter #1	Filter #1			
2	NC	No connect			
3	NC	No connect			
4	Filter #2	Filter #2			
5	Filter #2	Filter #2			
6	NC	No connect			
7	NC	No connect			
8	Filter #1	Filter #1			
DAP	GND	Ground			

## **Ordering Information**

PART NUMBERING INFORMATION					
		Lead-free Finish			
Pins	Package	Ordering Part Number <sup>1</sup>	Part Marking		
8	TDFN	CM1481 -02DE	81E		

Note 1: Parts are shipped in Tape & Reel form unless otherwise specified.

### Specifications

ABSOLUTE MAXIMUM RATINGS					
PARAMETER	RATING	UNITS			
Storage Temperature Range	–65 to +150	°C			
DC package power rating	0.5	W			

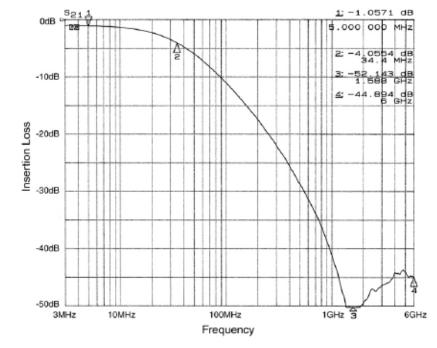
STANDARD OPERATING CONDITIONS						
PARAMETER	RATING	UNITS				
Operating Temperature Range	-40 to +85	°C				

	ELECTRICAL OPERATING CHARACTERISTICS (NOTE 1)								
SYMBOL	PARAMETER	CONDITIONS	MIN	ТҮР	МАХ	UNITS			
R	Resistance R		8	10	12	Ω			
R <sub>MATCH</sub>	Resistor-to-Resistor Matching				5	%			
C <sub>TOT</sub>	Total Channel Capacitance	2.5V DC; 1MHz, 30mV AC	160	200	240	pF			
С	Capacitance C			100		pF			
I <sub>leak</sub>	Diode Leakage Current	$V_{IN} = \pm 5.0 V$		0.1	1.0	μA			
$V_{\text{sig}}$	Signal Clamp Voltage Positive Clamp Negative Clamp	$I_{LOAD} = 10mA$ $I_{LOAD} = -10mA$	5 –15	7 -10	15 –5	V V			
V <sub>ESD</sub>	In-system ESD Withstand Voltage Human Body Model, MIL-STD-883, Method 3015 Contact Discharge per IEC 61000-4-2 Level 4	Note 2	±15 ±8			kV kV			
f <sub>c</sub>	Cut-off frequency $Z_{SOURCE} = 50\Omega, Z_{LOAD} = 50\Omega$	R = 10Ω, C = 100pF		31		MHz			

Note 1:  $T_A = 25^{\circ}C$  unless otherwise specified.

Note 2: ESD applied to input and output pins with respect to GND, one at a time. Clamping voltage is measured at the opposite side of the EMI filter to the ESD pin (i.e. if ESD is applied to pin 1 then clamping voltage is measured at pin 8).

#### **Performance Information**



Typical Filter Performance (nominal conditions unless specified otherwise, 50 ohm environment)

Figure 1. Insertion Loss vs. Frequency (Filter #1 to GND B2)

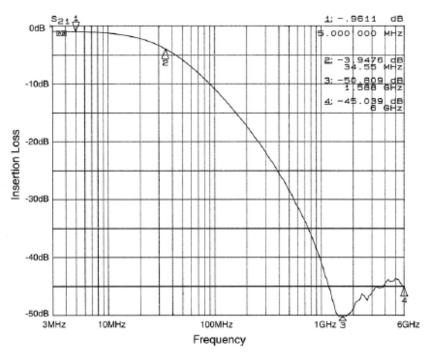


Figure 2. Insertion Loss vs. Frequency (Filter #2 to GND B2)

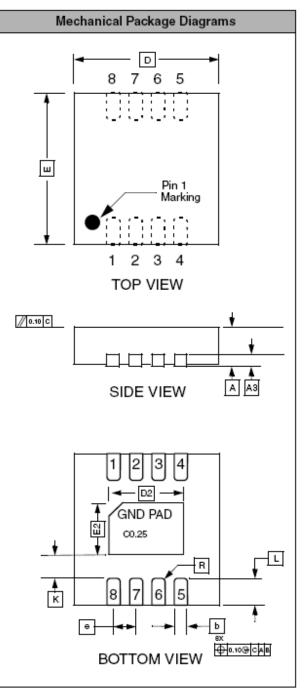
### **Mechanical Details**

#### **TDFN-08 Mechanical Specifications, 0.5mm**

The CM1481 is supplied in an 8-lead 0.5mm TDFN package. Dimensions are presented below.

PACKAGE DIMENSIONS							
Package	TDFN						
JEDEC No.	MO-229 (Var. VCCD-3) <sup>*</sup>						
Leads				8			
Dim.	Millimeters			Inches			
5	Min	Nom	Max	Min	Nom	Max	
А	0.70	0.75	0.80	0.028	0.030	0.031	
A3	(	0.20 RE	F	0.008 REF			
b	0.20	0.25	0.30	0.008	0.010	0.012	
D	1.90	2.00	2.10	0.075	0.079	0.083	
D2	1.50	1.60	1.70	0.059	0.063	0.067	
E	1.90	2.00	2.10	0.075	0.079	0.083	
E2	0.80	0.90	1.00	0.031	0.035	0.039	
е	0.50 BSC			0.020 BSC			
к	(	0.25 RE	F	0.10 REF			
L	0.20	0.30	0.40	0.008	0.012	0.016	
# per tape and reel	3000 pieces						
Controlling dimension: millimeters							

This package is compliant with JEDEC standard MO-229, variation VCCD-3 with exception of the D2 and E2 dimensions as called out in the table above which are not specified in the MO-229 standard.



Package Dimensions for 8-Lead, 0.5mm pitch TDFN package

### CM1481

ON Semiconductor and are registered trademarks of Semiconductor Components Industries, LLC (SCILLC). SCILLC reserves the right to make changes without further notice to any products herein. SCILLC makes no warranty, representation or guarantee regarding the suitability of its products for any particular purpose, nor does SCILLC assume any liability arising out of the application or use of any product or circuit, and specifically disclaims any and all liability, including without limitation special, consequential or incidental damages. "Typical" parameters which may be provided in SCILLC data sheets and/or specifications can and do vary in different applications and actual performance may vary over time. All operating parameters, including "Typicals" must be validated for each customer application by customer's technical experts. SCILLC does not convey any license under its patent rights nor the rights of others. SCILLC products are not designed, intended, or authorized for use as components in systems intended for surgical implant into the body, or other applications intended to support or sustain life, or for any publication in which the failure of the SCILLC application, Buyer shall indemnify and hold SCILLC and its officers, employees, subsidiaries, affiliates, and distributors harmless against all claims, costs, damages, and expenses, and reasonable attorney fees arising out of, directly or indirectly, any claim of personal injury or death associated with such unintended or unauthorized use, even if such claim alleges that SCILLC was negligent regarding the design or manufacture of the part. SCILLC is an Equal Opportunity/Affirmative Action Employer. This literature is subject to all applicable copyright laws and is not for resale in any manner.

#### PUBLICATION ORDERING INFORMATION

LITERATURE FULFILLMENT: Literature Distribution Center for ON Semiconductor P.O. Box 5163, Denver, Colorado 80217 USA Phone: 303-675-2175 or 800-344-3860 Toll Free USA/Canada Fax: 303-675-2176 or 800-344-3867 Toll Free USA/Canada Email: orderlit@onsemi.com N. American Technical Support: 800-282-9855 Toll Free USA/Canada Europe, Middle East and Africa Technical Support: Phone: 421 33 790 2910 Japan Customer Focus Center Phone: 81-3-5773-3850 ON Semiconductor Website: www.onsemi.com

Order Literature: http://www.onsemi.com/orderlit

For additional information, please contact your local Sales Representative

## CM1481