UESP15JS

Ultra fast Plastic Power Rectifiers

VOLTAGE: 600V CURRENT:15.0A



PRELIMINARY

FEATURE

- Plastic package has Underwriters Laboratories Flammability Classification 94V-0
- Ideally suited for use in very high frequency switching power supplies, inverters and as free wheeling diodes
- Ultra fast recovery time for high efficiency
- Excellent high temperature switching
- Glass passivated junction
- •High voltage and high reliability
- · High speed switching
- Low forward voltage

MECHANICAL DATA

Case: JEDEC TO-220 molded plastic body over

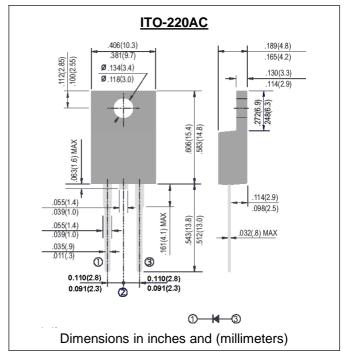
passivated chip

Terminals: Plated axial leads, solderable per

MIL-STD-750, Method 2026

Polarity: Color band denotes cathode end

Mounting Position: Any



MAXIMUM RATINGS AND ELECTRICAL CHARACTERISTICS

(single-phase, half-wave, 60HZ, resistive or inductive load rating at 25°C, unless otherwise stated)

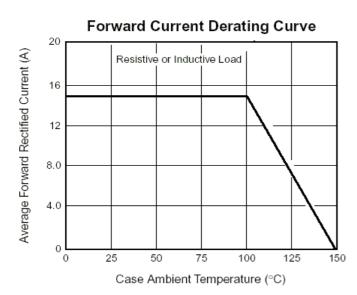
	SYMBOL	UESP15JS	units
Maximum Recurrent Peak Reverse Voltage	Vrrm	600	V
Maximum RMS Voltage	Vrms	420	V
Maximum DC blocking Voltage	Vdc	600	V
Maximum Average Forward Rectified at Tc =100°C	If(av)	15.0	Α
Peak Forward Surge Current 8.3ms single half sine-wave superimposed on rated load	Ifsm	120	А
Maximum Forward Voltage at rated Forward Current and 25°C at 15A	Vf	2.9	V
Maximum Reverse Recovery Time (Note 1)	Trr	30	nS
Typical thermal resistance junction to case	R θ Jc	5.0	€\M
Maximum DC Reverse Current Ta =25°C at rated DC blocking voltage Ta =125°C	lr	100 1.0	μA mA
Storage and Operating Temperature Range	Tstg, Tj	-55 to +150	°C

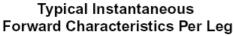
Note:

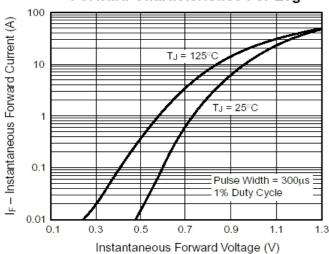
1. Reverse Recovery Condition If =0.5A, Ir =1.0A, Irr =0.25A

Rev.1 www.gulfsemi.com

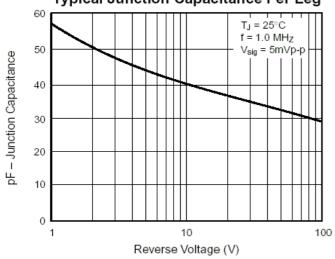
RATINGS AND CHARACTERISTIC CURVES UESP15JS



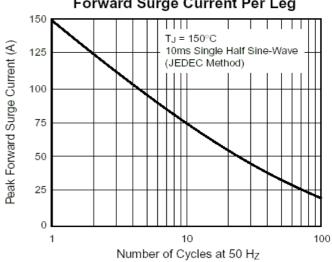




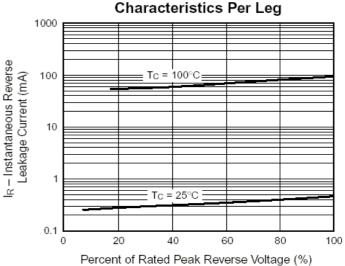
Typical Junction Capacitance Per Leg



Maximum Non-Repetitive Peak Forward Surge Current Per Leg



Typical Reverse Leakage Characteristics Per Leg



¹Rev.1 www.gulfsemi.com