# **SB270 THRU SB2100**

## SCHOTTKY BARRIER RECTIFIER

VOLTAGE: 70 TO 100V CURRENT: 2.0A



## **FEATURE**

High current capability, Low forward voltage drop Low power loss, high efficiency High surge capability High temperature soldering guaranteed 250℃ /10sec/0.375" lead length at 5 lbs tension

#### **MECHANICAL DATA**

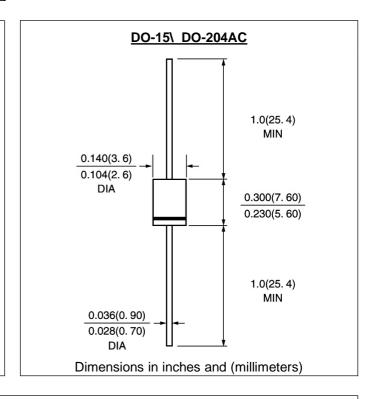
Terminal: Plated axial leads solderable per MIL-STD 202E, method 208C

Case: Molded with UL-94 Class V-0 recognized Flame

Retardant Epoxy

Polarity: color band denotes cathode

Mounting position: any



### MAXIMUM RATINGS AND ELECTRICAL CHARACTERISTICS

(single-phase, half-wave, 60HZ, resistive or inductive load rating at 25℃, unless otherwise stated)

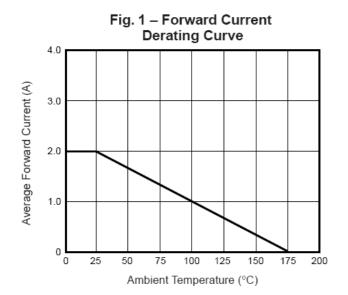
	SYMBOL	SB270	SB280	SB290	SB2100	units
Maximum Recurrent Peak Reverse Voltage	Vrrm	70	80	90	100	V
Maximum RMS Voltage	Vrms	49	56	63	70	V
Maximum DC blocking Voltage	Vdc	70	80	90	100	V
Maximum Average Forward Rectified Current 0.375" lead length Ta=25℃	If(av)	2.0				А
Peak Forward Surge Current 8.3ms singlehalf sine- wave superimposed on rated load	Ifsm	70.0				Α
Maximum Forward Voltage at 2.0A DC (Note 1)	Vf	0.79				V
Maximum DC Reverse CurrentTa =25℃at rated DC blocking voltageTa =100℃	lr	0.5 20.0				mA
Typical Thermal Resistance (Note 2)	Rth(ja)	60.0				€ W
Storage and Operating Junction Temperature	Tj,Tstg	-55 to +125				C

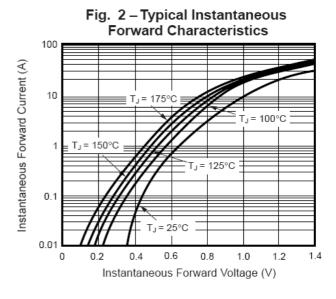
Note:

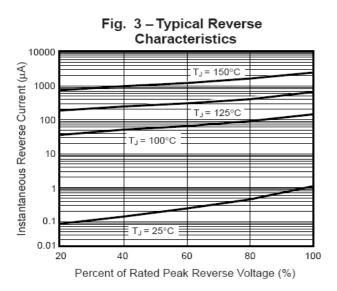
- 1. Pulse test :300uS pulse width ,1% duty cycle.
- 2. Thermal Resistance from Junction to Ambient at 0.5" lead length, vertical P.C. Board Mounted

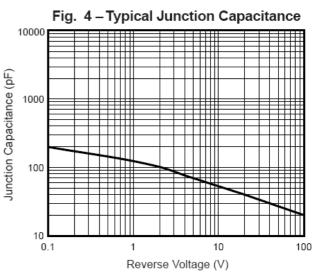
Rev.A1 www.gulfsemi.com.cn

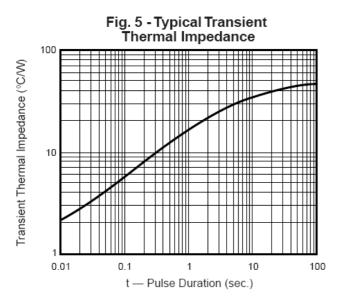
#### **RATINGS AND CHARACTERISTIC CURVES SB270 THRU SB2100**











Rev.A1 www.gulfsemi.com.cn