SB2060CT

SCHOTTKY BARRIER RECTIFIER

VOLTAGE: 60V CURRENT: 20.0A



FEATURE

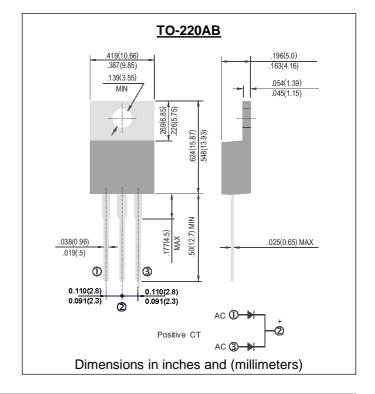
High current capability, Low forward voltage drop Low power loss, high efficiency High surge capability High temperature soldering guaranteed 250℃ /10sec/0.375" lead length at 5 lbs tension

MECHANICAL DATA

Terminal: Plated axial leads solderable per MIL-STD 202E, method 208C

Case: Molded with UL-94 Class V-0 recognized Flame

Retardant Epoxy Polarity: Common Cathode Mounting position: any



MAXIMUM RATINGS AND ELECTRICAL CHARACTERISTICS

(single-phase, half-wave, 60HZ, resistive or inductive load rating at 25℃, unless otherwise stated)

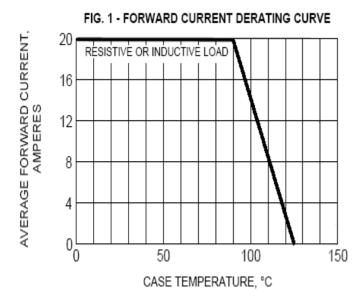
	SYMBOL	SB2060CT	units
Maximum Recurrent Peak Reverse Voltage	Vrrm	60	V
Maximum RMS Voltage	Vrms	42	V
Maximum DC blocking Voltage	Vdc	60	V
Maximum Average Forward Rectified Current at Tc=90℃	If(av)	20	А
Peak Forward Surge Current 8.3ms single half sine-wave superimposed on rated load	Ifsm	200	Α
Maximum Forward Voltage at 10A	Vf	0.75	V
Maximum DC Reverse Current Ta =25℃ at rated DC blocking voltage Ta =100℃	lr	0.5 100	mA
Typical Thermal Resistance (Note 1)	Rth(jc)	2.0	℃/W
Operating Junction Temperature Range	Tj	-50 to +125	C
Storage Temperature Range	Tstg	-50 to +150	C

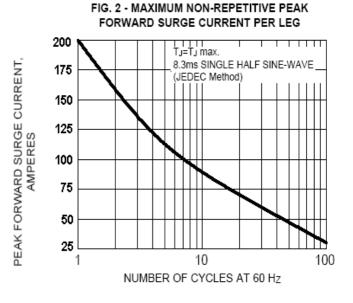
Note:

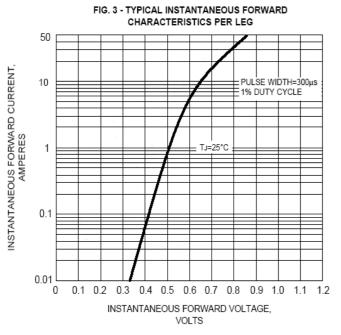
1.Thermal Resistance from Junction to Case

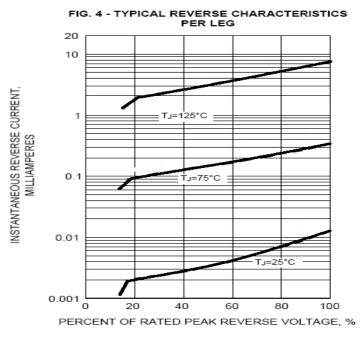
Rev.A1 www.gulfsemi.com

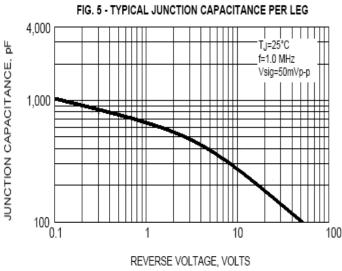
RATINGS AND CHARACTERISTIC CURVES SB2060CT

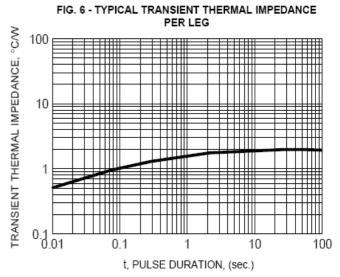












Rev.A1 www.gulfsemi.com