





Product Category: IF SAW Filter

Part Number	Package	Application	Last Modified
820-IF82.5M-BB	20.2 x 12.6mm	IF SAW Filter	Apr 18, 2007

TYPE:

82.5 MHz Bandpass Filter

PART NUMBER:

820-IF82.5M-BB

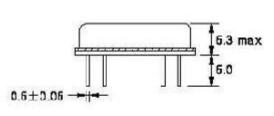


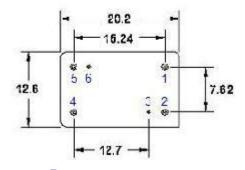
OPERATING CONDITIONS / ELECTRICAL CHARACTERISTICS

PARAMETERS	Minimum	Typical	Maximum	Units
Center Frequency (Fo)	-	82.5	-	MHz
Insertion Loss at Fo	-	24.2	26.0	dB
Source Impedance (single ended)*	-	50	-	ohm
Load Impedance (single ended)*	-	50	-	ohm
Bandwidth at -1.0 dB	18.0	18.1	-	MHz
Bandwidth at -3.0 dB	18.4	18.5	-	MHz
Bandwidth at -35.0 dB	-	19.9	20.0	MHz
Bandwidth at -40.0 dB	-	20.0	20.1	MHz
Amplitude Ripple	-	0.5	1.0	dBp-p
Ultimate Rejection	50	55	-	dB
Group Delay Variation	-	35	60	nsec
Absolute Delay at Fo	-	2.25	-	μsec
Temperature Coefficient	-	-72	-	ppm/°C

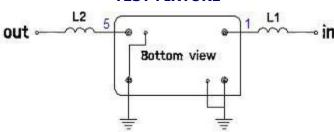
^{*}With Matching Network (Reference Testing Environment Circuit as shown) Modify Impedance Values as necessary.

PACKAGE OUTLINE (mm)





TEST FIXTURE

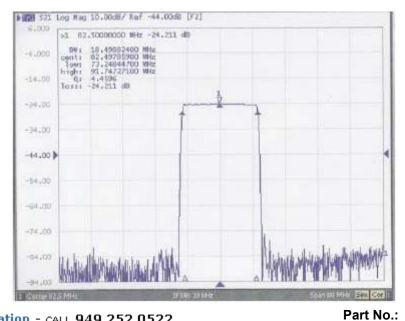


PIN Descriptions In-1, Out-5, Ground-2,3,4,6

50	Test Fixture & Values	
Input	L1=22nH Q>40	
Output	L2=33nH Q>40	

Frequency Responce

820-IF82.5M-BB



Oscilent Corporation - CALL 949.252.0522

18195 East McDurmott Street , Building D , Irvine , CA 92614 , USA

Fax: 949.252.0599 . E-Mail: Sales@Oscilent.com

Crystal Oscillators | Quartz Crystal | TCXO | VCXO | IF SAW Filter | RF SAW Filter | Ceramic Resonator Crystal Filter | Ceramic Filter | SAW Filter | SAW Devices | Site Map