

Transient Voltage Suppressors for ESD Protection

General Description

The LESD5Z5.0CT1G is designed to protect voltage sensitive components from ESD and transient voltage events. Excellent clamping capability, low leakage, and fast response time, make these parts ideal for ESD protection on designs where board space is at a premium.

Applications

- Cellular phones
- Portable devices
- Digital cameras
- Power supplies


Features

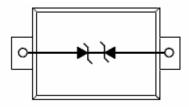
- Small Body Outline Dimensions
- Low Body Height
- Peak Power up to 200 Watts @ 8 x 20 _s Pulse
- Low Leakage current
- Response Time is Typically < 1 ns
- ESD Rating of Class 3 (> 16 kV) per Human Body Model
- IEC61000-4-2 Level 4 ESD Protection
- IEC61000-4-4 Level 4 EFT Protection

Absolute Ratings (T_{amb}=25°C)

Symbol	Parameter	Value	Units
P _{PP}	Peak Pulse Power ($t_p = 8/20 \ \mu \ s$)	200	W
TL	Maximum lead temperature for soldering during 10s	260	°C
T _{stg}	Storage Temperature Range	-55 to +155	°C
T _{op}	Operating Temperature Range	-40 to +125	°C
Tj	Maximum junction temperature	150	°C
	IEC61000-4-2 (ESD) air discharge contact discharge	土15 土8	KV
	IEC61000-4-4 (EFT)	40	А
	ESD Voltage Per Human Body Model	16	KV

LESD5Z5.0CT1G





ORDERING INFORMATION

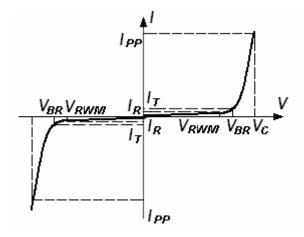
Device	Package	Shipping	
LESD5Z5.0CT1G	SOD-523	3000/Tape & Reel	



LESD5Z5.0CT1G

Electrical Parameter

Symbol	Parameter
I _{PP}	Maximum Reverse Peak Pulse Current
Vc	Clamping Voltage @ IPP
V _{RWM}	Working Peak Reverse Voltage
I _R	Maximum Reverse Leakage Current @ V _{RWM}
Ι _Τ	Test Current
V _{BR}	Breakdown Voltage @ I _T



Electrical Characteristics Ratings at 25°C ambient temperature unless otherwise specified.VF = 0.9V at IF = 10mA

Device	V _{RWM} (V)	I _R (uA) @ V _{RWM}	V _{BR} (V)@ I _T (Note 1)	Ι _τ	V _C (V) @ I _{PP} =5 A*	V _C (V) @ Max I _{PP} *	І _{РР} (А)*	Р _{РК} (W)*	C (pF)
	Max	Max	Min	mA	Тур	Max	Мах	Max	Тур
LESD5Z5.0CT1G	5.0	1	5.6	1.0	11.6	18.6	9.4	174	25

*Surge current waveform per Figure 1.

1. V_{BR} is measured with a pluse test current I_T at an ambient temperature of $25\,^\circ\!\!\mathbb{C}$.

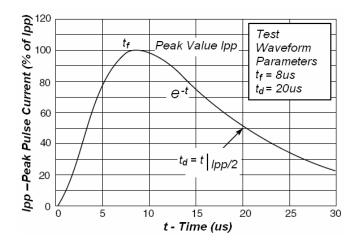


Fig1. Pulse Waveform



LESD5Z5.0CT1G

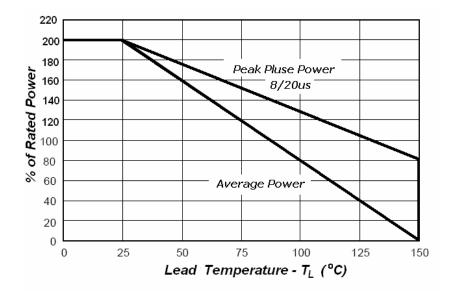


Fig2.Power Derating

Application Note

Electrostatic discharge (ESD) is a major cause of failure in electronic systems. Transient Voltage Suppressors (TVS) are an ideal choice for ESD protection. They are capable of clamping the incoming transient to a low enough level such that damage to the protected semiconductor is prevented.

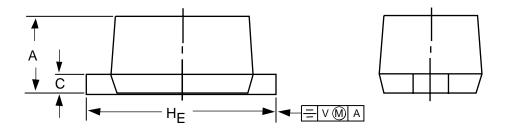
Surface mount TVS offers the best choice for minimal lead inductance. They serve as parallel protection elements, connected between the signal lines to ground. As the transient rises above the operating voltage of the device, the TVS becomes a low impedance path diverting the transient current to ground. The LESD5Z5.0CT1G is the ideal board evel protection of ESD sensitive semiconductor components.

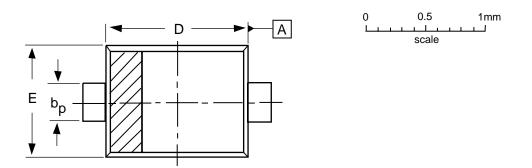
The tiny SOD-523 package allows design flexibility in the design of high density boards where the space saving is at a premium. This enables to shorten the routing and contributes to hardening against ESD.



LESD5Z5.0CT1G

SC-79/SOD-523





DIMENSIONS (mm are the original dimensions)

UNIT	Α	b _p	С	D	E	Η _E	V	
mm	0.7	0.35	0.2	1.3	0.9	1.7	0.15	
	0.5	0.25	0.1	1.1	0.7	1.5	0.15	

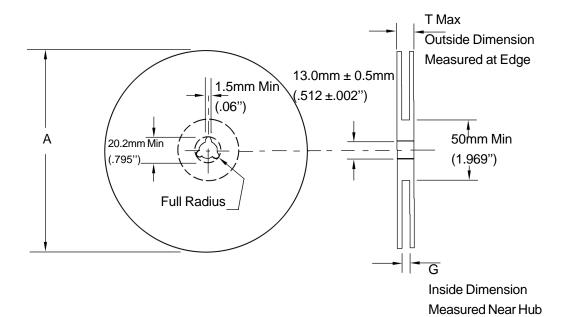
Note

1. The marking bar indicates the cathode.

OUTLINE	REFERENCES				EUROPEAN	ISSUE DATE
VERSION	IEC	JEDEC	EIAJ		PROJECTION	1330E DATE
SOD523			SC-79		- <u>-</u> - <u>-</u> - <u>-</u>	98-11-25



EMBOSSED TAPE AND REEL DATA FOR DISCRETES



Size	A Max	G	T Max
8 mm	330mm	8.4mm+1.5mm, -0.0	14.4mm
	(12.992")	(.33"+.059", -0.00)	(.56")

Reel Dimensions

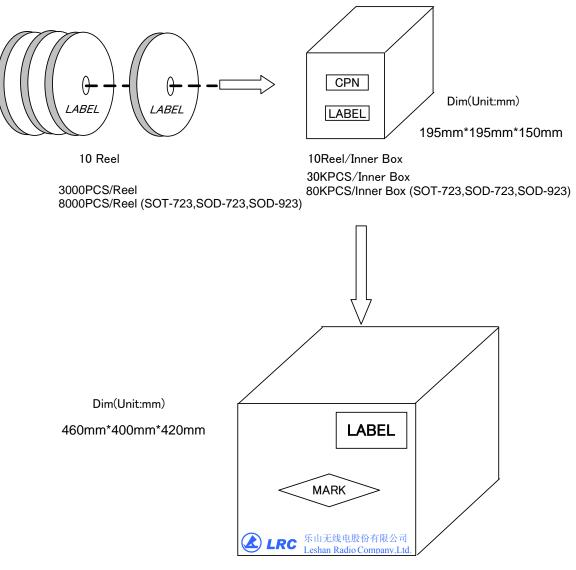
Metric Dimensions Govern - English are in parentheses for reference only

Storage Conditions

Temperature: 5 to 40 Deg.C (20 to 30 Deg. C is preferred) Humidity: 30 to 80 RH (40 to 60 is preferred) Recommended Period: One year after manufacturing (This recommended period is for the soldering condition only. The characteristics and reliabilities of the products are not restricted to this limitation)



Shipment Specification



12 Inner Box/Carton

360KPCS/Carton 960KPCS/Carton (SOT-723,SOD-723,SOD-923)