

RD74HV1G34

High-Voltage Buffer gate

REJ03D0890-0200 Rev.2.00 Jul 27, 2009

Description

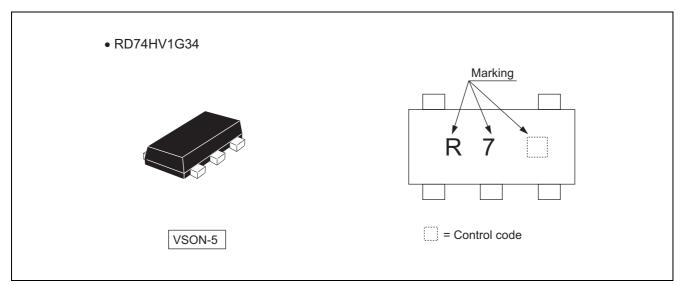
The RD74HV1G34 has one Buffer gate in a 5 pin package. Supports the wide power supply voltage and can use it for the other use as a general–purpose driver.

Features

- The basic gate function is lined up as Renesas uni logic series.
- Supplied on emboss taping for high-speed automatic mounting.
- Wide supply voltage range : 4.5 to 30 V
- Operating temperature range : -40 to $+85^{\circ}C$
- All inputs V_{IH} (Min.) = 3.5 V, V_{IL} (Max.) = 0.8 V (@V_{CC} = 10 V to 30 V)
- Output current : I_0 short (Typ.) = ± 70 mA (@V_{CC} = 15 V)
- Ordering Information

Part Name	Package Type	Package Code (Previous Code)	Package Abbreviation	Packing Abbreviation (Quantity)	Surface Treatment
RD74HV1G32VSH1	VSON-5 pin	PUSN0005KA-A (TNP-5DV)	VS	H (3,000 pcs/reel)	1 (Sn-Bi)

Outline and Article Indication



These products designed for general and industrial use. It is not supported for special quality or reliability demanded use such as automotive or life support or something like that.

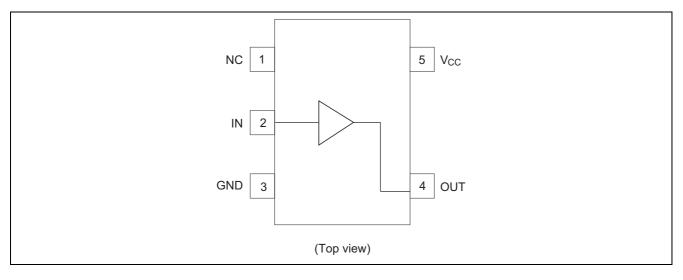
Function Table

Input	Output				
Н	Н				
L	L				

H : High level

L : Low level

Pin Arrangement



Absolute Maximum Ratings

Item	Symbol	Ratings	Unit	Test Conditions	
Supply voltage range	V _{CC}	0 to 30	V		
Input voltage range *1	VI	–0.5 to V _{CC} + 0.5	V		
Output voltage range *1, 2	Vo	-0.5 to V _{CC} + 0.5	V		
Input clamp current IIK		±50	mA	$V_{I} < 0 \text{ or } V_{I} > V_{CC}$	
Output clamp current	I _{OK}	±75	mA	$V_{\rm O}$ < 0 or $V_{\rm O}$ > $V_{\rm CC}$	
Continuous output current	Ιο	±100	mA	$V_{\rm O}$ = 0 to $V_{\rm CC}$	
Continuous current through V _{CC} or GND	I _{CC} or I _{GND}	±100	mA		
Maximum power dissipation at Ta = 25°C (in still air) *3	PT	200	mW		
Storage temperature	Tstg	–65 to 150	°C		

Notes: The absolute maximum ratings are values which must not individually be exceeded, and furthermore no two of which may be realized at the same time.

1. The input and output voltage ratings may be exceeded if the input and output clamp-current ratings are observed.

2. This value is limited to 30 V maximum.

3. The maximum package power dissipation was calculated using a junction temperature of 150°C.

Recommended Operating Conditions

ltem	Symbol	Min	Max	Unit	Conditions
Supply voltage range	V _{CC}	4.5	30	V	
Input voltage range	VI	0	V _{CC}	V	
Input / Output voltage range	V _{I/O}	0	V _{CC}	V	
	І _{он}		-2.5		V _{CC} = 10 V
		—	-5		V _{CC} = 15 V
		_	-10		V _{CC} = 25 V
Output current		_	-15	mA	V _{CC} = 30 V
Output current	I _{OL}	_	2.5		V _{CC} = 10 V
		_	5		V _{CC} = 15 V
		_	10		V _{CC} = 25 V
		_	15		V _{CC} = 30 V
	Δt / Δν	0	100		$V_{\rm CC}$ < 5 V
Input transition rise or fall rate		0	20	ns / V	15 V > V _{CC} ≥ 5 V
		0	10		$30 \text{ V} \ge \text{V}_{CC} \ge 15 \text{ V}$
Operating free-air temperature	Ta	-40	85	°C	

Note: Unused or floating inputs must be held high or low.

Electrical Characteristic

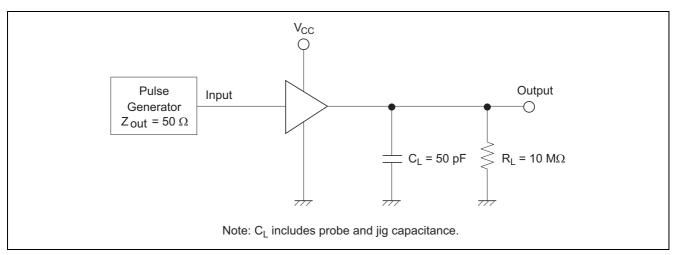
							$Ta = -40$ to $85^{\circ}C$	
ltem	Symbol	V _{cc} (V) *	Min	Тур	Max	Unit	Test condition	
	V _{IH}	10	3.5	_	—			
		15	3.5	—	—			
		25	3.5	—	—	v		
Input voltage		30	3.5	—	—			
input voltage		105	_	—	0.8	v		
	V	15	_	—	0.8			
	V _{IL}	25		_	0.8			
		30		_	0.8			
		10	9.0	_	_		I _{он} = –2.5 mA	
	V _{OH}	15	13.5	—	—		I _{он} = –5 mA	
		25	22.5	_	_	- V	I _{он} = –10 mA	
		30	27.0	_	_		I _{он} = –15 mA	
Output voltage	V _{OL}	10		_	1.0		I _{OL} = 2.5 mA	
		15	_	—	1.5		I _{OL} = 5 mA	
		25	_	—	2.5		I _{OL} = 10 mA	
		30	_	—	3.0		I _{OL} = 15 mA	
	I _{OH} short	15	-46	-70	-95	m (V ₀ = 0V	
Output current	I _{OL} short	15	46	70	95	- mA	$V_{O} = V_{CC}$	
Input current	I _{IN}	V _{CC}	_	—	±1	μA	$V_{IN} = V_{CC}$ or GND	
	Icc	10	_	—	0.5	μΑ		
Quiescent supply current		15	_	—	1.0		$V_{IN} = V_{CC}$ or GND	
		25	_	—	2.0			
		30	_	—	2.0			
Supply current	I _{SUPP}	10		_	1	mA	V _{CC} = 10 V , VIN = 4.5 V	
Supply current		30		_	5		V_{CC} = 30 V , VIN = 4.5 V	
Input capacitance	CIN	V _{CC}		2.5		pF	$V_{IN} = V_{CC}$ or GND	

Note: For conditions shown as Min or Max, use the appropriate values under recommended operating conditions.

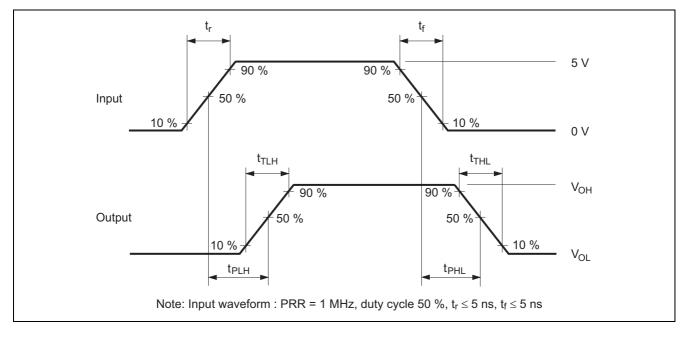
Switching Characteristics

							$(C_L = 50 \text{ pF},$	$t_r = t_f = 5 \text{ ns})$
ltem	Symbol	Vcc (V)	Ta = -40 to 85°C			Unit	FROM	то
item			Min	Тур	Max	Unit	(Input)	(Output)
	t _{PLH} t _{PHL}	10	15	—	70	ns	IN	OUT
		15	10	—	50			
Propagation delay time		20	10	—	40			
		25	10	—	35			
		30	9	—	35			
Output rise / fall time	t _{тLH} t _{THL}	10	8	—	30	ns	IN	OUT
		15	7	—	25			
		20	6	—	20			
		25	5	_	17			
		30	5	—	15			

Test Circuit

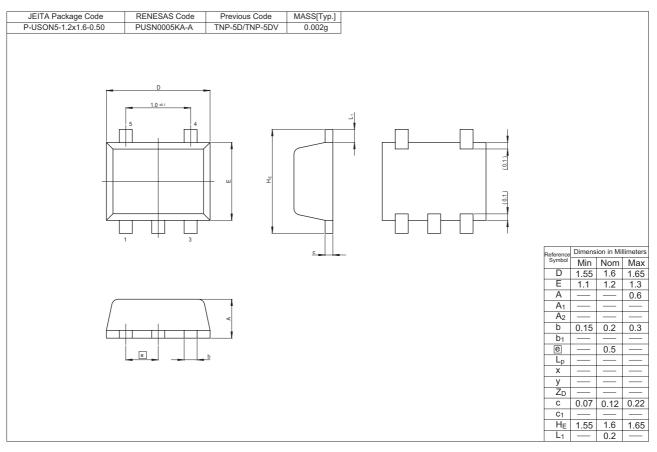


Waveform



RENESAS

Package Dimensions



RenesasTechnology Corp. sales Strategic Planning Div. Nippon Bldg., 2-6-2, Ohte-machi, Chiyoda-ku, Tokyo 100-0004, Japan

- Benesas lechnology Corp. Sales Strategic Planning Div. Nippon Bldg., 2-6-2, Ohte-machi, Chiyoda-ku, Tokyo 100-0004, Japan
 Pines
 This document is provided for reference purposes only so that Renesas customers may select the appropriate Renesas products for their use. Renesas neither makes warranties or representations with respect to the accuracy or completeness of the information in this document.
 But not infinited to, product data. diagrams, charts, programs, algorithms, and application scule as the development of weapons of mass and regulations, and proceedures required by such laws and regulation.
 All information in the purpose of any other military use. When exporting the products or the technology described herein, you should follow the applicable export control laws and regulations, and proceedures required by such laws and regulations.
 All information included in this document, such as product data, diagrams, charts, programs, algorithms, and application oracit useraphes, is current as of the date this document, but has product data, diagrams, charts, programs, algorithms, and application is activated in this document, but has product data, diagrams, charts, programs, algorithms, and application is additional and different information in the date this document, but Renesas assumes no liability whattosever for any damages incurred as a constrained by the explorable care in compling the information in this document, but Renesas assumes no liability othat socret or any damages incurred as a disclosed by Renesas states and the socret information in the date this document.
 When using or otherwise relevance the date this document, but Renesas assumes no liability whattosever for any damages incurred as a disclosed by Renesas states and the product so the technology described herein, our should be applications on order to the socret and the product so any feetopase products are not designed products or the televance product so the technology describ



RENESAS SALES OFFICES

Refer to "http://www.renesas.com/en/network" for the latest and detailed information.

Renesas Technology America, Inc.

450 Holger Way, San Jose, CA 95134-1368, U.S.A Tel: <1> (408) 382-7500, Fax: <1> (408) 382-7501

Renesas Technology Europe Limited Dukes Meadow, Millboard Road, Bourne End, Buckinghamshire, SL8 5FH, U.K. Tel: <44> (1628) 585-100, Fax: <44> (1628) 585-900

Renesas Technology (Shanghai) Co., Ltd. Unit 204, 205, AZIACenter, No.1233 Lujiazui Ring Rd, Pudong District, Shanghai, China 200120 Tel: <86> (21) 5877-1818, Fax: <86> (21) 6887-7858/7898

Renesas Technology Hong Kong Ltd. 7th Floor, North Tower, World Finance Centre, Harbour City, Canton Road, Tsimshatsui, Kowloon, Hong Kong Tel: <852> 2265-6688, Fax: <852> 2377-3473

Renesas Technology Taiwan Co., Ltd. 10th Floor, No.99, Fushing North Road, Taipei, Taiwan Tel: <886> (2) 2715-2888, Fax: <886> (2) 3518-3399

Renesas Technology Singapore Pte. Ltd.

1 Harbour Front Avenue, #06-10, Keppel Bay Tower, Singapore 098632 Tel: <65> 6213-0200, Fax: <65> 6278-8001

Renesas Technology Korea Co., Ltd. Kukje Center Bldg. 18th Fl., 191, 2-ka, Hangang-ro, Yongsan-ku, Seoul 140-702, Korea Tel: <82> (2) 796-3115, Fax: <82> (2) 796-2145

Renesas Technology Malaysia Sdn. Bhd Unit 906, Block B, Menara Amcorp, Amcorp Trade Centre, No.18, Jln Persiaran Barat, 46050 Petaling Jaya, Selangor Darul Ehsan, Malaysia Tel: <603> 7955-9390, Fax: <603> 7955-9510

http://www.renesas.com