

## Avionics Pulsed Power Transistor 550W, 1090 MHz, 10µs Pulse, 1% Duty

M/A-COM Products Released, 30 May 07

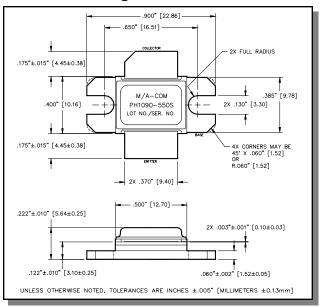
#### **Features**

- NPN silicon microwave power transistors
- Common base configuration
- Broadband Class C operation
- High efficiency inter-digitized geometry
- · Diffused emitter ballasting resistors
- Gold metallization system
- · Internal input and output impedance matching
- Hermetic metal/ceramic package
- RoHS Compliant

### Absolute Maximum Ratings at 25°C

Parameter	Symbol	Rating	Units
Collector-Emitter Voltage	$V_{CES}$	80	V
Emitter-Base Voltage	$V_{EBO}$	3.0	V
Collector Current (Peak)	I <sub>C</sub>	28	Α
Power Dissipation @ +25°C	P <sub>TOT</sub>	3.5	kW
Storage Temperature	T <sub>STG</sub>	-65 to +200	°C
Junction Temperature	$T_J$	200	°C

### **Outline Drawing**



# Electrical Specifications: $T_C = 25 \pm 5^{\circ}C$ (Room Ambient)

Parameter	Test Conditions	Frequency	Symbol	Min	Max	Units
Collector-Emitter Breakdown Voltage	I <sub>C</sub> = 250mA		BV <sub>CES</sub>	80	-	V
Collector-Emitter Leakage Current	V <sub>CE</sub> = 50V		I <sub>CES</sub>	-	25	mA
Thermal Resistance	Vcc = 50V, Pout = 550W	F = 1090 MHz	R <sub>TH(JC)</sub>	-	0.05	°C/W
Input Power	Vcc = 50V, Pout = 550W	F = 1090 MHz	P <sub>IN</sub>	=	100	W
Power Gain	Vcc = 50V, Pout = 550W	F = 1090 MHz	G <sub>P</sub>	7.4	=	dB
Collector Efficiency	Vcc = 50V, Pout = 550W	F = 1090 MHz	ης	50	-	%
Input Return Loss	Vcc = 50V, Pout = 550W	F = 1090 MHz	RL	-	-9	dB
Load Mismatch Tolerance	Vcc = 50V, Pout = 550W	F = 1090 MHz	VSWR-T	-	10:1	-
Load Mismatch Stability	Vcc = 50V, Pout = 550W	F = 1090 MHz	VSWR-S	-	1.5:1	-

ADVANCED: Data Sheets contain information regarding a product M/A-COM Technology Solutions is considering for development. Performance is based on target specifications, simulated results, and/or prototype measurements. Commitment to develop is not guaranteed.

PRELIMINARY: Data Sheets contain information regarding a product M/A-COM Technology Solutions has under development. Performance is based on engineering tests. Specifications are typical. Mechanical outline has been fixed. Engineering samples and/or test data may be available. Commitment to produce in volume is not guaranteed.

<sup>•</sup> North America Tel: 800.366.2266 / Fax: 978.366.2266

<sup>•</sup> Europe Tel: 44.1908.574.200 / Fax: 44.1908.574.300

Asia/Pacific Tel: 81.44.844.8296 / Fax: 81.44.844.8298
 Visit www.macomtech.com for additional data sheets and product information.

# PH1090-550S



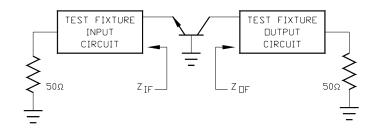
Avionics Pulsed Power Transistor 550W, 1090 MHz, 10µs Pulse, 1% Duty M/A-COM Products Released, 30 May 07

## **Typical RF Performance**

Freq.	Pin	Pout	Gain	Ic	Eff	RL	VSWR-S	VSWR-T
(MHz)	(W)	(W)	(dB)	(A)	(%)	(dB)	(1.5:1)	(10:1)
1090	86	550	8.06	19.6	56.1	-27.7	8	

## **RF Test Fixture Impedance**

F (MHz)	Z <sub>IF</sub> (Ω)	Z <sub>OF</sub> (Ω)		
1030	4.0 - j3.5	1.0 - j0.9		
1090	3.6 - j2.7	1.1 - j1.9		



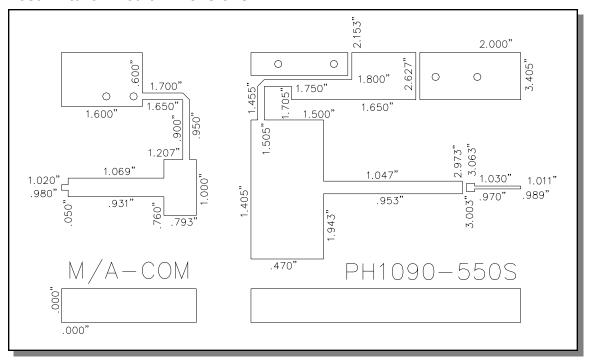
<sup>•</sup> Europe Tel: 44.1908.574.200 / Fax: 44.1908.574.300

Asia/Pacific Tel: 81.44.844.8296 / Fax: 81.44.844.8298
 Visit www.macomtech.com for additional data sheets and product information.

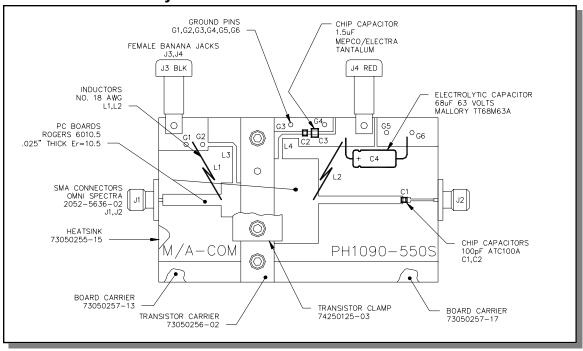


Avionics Pulsed Power Transistor 550W, 1090 MHz, 10µs Pulse, 1% Duty M/A-COM Products Released, 30 May 07

### **Test Fixture Circuit Dimensions**



# **Test Fixture Assembly**



ADVANCED: Data Sheets contain information regarding a product M/A-COM Technology Solutions is considering for development. Performance is based on target specifications, simulated results, and/or prototype measurements. Commitment to develop is not guaranteed.

PRELIMINARY: Data Sheets contain information regarding a product M/A-COM Technology Solutions has under development. Performance is based on engineering tests. Specifications are typical. Mechanical outline has been fixed. Engineering samples and/or test data may be available. Commitment to produce in volume is not guaranteed.

- North America Tel: 800.366.2266 / Fax: 978.366.2266
- Europe Tel: 44.1908.574.200 / Fax: 44.1908.574.300
- Asia/Pacific Tel: 81.44.844.8296 / Fax: 81.44.844.8298
   Visit www.macomtech.com for additional data sheets and product information.