

# CX3HSM CRYSTAL

18 kHz to 600 kHz

Low Profile Surface Mount Quartz Crystal for Series Oscillators

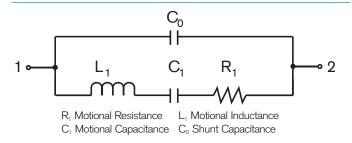
### **DESCRIPTION**

The CX3HSM quartz crystals are leadless devices designed for surface mounting on printed circuit boards or hybrid substrates. These miniature crystals are intended to be used in Series oscillators. They are hermetically sealed in a rugged, miniature ceramic package. They are manufactured using the STATEK-developed photolithographic process, and were designed utilizing the experience acquired by producing millions of crystals for industrial, commercial, military and medical applications. Maximum process temperature should not exceed 260°C.

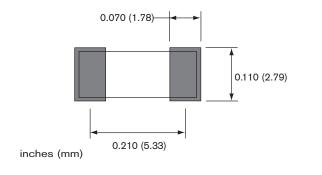
# **FEATURES**

- Miniature tuning fork design
- High shock resistance
- Designed for low power applications
- Compatible with hybrid or PC board packaging
- Low aging
- Full military testing available
- Designed and manufactured in the USA

## **EQUIVALENT CIRCUIT**

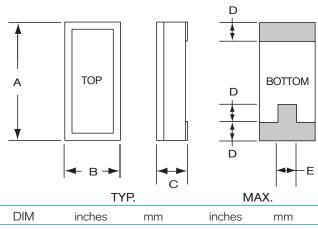


# SUGGESTED LAND PATTERN





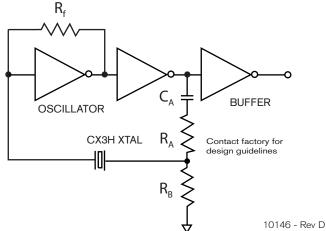
# PACKAGE DIMENSIONS



DIM	inches	mm	inches	mm	
Α	0.263	6.68	0.270	6.86	
В	0.097	2.46	0.104	2.64	
С	-	-	see	below	
D	0.052	1.32	0.058	1.47	
Е	0.030	0.76	0.035	0.89	

DIM "C""	GLASS LID		CERAMIC LID		
MAX	inches	mm	inches	mm	
SM1	0.053	1.35	0.067	1.70	
SM2	0.055	1.40	0.069	1.75	
SM3	0.058	1.47	0.072	1.83	
					_

# CONVENTIONAL SERIES OSCILLATOR CIRCUIT





#### **SPECIFICATIONS**

Specifications are typical at 25°C unless otherwise noted. Specifications are subject to change without notice.

Frequency Range <u>18 kHz to 600 kHz</u>
Functional Mode Tuning Fork (Flexure)
Standard Calibration Tolerance\* (see table below)

Motional Resistance (R<sub>1</sub>) See Figure 1

MAX: 18-25 kHz, 2x Typ.

25-600 kHz, 2.5x Typ.

Motional Capacitance ( $C_1$ ) Figure 2 Quality Factor (Q) Figure 3

MIN is 0.25x Typ.

Shunt Capacitance ( $C_0$ ) 1.8 pF MAX.

Drive Level  $18-24.9 \text{ kHz } 0.5 \text{ } \mu\text{W MAX}.$ 

 $25-600 \text{ kHz} 1.0 \mu\text{W MAX}.$ 

Turning Point  $(T_0)^{**}$  Figure 4

Temperature Coefficient (k) -0.035 ppm/°C<sup>2</sup> Aging, first year 5 ppm MAX

Shock, survival\*\*\* 1,500 g peak, 0.3 ms, 1/2 sine
Vibration, survival\*\*\* 10 g RMS, 20-2,000 Hz random
Operating Temp. Range -10°C to +70°C (Commercial)

 $-40^{\circ}$ C to  $+85^{\circ}$ C (Industrial)  $-55^{\circ}$ C to  $+125^{\circ}$ C (Military)

Storage Temp. Range -55°C to +125°C Max Process Temperature 260°C for 20 sec.

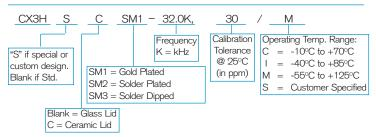
## CX3H Standard Calibration Tolerance at 25°C

Frequency Range (kHz)						
18-74.9	75-169.9	170-249.9	250-600			
± 30 ppm	± 50 ppm	± 100 ppm	±200 ppm			
(0.003%)	(0.005%)	(0.01%)	(0.02%)			
± 100 ppm	± 100 ppm	± 200 ppm	±500 ppm			
(0.01%)	(0.01%)	(0.02%)	(0.05%)			
± 1000 ppm	± 1000 ppm	± 2000 ppm	±5000 ppm			
(0.1%)	(0.1%)	(0.2%)	(0.5%)			

## **TERMINATIONS**

DesignationTerminationSM1Gold PlatedSM2Solder PlatedSM3Solder Dipped

## HOW TO ORDER CX3HSM CRYSTALS



#### FIGURE 1 CX3H TYPICAL MOTIONAL RESISTANCE (R<sub>1</sub>)

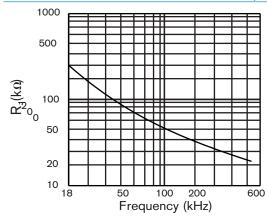


FIGURE 2 CX3H TYPICAL MOTIONAL CAPACITANCE (C<sub>1</sub>)

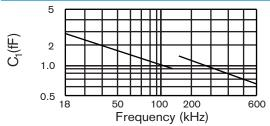


FIGURE 3
CX3H TYPICAL QUALITY FACTOR (Q.)

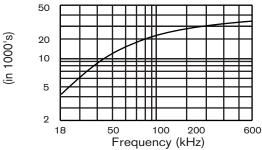
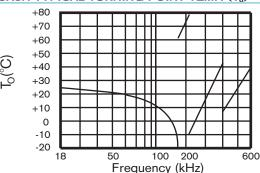


FIGURE 4
CX3H TYPICAL TURNING POINT TEMP. (T<sub>o</sub>)



Note: Frequency f at temperature T is related to frequency  $f_0$  at turning point temperature  $T_0$  by:  $\frac{f - f_0}{f} = k (T - T_0)^2$ 

## PACKAGING OPTIONS

CX3HSM - Tray Pack

- Tape and Reel (Reference tape and reel data sheet 10109)



10146 - Rev D

<sup>\*</sup> Other calibration values available, consult factory.

<sup>\*\*</sup> Other turning point available.

<sup>\*\*\*</sup> Higher shock and vibration available.