MA4SW424B-1



SP4T 24GHz PIN Diode Switch with Integrated Bias Network

Features

- ♦ Frequency of Operation: 24 +/- 2 GHz
- Fully Integrated Bias Network
- Low Power Consumption
 +12mA for Insertion Loss, 0V for Isolation
- The Device is Wire Bond Compensated at all RF Ports for RF Matching
- Rugged, Monolithic, Glass Encapsulated Construction
- RoHS Compliant

Description

The MA4SW424B-1 is a SP4T switch with an integrated bias network which utilizes M/A-COM Technology Solutions HMIC[™] (Heterolithic Microwave Integrated Circuit) process, US Patent 5.268,310. This process allows the incorporation of silicon pedestals that form series and/or shunt diodes or vias by imbedding them in a low loss, low dispersion glass. By using small spacing between elements, this combination of silicon and glass gives HMIC devices exceptional low loss and high isolation performance with exceptional repeatability through lower millimeter frequencies. Five, 4.5 X 5.5 mil, RF bond pads facilitate the use of low inductance ribbon bonds, while gold backside metallization allows for manual or automatic chip bonding using electrically conductive silver epoxy. Each RF bond pad has an adjacent tuning pad. The user can use bias and add the appropriate wire or ribbon (inductance) to optimize the RF match and performance for the particular frequency of interest.

Applications

The MA4SW424B-1 SP4T, switch is designed for 24 GHz automotive switching applications. Insertion loss is achieved with +12 mA @ +4 V and isolation is achieved with 0V D.C. bias. The RF bias network is integrated into the HMIC switch for ease of use and space considerations.



ADVANCED: Data Sheets contain information regarding a product M/A-COM Technology Solutions is considering for development. Performance is based on target specifications, simulated results, and/or prototype measurements. Commitment to develop is not guaranteed. PRELIMINARY: Data Sheets contain information regarding a product M/A-COM Technology Solutions has under development. Performance is based on engineering tests. Specifications are typical. Mechanical outline has been fixed. Engineering samples and/or test data may be available. Commitment to produce in volume is not guaranteed.

Gold bond pads are shown here in yellow.

Absolute Maximum Ratings¹

Parameter	Absolute Maximum		
Forward Current	+40mA		
Operating Temperature	-55°C to +125°C		
Storage Temperature	-55°C to +150°C		
Junction Temperature	+175°C		
RF Incident Power @ +20mA	30 dBm		

- 1. Exceeding any of these limits may cause permanent damage to the chip.
- North America Tel: 800.366.2266
 Europe Tel: +353.21.244.6400
 India Tel: +91.80.43537383
 Visit www.macomtech.com for additional data sheets and product information.

M/A-COM Technology Solutions Inc. and its affiliates reserve the right to make changes to the product(s) or information contained herein without notice.

Rev. V1



SP4T 24GHz PIN Diode Switch with Integrated Bias Network

Rev. V1

Parameter	Conditions	Units	Minimum	Typical	Maximum
Insertion Loss	24 GHz	dB	-	3.0	3.5
Isolation	24 GHz	dB	37	50	-
Input Return Loss	24 GHz	dB	-	9	-
Switching Speed ¹	24 GHz	nS	-	200	-

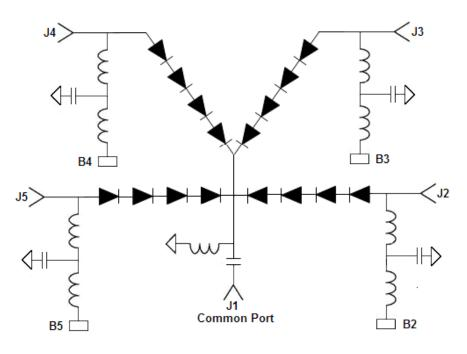
Electrical Specifications for Switch Ports @ T_{AMB}+25°C

Note 1: Switching speed is measured from 10% to 90% of detected RF signal driven by TTL compatible drivers using an RC spiking network where R = $50 - 200\Omega$, and C = 390 - 560 pF.

Operation of the MA4SW424B-1

Operation of the MA4SW424B-1 series PIN diode switch is achieved by the application of a D.C. current (12mA) to the bias port of the selected insertion loss port and 0V bias for the isolated ports. The control currents should be supplied by constant current sources.

D.C Bias Conditions				RF Output	Conditions		
B2	B3	B4	B5	J1-J2	J1-J3	J1-J4	J1-J5
+12mA	0 Volts	0 Volts	0 Volts	Low Loss	Isolation	Isolation	Isolation
0 Volts	+12mA	0 Volts	0 Volts	Isolation	Low Loss	Isolation	Isolation
0 Volts	0 Volts	+12mA	0 Volts	Isolation	Isolation	Low Loss	Isolation
0 Volts	0 Volts	0 Volts	+12mA	Isolation	Isolation	Isolation	Low Loss



2

ADVANCED: Data Sheets contain information regarding a product M/A-COM Technology Solutions is considering for development. Performance is based on target specifications, simulated results, and/or prototype measurements. Commitment to develop is not guaranteed. **PRELIMINARY:** Data Sheets contain information regarding a product M/A-COM Technology Solutions has under development. Performance is based on engineering tests. Specifications are typical. Mechanical outline has been fixed. Engineering samples and/or test data may be available. Commitment to produce in volume is not guaranteed.

North America Tel: 800.366.2266
 Europe Tel: +353.21.244.6400
 India Tel: +91.80.43537383
 Visit www.macomtech.com for additional data sheets and product information.

 $\it MA-COM$ Technology Solutions Inc. and its affiliates reserve the right to make changes to the product(s) or information contained herein without notice.

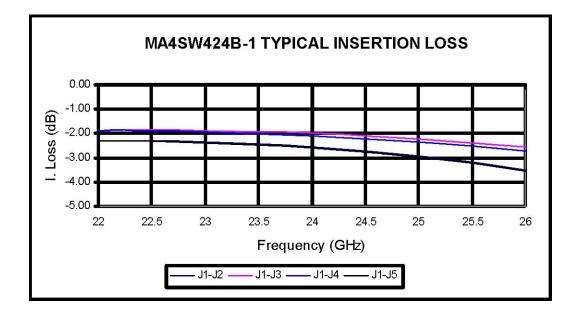
MA4SW424B-1

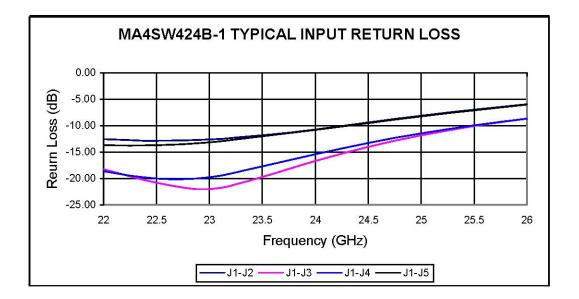


SP4T 24GHz PIN Diode Switch with Integrated Bias Network

Rev. V1

Typical Performance @ T_{AMB} +25°C





ADVANCED: Data Sheets contain information regarding a product M/A-COM Technology Solutions
is considering for development. Performance is based on target specifications, simulated results,
and/or prototype measurements. Commitment to develop is not guaranteed.
PRELIMINARY: Data Sheets contain information regarding a product M/A-COM Technology
Solutions has under development. Performance is based on engineering tests. Specifications are
typical. Mechanical outline has been fixed. Engineering samples and/or test data may be available.
Commitment to produce in volume is not guaranteed.

- North America Tel: 800.366.2266
 Europe Tel: +353.21.244.6400
 India Tel: +91.80.43537383
 China Tel: +86.21.2407.1588
- Visit www.macomtech.com for additional data sheets and product information.

M/A-COM Technology Solutions Inc. and its affiliates reserve the right to make changes to the product(s) or information contained herein without notice.

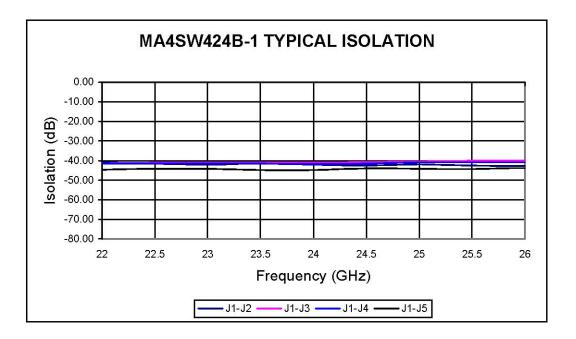
MA4SW424B-1

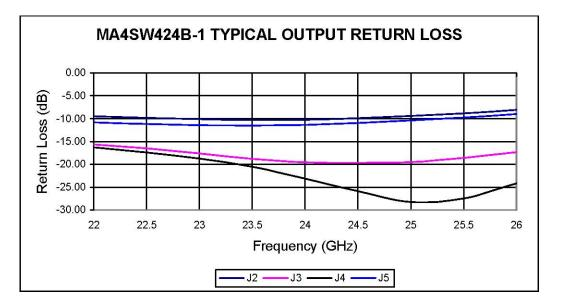


Rev. V1

SP4T 24GHz PIN Diode Switch with Integrated Bias Network

Typical Performance @ T_{AMB} +25°C





ADVANCED: Data Sheets contain information regarding a product M/A-COM Technology Solutions is considering for development. Performance is based on target specifications, simulated results, and/or prototype measurements. Commitment to develop is not guaranteed. **PRELIMINARY:** Data Sheets contain information regarding a product M/A-COM Technology Solutions has under development. Performance is based on engineering tests. Specifications are typical. Mechanical outline has been fixed. Engineering samples and/or test data may be available. Commitment to produce in volume is not guaranteed.
 North America
 Tel:
 800.366.2266
 Europe
 Tel:
 +353.21.244.6400

 India
 Tel:
 +91.80.43537383
 China
 Tel:
 +86.21.2407.1588

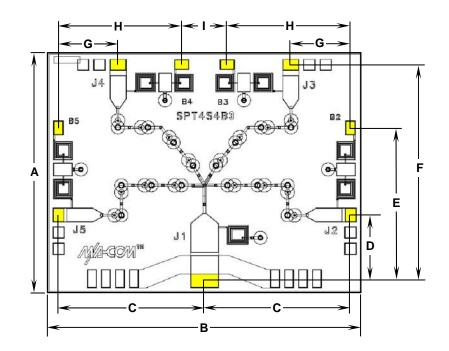
Visit www.macomtech.com for additional data sheets and product information.

 $\it MA-COM$ Technology Solutions Inc. and its affiliates reserve the right to make changes to the product(s) or information contained herein without notice.



SP4T 24GHz PIN Diode Switch with Integrated Bias Network

Rev. V1



Chip Dimensions

Dimonsion N		ils	Millimeters	
Dimension	Min	Max	Min	Max
А	100	104	2.54	2.64
В	131	135	3.33	3.43
С	61	62	1.55	1.57
D	27	28	0.70	0.72
E	64	65	1.63	1.65
F	91	92	2.31	2.33
G	25	26	0.63	0.65
Н	52	52	1.31	1.33
	19	20	0.48	0.50

Notes:

- 1. All RF (J) bond pads are 4.5 X 5.5 mils (0.177 X .217 mm).
- 2. All DC (B) bond pads are 4.0 X 5.5 mils (0.157 X .217 mm).
- 3. Chip thickness 5 mils (.127 mm)

ADVANCED: Data Sheets contain information regarding a product M/A-COM Technology Solutions is considering for development. Performance is based on target specifications, simulated results, and/or prototype measurements. Commitment to develop is not guaranteed. PRELIMINARY: Data Sheets contain information regarding a product M/A-COM Technology Solutions has under development. Performance is based on engineering tests. Specifications are typical. Mechanical outline has been fixed. Engineering samples and/or test data may be available. Commitment to produce in volume is not guaranteed.

M/A-COM Technology Solutions Inc. and its affiliates reserve the right to make changes to the product(s) or information contained herein without notice.

North America Tel: 800.366.2266
 Europe Tel: +353.21.244.6400
 India Tel: +91.80.43537383
 Visit www.macomtech.com for additional data sheets and product information.



SP4T 24GHz PIN Diode Switch with Integrated Bias Network

Rev. V1

Assembly Considerations

Cleanliness

These chips should be handled in a clean environment free of organic contamination.

Electro-Static Sensitivity

The MA4SW424B-1 PIN diode switch is ESD, Class 1A sensitive (HBM). The proper ESD handling procedures must be followed.

Wire Bonding

Thermo-compression wedge bonding using 0.003" x 0.00025" ribbon or 0.001" diameter gold wire is recommended. A heat stage temperature of 150° C and a force of 18 to 22 grams should be used. If ultrasonic energy is necessary, it should be adjusted to the minimum level required to achieve a good bond. RF bond wires should be kept as short as possible.

Chip Mounting

The HMIC switches have Ti-Pt-Au back metal. They can be die mounted with conductive silver epoxy. Mounting surface must be clean and flat. A minimum amount of epoxy, 1-2 mils thick, should be used to attach chip. A thin epoxy fillet should be visible around the outer perimeter of the chip after placement. Cure epoxy per product instructions. Typically 150°C for 1 hour.

Ordering Information

Part Number	Packaging
MA4SW424B-1	Die in Waffle Pack

ADVANCED: Data Sheets contain information regarding a product M/A-COM Technology Solutions is considering for development. Performance is based on target specifications, simulated results, and/or prototype measurements. Commitment to develop is not guaranteed. **PRELIMINARY:** Data Sheets contain information regarding a product M/A-COM Technology Solutions has under development. Performance is based on engineering tests. Specifications are typical. Mechanical outline has been fixed. Engineering samples and/or test data may be available. Commitment to produce in volume is not guaranteed. North America Tel: 800.366.2266
 Europe Tel: +353.21.244.6400
 India Tel: +91.80.43537383
 China Tel: +86.21.2407.1588
 Motive sector of an edition of the defense of the

Visit www.macomtech.com for additional data sheets and product information.

M/A-COM Technology Solutions Inc. and its affiliates reserve the right to make changes to the product(s) or information contained herein without notice.