# SIP20C Series

# DC-DC CONVERTERS 9-20 W Non-isolated DC-DC Regulators

- Updated version of SIP20
- · Best-of-class wide output trim range
- Industry standard footprint
- High power density (60 W/in<sup>3</sup>)
- High Efficiency 90%
- Fixed frequency (500 kHz)
- Remote ON/OFF
- Undervoltage lockout (UVLO)
- Remote sense option
- Available RoHS compliant

The SIP20C series are non-isolated dc-dc converters packaged in a single-in-line footprint (2.5 x 0.55 x 0.23 inches) giving designers a cost effective solution for conversion of 5 Vdc to 3.3 Vdc and lower voltages. The SIP20C offers a best-of-class wide output trim range which allows maximum design flexibility and a pathway for future upgrades. Local voltage conversion by the SIP20C from existing 5 V system voltages eliminates the need for redesign of existing power architectures when voltage requirements change. The SIP20C is designed for applications that include distributed power, workstations, computers and file servers. Implementing state of the art surface mount technology and automated manufacturing techniques, the SIP20C offers compact size and efficiencies of 90%. The SIP20C is an updated version of the original SIP20 and is fully compatible with the original model.

## All specifications are typical at nominal input, full load at 25 °C unless otherwise stated

# **OUTPUT SPECIFICATIONS**

Voltage adjustability	S3V3J S2V5J S1V5J	60% to 115% 60% to 110% 87% to 130%
Set point accuracy	(See Note 1)	±2.7%
Line regulation	Vin = 4.5-5.5 V	±0.3%
Load regulation	lo = 0-6 A	±0.3%
Minimum load		0 A
Overshoot/undershoot		None
Ripple and noise (See Note 8)	0 to 20 MHz BW	100 mV pk-pk, 30 mV rms max.
Temperature coefficient		±0.01%/°C
Transient response (See Note 2)		±2.0% max. deviation 300 μs recovery to within ±1.0%
Remote sense	(See Note 6)	0.5 Vdc compensation

#### INPUT SPECIFICATIONS

Input voltage range		4.5 to 5.5 VDC
Input current	No load	150 mA
Input current	@ lo max. and Vin = 0-5.5 V	5.3 A max.
Input reflected ripple	(See Note 3)	200 mA
Remote ON/OFF		(See Note 5)
Start-up time		1.0 ms
External capacitor	(See Note 4)	100 µF





# 2 YEAR WARRANTY

# SPECIFICATIONS

EMC CHARACTERISTI	CS <sup>(4)</sup>			
Radiated emissions Electrostatic discharge	EN55022/1 EN61000-4			Level A
GENERAL SPECIFICAT	IONS			
Efficiency				See table
Isolation voltage			Nc	n-isolated
Switching frequency	Fixed		50	0 kHz typ.
Approvals and standards (See Note 7)				50, IEC950 .2 No. 950
Material flammability				UL94V-0
Dimensions	(LxWxH)			x 5.84 mm .23 inches
Pin length	0.135 ±	⊧0.02 in	ches (3.43	±0.5 mm)
Weight			5	g (0.18 oz)
MTBF	MIL-HDBK-	217F	>1,000,	000 hours
ENVIRONMENTAL SPE	CIFICATIONS	S		

Thermal performance	Operating ambient, convection cooled Operating ambient, 300 LFM forced air Non-operating	See curve -25 °C to +85 °C See Curve -55 °C to +100 °C
Altitude	Operating Non-operating	10,000 feet max. 40,000 feet max.
Vibration	5-500 Hz	2.4G rms (approx.)

# International Safety Standard Approvals

VDE0805/EN60950/IEC950 File No. 126328

- UL1950 File No. E174104
- CSA 22.2 No. 950 and CB Report and Certificate to DE1-31667

# SIP20C Series



2

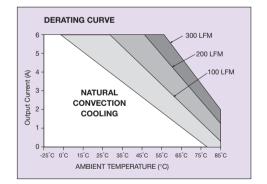
DC-DC CONVERTERS 9-20 W Non-isolated DC-DC Regulators

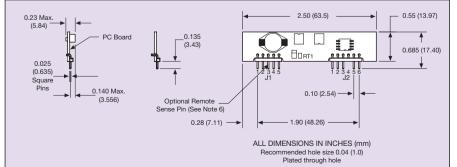
### For the most current data and application support visit www.artesyn.com/powergroup/products.htm

OUTPUT POWER	INPUT VOLTAGE	OUTPUT VOLTAGE	OUTPUT CURRENT	OUTPUT CURRENT	EFFICIENCY		LATION	MODEL NUMBER <sup>(6, 10, 11)</sup>
(MAX.)	VOLIAGE	VOLIAGE	(MIN.)	(MAX.)	(TYP.)	LINE	LOAD	NUMBER (8, 18, 11)
20 W	4.5-5.5 Vdc	3.3 V	0 A	6 A	90%	±0.3%	±0.3%	SIP20C-05S3V3J
15 W	4.5-5.5 Vdc	2.5 V	0 A	6 A	82%	±0.3%	±0.3%	SIP20C-05S2V5J
9 W	4.5-5.5 Vdc	1.5 V	0 A	6 A	75%	±0.3%	±0.3%	SIP20C-05S1V5J

#### Notes

- 1 Vin = 5.0 V, lo = full load,  $T_A$  = 25 °C. Total error band ±4.5% over all operating conditions and temperatures until end of life.
- 2 di/dt = 1 A/1  $\mu s,$  Vin = 5 Vdc, Tc = 25 °C, load change = 0.5 lo max. to lo max. and lo max. to 0.5 lo max.
- 3 With simulated source impedance of 500 nH. 5 Hz to 20 MHz.
- 4 Use a 100  $\mu$ F with ESR = 0.045  $\Omega$  max. at 100 kHz @ 25 °C.
- 5 Referenced to ground for shutdown. If pin 6 is high unit will shut down. If pin 6 is open unit will operate as normal.
- 6 Single line sense; 0.5 Vdc compensation. Designate with the suffix 'R' e.g. SIP20C-05S3V3RJ.
- 7 This product is only for inclusion by professional installers within other equipment and must not be operated as a stand alone product.
- 8 0 MHz to 20 MHz BW, 0.1 μF ceramic, 1 μF tantalum on output.
- 9 A short from +Vout to ground of less than 100 mΩ may cause the unit to enter a non-destructive latch-up mode. If latch-up does occur the power supply to the unit may need to be cycled.
- 10 The 'J' suffix indicates that these parts are Pb-free (RoHS 6/6) compliant. TSE RoHS 5/6 (non Pb-free) compliant versions may be available on special request, please contact your local sales representative for details.
- 11 NOTICE: Some models do not support all options. Please contact your local Artesyn representative or use the on-line model number search tool at http://www.artesyn.com/powergroup/products.htm to find a suitable alternative.



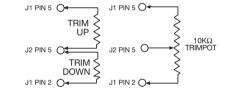


## PROTECTION

Short-circuit	Continuous (See Note 9)
Input surge	6 Vdc continuous max.
Undervoltage	UVLO Vin <3.8 V
Thermal	Automatic recovery, unit will shut down if RT1 exceeds 85 °C (See diagram below)

## **EXTERNAL OUTPUT TRIMMING**

Output can be externally trimmed by using either method shown below.



J1 PIN CONNECTIONS			
PIN NUMBER	FUNCTION		
1	+Vout		
2	+Vout		
3	Opt. Remote Sense (+)		
4	+Vout		
5	Ground		
J2 PIN CONNECTIONS			
PIN NUMBER	FUNCTION		
	I UNCTION		
1	Ground		
1 2			
· .	Ground		
2	Ground +Vin		
2	Ground +Vin +Vin		

Datasheet © Artesyn Technologies® 2005

The information and specifications contained in this datasheet are believed to be correct at time of publication. However, Artesyn Technologies accepts no responsibility for consequences arising from printing errors or inaccuracies. Specifications are subject to change without notice. No rights under any patent accompany the sale of any such product(s) or information contained herein.