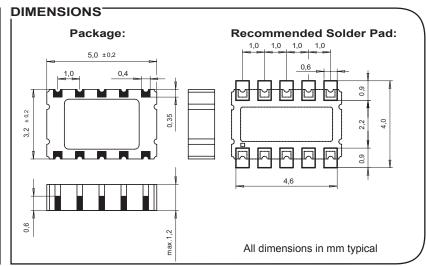


RV-3049-C2

Real Time Clock Module with 4-wire Bus

100% leadfree, RoHS - compliant



Extremely Accurate RTC Module with embedded Xtal.

4-wire Serial-Interface (SPI-Bus) Temperature Compensation

Option A: Calibrated Accuracy ± 6ppm / -40°C to +85°C Accuracy ± 8ppm / -40°C to +125°C

Option B: Default Accuracy ± 25ppm / -40°C to +85°C Accuracy ± 30ppm / -40°C to +125°C

Option C: not compensated

Miniature Ceramic package Very low power consumption 850nA Operating Temp. -40°C to +125°C Time keeping mode down to 1.3 V Backup Battery switchover

DESCRIPTION:

The RV-3049-C2 is a Real-Time-Clock Module with embedded Crystal. This RTC has a 4-wire Serial-Interface (SPI-Bus) and offers temperature compensated time. The STC-Smart Temperature Compensation is calibrated in the factory and leads to a very high time-accuracy of \pm 6ppm from -40°C to +85°C and \pm 8ppm from -40°C to +125°C.

Beside standard RTC functions, it includes a Backup-Battery Input with internal switchover function, a programmable Trickle-charge circuitry, an integrated Temperature Sensor with digital-output and offers 8 Bytes RAM and 2 Bytes EEPROM for customer's application.

The calendar function tracks year and leap -year flags. The clock tracks second, minute and hour in 24-hour format. Programmable alarm setting and universal timer functions increase flexibility.

For pick-and-place equipment, the parts are available in 12 mm tape:

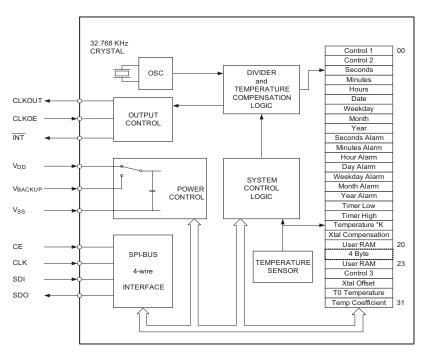
7" (178 mm) reel with 1'000 parts

10" (254 mm) reel with 2'500 parts

13" (330 mm) reel with 5'000 parts

BLOCKDIAGRAM:





ELECTRICAL CHARACTERISTICS AT 25°C:

	Symbol	Condition	Min.	Тур.	Max	Unit
Supply voltage	V_{DD}	Time keeping	1.3		5.5	V
Supply voltage	V_{DD}	Temp. comp.	1.8		5.5	V
Current consumption	I _{DDO}	$V_{DD} = 3V$		850	1000	nA
CLKOUT frequency		Progr.	32.768/1024/32/1		Hz	
Frequency Tolerance	ΔF/F	@ 25°C		±10	±20	ppm
Aging first year max.	ΔF/F	@ 25°C			± 3	ppm
Time accuracy Opt. A	ΔF/F	-40 to +85°C			± 6	ppm
Time accuracy Opt. B	ΔF/F	-40 to +85°C			± 25	ppm
Freq.vs.Temp. Opt. C	Δ F/F _{OPR}	$20 \le T_0 \le 30$	-0.035 ppm/ _{°C²} (T - T ₀)² ±10%		ppm	

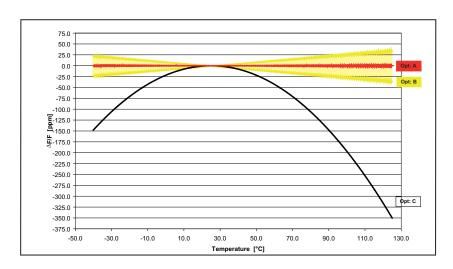
ENVIRONMENTAL CHARACTERISTICS:

		Conditions	Max. Dev.
Storage temp. range		–55 to +125°C	
Industrial operating temp. range		–40 to +85°C	
Extended operating temp. range		–55 to +125°C	
Shock resistance	ΔF/F	5000 g, 0.3 ms, ½ sine	± 5 ppm
Vibration resistance	ΔF/F	20 g / 10–2000 Hz	± 5 ppm

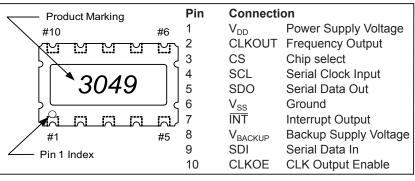
PACKAGE, TERMINATIONS AND PROCESSING:

Package-Type	Termination	Processing		
SON 10-pin	For SMD mounting Au flashed pads	Reflow soldering 260°C/20 s max.		

FREQUENCY TEMPERATURE CHARACTERISTICS:



PIN CONNECTIONS TOP VIEW:



All specifications subject to change without notice.

MICRO CRYSTAL SWITZERLAND

Micro Crystal Div. of ETA SA Mühlestrasse 14 CH-2540 Grenchen Switzerland

Tel. +41 32 655 82 82 Fax +41 32 655 82 83 sales@microcrystal.ch www.microcrystal.com