

HD74LS155

Dual 2-line-to-4-line Decoders / Demultiplexers

REJ03D0440-0200 Rev.2.00 Feb.18.2005

This circuit features dual 1-line-to-4-line demultiprexer with individual strobes and common binary-address input. When both sections are enabled by the strobes, the common binary-address inputs sequentially select and route associated input data to the appropriate output of each section. The individual strobes permit activating or inhibiting each of the 4-bit sections as desired. Data applied to input 1C is inverted through its outputs. The inverter following the 1C data input permits use as a 3-to-8-line decoder or 1-to-8-line demultiplexer without external gating.

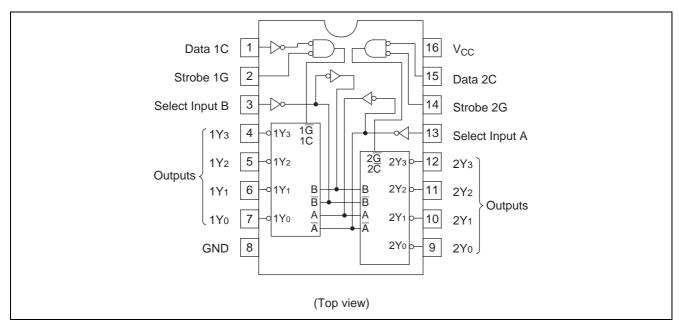
Features

Ordering Information

Part Name	Package Type	Package Code (Previous Code)	Package Abbreviation	Taping Abbreviation (Quantity)
HD74LS155P	DILP-16 pin	PRDP0016AE-B (DP-16FV)	Р	_

Note: Please consult the sales office for the above package availability.

Pin Arrangement



Function Table

• 2-line-to-4-line Decoder / 1-line-to-4-line Demultiplexer

	Inputs				Outputs				
s	elect	Strobe	Data	1Y ₀	1Y ₁	1V	47/		
В	Α	1G	1C	110	111	1Y ₂	1Y ₃		
Х	Х	Н	Х	Н	Н	Н	Н		
L	L	L	Н	L	Н	Н	Н		
L	Н	L	Н	Н	L	Н	Н		
Н	L	L	Н	Н	Н	L	Н		
Н	Н	L	Н	Н	Н	Н	L		
Х	Х	Х	L	Н	Н	Н	Н		

	Inputs				Outputs				
Se	elect	ct Strobe		2V	2Y ₁	2Y ₂	01/		
В	Α	2G	2C	2Y ₀	211	212	2Y ₃		
Х	Х	Н	Х	Н	Н	Н	Н		
L	L	L	L	L	Н	Н	Н		
L	Н	L	L	Н	L	Н	Н		
Н	L	L	L	Н	Н	L	Н		
Н	Н	L	L	Н	Н	Н	L		
Х	Х	Х	Н	Н	Н	Н	Н		

• 3-line-to-8-line Decoder / 1-line-to-8-line Demultiplexer

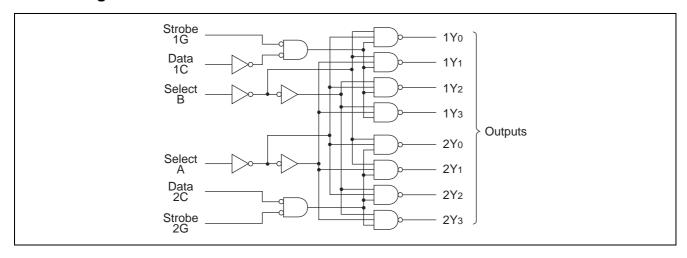
Inputs				Outputs							
	Select		Strobe Data	0	1	2	3	4	5	6	7
С	В	Α	G	2Y ₀	2Y ₁	2Y ₂	2Y ₃	1Y ₀	1Y ₁	1Y ₂	1Y ₃
X	Х	Χ	Н	Н	Н	Н	Н	Η	Н	Н	Н
L	L	L	L	L	Η	Н	Н	Ι	Η	Н	Н
L	L	Н	L	Н	L	Н	Н	Н	Н	Н	Н
L	Н	L	L	Н	Н	L	Н	Н	Н	Н	Н
L	Н	Н	L	Н	Н	Н	L	Н	Н	Н	Н
Н	L	L	L	Н	Н	Н	Н	L	Н	Н	Н
Н	L	Н	L	Н	Н	Н	Н	Н	L	Н	Н
Н	Н	Ĺ	Ĺ	Н	Н	Н	Н	Н	Η	Ĺ	Н
Н	Н	Н	L	Н	Н	Н	Н	Н	Н	Н	L

Notes: 1. C; input 1C and 2C connected together

2. $\,$ G ; inputs 1G and 2G connected together

3. H; high level, L; low level, X; irrelevant

Block Diagram



Absolute Maximum Ratings

Item	Symbol	Ratings	Unit	
Supply voltage	V _{CC}	7	V	
Input voltage	V _{IN}	7	V	
Power dissipation	P _T	400	mW	
Storage temperature	Tstg	-65 to +150	°C	

Note: Voltage value, unless otherwise noted, are with respect to network ground terminal.

Recommended Operating Conditions

Item	Symbol	Min	Тур	Max	Unit
Supply voltage	V_{CC}	4.75	5.00	5.25	V
Output current	I _{OH}			-400	μΑ
Output current	I _{OL}	_	_	8	mA
Operating temperature	Topr	-20	25	75	°C

Electrical Characteristics

 $(Ta = -20 \text{ to } +75 \text{ }^{\circ}\text{C})$

Item	Symbol	min.	typ.*	max.	Unit	Condition
Innut voltage	V _{IH}	2.0	_	_	V	
Input voltage	V _{IL}	_	_	0.8	V	
	V	2.7			V	$V_{CC} = 4.75 \text{ V}, V_{IH} = 2 \text{ V}, V_{IL} = 0.8 \text{ V},$
Output valtage	V_{OH}	2.1	_		٧	$I_{OH} = -400 \mu A$
Output voltage	V _{OL}	_	_	0.4	V	$I_{OL} = 4 \text{ mA}$ $V_{CC} = 4.75 \text{ V}, V_{IH} = 2 \text{ V},$
		_	_	0.5	V	$I_{OL} = 8 \text{ mA}$ $V_{IL} = 0.8 \text{ V}$
	I _{IH}	_	_	20	μΑ	$V_{CC} = 5.25 \text{ V}, V_{I} = 2.7 \text{ V}$
Input current	I _{IL}	_	_	-0.4	mA	$V_{CC} = 5.25 \text{ V}, V_{I} = 0.4 \text{ V}$
	I _I	_	_	0.1	mA	V _{CC} = 5.25 V, V _I = 7 V
Short-circuit output	laa	-5		-42	mA	V _{CC} = 5.25 V
current	I _{OS}	-5		742	IIIA	VCC = 3.23 V
Supply current**	I _{CC}	_	6.1	10	mA	V _{CC} = 5.25 V
Input clamp voltage	V _{IK}	_	_	-1.5	V	$V_{CC} = 4.75 \text{ V}, I_{IN} = -18 \text{ mA}$

Notes: $^*V_{CC} = 5 V$, $Ta = 25^{\circ}C$

^{**} I_{CC} is measured with outputs open, A, B, and 1C inputs at 4.5 V, and 2C, 1G, and 2G inputs grounded.

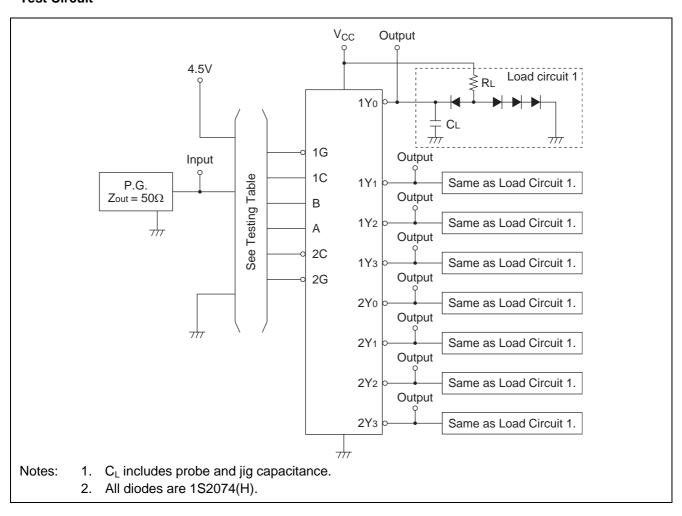
Switching Characteristics

(V_{CC})	- 5 1	/ T's	-2^{5}	(' No
(v ((()	-)	ν, ιι	ι — Δ.	\mathcal{L}_{I}

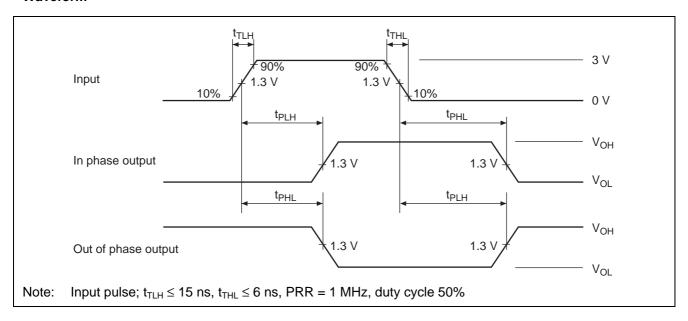
Item	Symbol	Inputs	Output	Levels of logic	min.	typ.	max.	Unit	Condition
Propagation delay time	t _{PLH}	A, B, 2C 1G or 2G	Y	2		10	15	ns	$C_L = 15 \text{ pF},$ $R_L = 2 \text{ k}\Omega$
	t _{PHL}				1	19	30	ns	
	t _{PLH}	A or B	Υ	3	1	17	26	ns	
	t _{PHL}				1	19	30	ns	
	t _{PLH}	1C	Y	3	1	18	27	ns	
	t _{PHL}				_	18	27	ns	

Testing Method

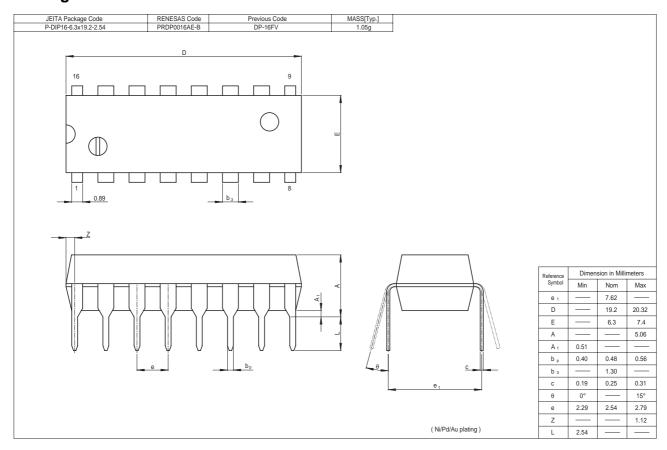
Test Circuit



Waveform



Package Dimensions



Renesas Technology Corp. Sales Strategic Planning Div. Nippon Bldg., 2-6-2, Ohte-machi, Chiyoda-ku, Tokyo 100-0004, Japan

Keep safety first in your circuit designs!

1. Renesas Technology Corp. puts the maximum effort into making semiconductor products better and more reliable, but there is always the possibility that trouble may occur with them. Trouble with semiconductors may lead to personal injury, fire or property damage.

Remember to give due consideration to safety when making your circuit designs, with appropriate measures such as (i) placement of substitutive, auxiliary circuits, (ii) use of nonflammable material or (iii) prevention against any malfunction or mishap.

- Notes regarding these materials

 1. These materials are intended as a reference to assist our customers in the selection of the Renesas Technology Corp. product best suited to the customer's application; they do not convey any license under any intellectual property rights, or any other rights, belonging to Renesas Technology Corp. a third party.

 2. Renesas Technology Corp. assumes no responsibility for any damage, or infringement of any third-party's rights, originating in the use of any product data, diagrams, charts, programs, algorithms, or circuit application examples contained in these materials, and are subject to change by Renesas Technology Corp. without notice due to product improvements or other reasons. It is therefore recommended that customers contact Renesas Technology Corp. or an authorized Renesas Technology Corp. product distributor for the latest product information before purchasing a product listed herein.

 The information described here may contain technical inaccuracies or typographical errors.

 Renesas Technology Corp. assumes no responsibility for any damage, liability, or other loss rising from these inaccuracies or errors.

 Please also pay attention to information published by Renesas Technology Corp. by various means, including the Renesas Technology Corp. Semiconductor home page (http://www.renesas.com).

 4. When using any or all of the information contained in these materials, including product data, diagrams, charts, programs, and algorithms, please be sure to evaluate all information as a total system before making a final decision on the applicability of the information and products. Renesas Technology Corp. assumes no responsibility for any damage, liability or other loss resulting from the information contained herein.

 5. Renesas Technology Corp. semiconductors are not designed or manufactured for use in a device or system that is used under circumstances in which human life is potentially at stake. Please contact Renesas Technology Corp. or an authorized Renesas Technology

- use.

 6. The prior written approval of Renesas Technology Corp. is necessary to reprint or reproduce in whole or in part these materials.

 7. If these products or technologies are subject to the Japanese export control restrictions, they must be exported under a license from the Japanese government and cannot be imported into a country other than the approved destination.

 Any diversion or reexport contrary to the export control laws and regulations of Japan and/or the country of destination is prohibited.

 8. Please contact Renesas Technology Corp. for further details on these materials or the products contained therein.



RENESAS SALES OFFICES

http://www.renesas.com

Refer to "http://www.renesas.com/en/network" for the latest and detailed information.

Renesas Technology America, Inc. 450 Holger Way, San Jose, CA 95134-1368, U.S.A Tel: <1> (408) 382-7500, Fax: <1> (408) 382-7501

Renesas Technology Europe Limited
Dukes Meadow, Millboard Road, Bourne End, Buckinghamshire, SL8 5FH, U.K. Tel: <44> (1628) 585-100, Fax: <44> (1628) 585-900

Renesas Technology Hong Kong Ltd.
7th Floor, North Tower, World Finance Centre, Harbour City, 1 Canton Road, Tsimshatsui, Kowloon, Hong Kong Tel: <852> 2265-6688, Fax: <852> 2730-6071

Renesas Technology Taiwan Co., Ltd. 10th Floor, No.99, Fushing North Road, Taipei, Taiwan Tel: <886> (2) 2715-2888, Fax: <886> (2) 2713-2999

Renesas Technology (Shanghai) Co., Ltd. Unit2607 Ruijing Building, No.205 Maoming Road (S), Shanghai 200020, China Tel: <86> (21) 6472-1001, Fax: <86> (21) 6415-2952

Renesas Technology Singapore Pte. Ltd.
1 Harbour Front Avenue, #06-10, Keppel Bay Tower, Singapore 098632 Tel: <65> 6213-0200, Fax: <65> 6278-8001